

Installation Requirements

Reference Guide

Copyright

Information in this document is subject to change without notice. The software described in this document is furnished only under a separate license agreement and may be used or copied only according to the terms of such agreement. It is against the law to copy the software except as specifically allowed in the license agreement. This document or accompanying materials contains certain information which is confidential information of Hyland Software, Inc. and its affiliates, and which is subject to the confidentiality provisions agreed to by you.

All data, names, and formats used in this document's examples are fictitious unless noted otherwise. Complying with all applicable copyright laws is the responsibility of the user. Without limiting the rights under copyright law, no part of this document may be reproduced, stored in or introduced into a retrieval system, or transmitted in any form or by any means (electronic, mechanical, photocopying, recording, or otherwise), or for any purpose, without the express written permission of Hyland Software, Inc. or one of its affiliates.

Hyland[®] and Hyland Software[®], as well as Hyland product names, are registered and/or unregistered trademarks of Hyland Software, Inc. and its affiliates in the United States and other countries. All other trademarks, service marks, trade names and products of other companies are the property of their respective owners.

© 2020 Hyland Software, Inc. and its affiliates. All rights reserved.

Document Name	Installation Requirements
Department/Group	Documentation
Revision Number	Foundation EP3

GENERAL REQUIREMENTS CONSIDERATIONS

Overview	
General Requirements	1
Authentication	1
Module-Specific Requirements	1
Database Requirements	6
Minimum OnBase Database Schema Version	6
ADO.NET Connection Strings	6
Databases Supported	6
Microsoft SQL Server	7
Oracle	7
SAP SQL Anywhere	7
Database/File Servers	8
Database Client / Server Version Compatibility	8
Operating System Requirements	9
General Requirements	9
Supported Desktop Operating Systems	9
Microsoft .NET Framework Requirements	9
Microsoft Visual C++ Requirements	10
General C++ Requirements	10
Server C++ Requirements	
Hyland Software - Microsoft Windows Updates	
Windows 10 Updates	11
Web Browser Requirements	
Web Client Browser Requirements	12
ActiveX Web Client	12
HTML Web Client (Macintosh OS)	12
HTML Web Client (Windows OS)	12
Unity Client Browser Requirements	
Server Browser Requirements	13
OnBase Client Hardware Requirements	
Client Retrieval Workstation Hardware Requirements	13
OCR Processing Workstation Hardware Requirements	14
Processing Workstation Minimum Hardware Requirements	14
CD/DVD/Blu-ray Authoring Workstation Hardware Requirements	15
Client Scanning Workstation Hardware Requirements	15
Server and Core Services Hardware Requirements	16
32-Bit Server Hardware Requirements	
Microsoft Internet Information Services (IIS)	17
64-Bit Server Hardware Requirements	17
Full-Text Indexing Server for Autonomy IDOL Requirements	18
Hyland Full-Text Server Requirements	19
Web Client Hardware Requirements	20

Unity Client Platform Hardware Requirements	21
Unity Client Scanning Workstation Hardware Requirements	21
64-Bit Studio Hardware Requirements	
Miscellaneous Requirements	
Unity Scheduler Service	
Third-Party Software Compatibility	
About Virtual Environments	
64-Bit Support Statement	
Modifying Configuration Files	
Data Execution Prevention (DEP)	
Determining DEP Settings	
Configuring Exceptions to DEP Settings	
ACH GENERATOR	
Overview	
Database Requirements	28
Operating System Requirements	28
Hardware Requirements	28
Additional Requirements Considerations	28
ADVANCED CAPTURE	
Overview	29
Database Requirements	29
Operating System Requirements	29
Hardware Requirements	29
AGENDA	
Overview	30
Database Requirements	30
Operating System Requirements	30
Hardware Requirements	30
Agenda Client Hardware and Browser Requirements	
Agenda Online Web Site Hardware and Browser Requirements	
AGENDA MEDIA	
Overview	33
Database Requirements	33

Operating System Requirements	33
Media Publisher Hardware Requirements	34
Media Storage Requirements	34
AGENDA VOTING	
Overview	35
Database Requirements	35
Operating System Requirements	35
Web Browser Requirements	35
AFP INPUT FILTER	
Overview	36
Database Requirements	36
Operating System Requirements	36
Hardware Requirements	36
APPLICATION ENABLER	
Overview	37
Database Requirements	37
Operating System Requirements	37
Web Browser Requirements	37
Hardware Requirements	37
Application Enabler User Account Control Statement	38
Load Balancing	38
Application Enabler and Data Execution Prevention (DEP)	38
Line-of-Business Application Requirements	39
Windows Applications	
Text-Based Applications	
HTML-Based Applications	
Dynamics GP Applications	
APPLICATION SERVER	
Overview	41
Database Requirements	41
Operating System Requirements	41
Web Browser Requirements	41

Database Requirements	50
Overview	
AUTOFILL KEYWORD SETS	
Rimage PC for Automated Jobs	49
CD, DVD, and Blu-ray Requirements	
Hardware Requirements	
Operating System Requirements	
Export/Publishing Transfer Databases Supported Unicode Transfer Databases Supported	
Database Requirements	
Overview	48
AUTHORING, EXPORT, AND PUBLISHING	
Single Sign-On for PeopleSoft Enterprise	47
Integration for Single Sign-On	
Active Directory Federation Services (AD FS)	
LDAP Directory Service	
Extended Character Sets	
Active Directory and LDAP Authentication	
Overview	46
AUTHENTICATION	
Third-Party Requirements	45
Hardware Requirements	
Web Browser Requirements	44
Operating System Requirements	
Database Requirements	
Overview	
ARCHIVE SERVICES FOR MICROSOFT SHAREPOINT	
Notes on Unicode Support	43
Notes on Dedicated Server Hardware	
Windows 10 Updates	
Hyland Software - Microsoft Windows Updates	
Miscellaneous Requirements	
Hardware Requirements	41

Operating System Requirements	50
Hardware Requirements	50
AUTOMATED REDACTION	
Overview	51
Database Requirements	51
Operating System Requirements	51
Hardware Requirements	51
BAR CODE GENERATOR	
Overview	52
Database Requirements	52
Operating System Requirements	52
Hardware Requirements	52
BAR CODE PROCESSING	
Overview	53
Database Requirements	53
Operating System Requirements	
Microsoft .NET Framework Requirements	
Hardware Requirements	
Additional Processing Requirements	54
BATCH OCR	
Overview	55
Database Requirements	55
Operating System Requirements	55
Hardware Requirements	55
Third-Party Software Requirements	55
BRANCH CAPTURE CHECK PROCESSOR	
Overview	56
Database Requirements	56
Operating System Requirements	
Microsoft Visual C++ Requirements	
Hardware Requirements	57

BUSINESS ACTIVITY MONITORING

Overview	58
Prerequisites	58
BUSINESS INDEXING CONNECTOR FOR USE WITH SAP A	ARCHIVELINK
Overview	59
Database Requirements	59
Operating System Requirements	59
Hardware Requirements	59
ArchiveLink Server Requirements	
Third-Party Software Requirements	60
BUSINESS RULES ENGINE	
Overview	61
Prerequisites	61
CAD SERVICES	
Overview	62
Database Requirements	62
Operating System Requirements	62
Web Browser Requirements	62
Hardware Requirements	63
Microsoft Visual C++ Redistributable Package Requirements	
CAD Document Viewer	
Integration for AutoCAD	53
CERTIFICATE LICENSING	
Overview	64
Operating System Requirements	64
Miscellaneous Requirements	64
CHECK 21	
Overview	65
Database Requirements	
Operating System Requirements	65

Hardware Requirements	65
CHECK IMPORT PROCESSOR	
Overview	66
Database Requirements	66
Operating System Requirements	66
Hardware Requirements	66
CLIENT	
Overview	67
Database Requirements	67
Operating System Requirements	67
Hyland Software - Microsoft Windows Updates	
Windows 10 Updates	
Hardware Requirements	
Third-Party Software Requirements	68
CLIENT AND CONFIGURATION INSTALLERS	
Overview	69
Database Requirements	69
Operating System Requirements	69
Hardware Requirements	69
Miscellaneous Requirements	70
Authenticode Signature Verification	
Enabling Authenticode Signature Verification	
Disabling Authenticode Signature Verification	70
CLIENT CONNECTOR FOR DELTEK COSTPOINT	
Overview	72
Costpoint Versions Supported	72
COLD/ERM	
Overview	73
Database Requirements	73
Operating System Requirements	73
Hardware Requirements	

COLLABORATION

Overview	74
Database Requirements	74
Operating System Requirements	74
Web Browser Requirements	74
Hardware Requirements	74
Installing ActiveX Controls	75
Email Notifications	75
COMBINED VIEWER	
Overview	76
Database Requirements	76
Operating System Requirements	76
Hardware Requirements	76
Version Requirements	76
CONNECTOR FOR USE WITH SAP ARCHIVELI	NK
Overview	77
Database Requirements	77
Operating System Requirements	77
Hardware Requirements	77
ArchiveLink Server Requirements	78
Third-Party Software Requirements	78
CONTENT CONNECTOR FOR MICROSOFT SHA	AREPOINT
Overview	79
Operating System Requirements	79
Third-Party Requirements	79
DEFICIENCYPOP	
Overview	80
Database Requirements	80
Operating System Requirements	80
Hardware Requirements	80
Web Client Browser Requirements	81

Macintosh US	81
Windows OS	81
Firefox Browser Support	81
Pop-Up Blockers	
Internet Explorer Disable Script Debugging	
Proxy Server Setup	82
DIAGNOSTICS SERVICE AND DIAGNOSTICS CONSC	OLE
Overview	84
Operating System Requirements	84
.NET Framework Requirements	84
Version Requirements	84
DICTIONARY IMPORT PROCESSOR	
Overview	85
Database Requirements	85
Operating System Requirements	85
Hardware Requirements	85
DIGITAL SIGNATURES	
Overview	86
Database Requirements	86
Operating System Requirements	86
Web Browser Requirements	86
Hardware Requirements	87
Client Retrieval Workstation Hardware Requirements	
Miscellaneous Requirements	87
Third-Party Software Requirements	87
DIRECTORY IMPORT PROCESSOR	
Overview	89
Database Requirements	89
Operating System Requirements	89
Hardware Requirements	89
DISCONNECTED SCANNING	
Overview	90

Database Requirements	90
Operating System Requirements	90
Windows User Account Control Statement	
Hardware Requirements	91
Client Scanning Workstation Hardware Requirements	
Scanner	
Application Server Requirements	
Third-Party Software Requirements	92
DISTRIBUTED DISK SERVICES	
Overview	93
Operating System Requirements	93
Server Requirements	
Upgrading	93
DJDE INPUT FILTER	
Overview	95
Database Requirements	95
Operating System Requirements	95
Hardware Requirements	
DOCPOP	
Overview	96
Prerequisites	96
Operating System Requirements	96
Web Browser Requirements	96
Internet Explorer Disable Script Debugging	97
Proxy Server Setup	97
Hardware Requirements	
Miscellaneous Requirements	98
DOCUMENT COMPOSITION	
Overview	100
Database Requirements	100
Operating System Requirements	100
Web Browser Requirements	100
Hardware Requirements	101

Hyland Desktop Host Requirements	101
Third-Party Software Requirements	101
DOCUMENT DISTRIBUTION	
Overview	102
Database Requirements	102
Operating System Requirements	102
Web Browser Requirements	102
Hardware Requirements	103
DOCUMENT ECOMMERCE	
Overview	104
Database Requirements	104
Operating System Requirements	104
Web Browser Requirements	104
Hardware Requirements	104
eCommerce Hardware Requirements	105
Web Browser Support Settings	106
Internet Explorer Disable Script Debugging Proxy Server Setup	
DOCUMENT IMAGING	
Overview	108
Database Requirements	108
Operating System Requirements	108
Web Browser Requirements	108
Hardware Requirements	109
Client Scanning Workstation Hardware Requirements	
Unity Client Scanning Workstation Hardware Requirements	
Third-Party Software Requirements	110
DOCUMENT IMPORT PROCESSOR	
Overview	111
Database Requirements	111
Operating System Requirements	111
Hardware Requirements	

DOCUMENT KNOWLEDGE TRANSFER & COMPLIANCE

Overview	112
Database Requirements	112
Operating System Requirements	112
Web Browser Requirements	113
Hardware Requirements	113
DOCUMENT PACKAGING	
Overview	114
Database Requirements	114
Operating System Requirements	114
Web Browser Requirements	114
Hardware Requirements	114
DOCUMENT RETENTION	
Overview	115
Database Requirements	115
Operating System Requirements	115
Web Browser Requirements	115
Hardware Requirements	116
DOCUMENT TRACKING	
Overview	117
Database Requirements	117
Operating System Requirements	117
Hyland Software - Microsoft Windows Updates	
Windows 10 Updates	
Web Browser Requirements	
Hardware Requirements	118
DOCUMENT TRANSFER	
Overview	119
Database Requirements	119
Operating System Requirements	119
Document Transfer Service Requirements	
Additional Module Requirements	120

EDI 810 PROCESSOR

Overview	121
Database Requirements	121
Operating System Requirements	121
Hardware Requirements	121
EDI 835 EOB PROCESSOR	
Overview	122
Database Requirements	122
Operating System Requirements	122
Hardware Requirements	122
EDI 837 PROCESSOR	
Overview	123
Database Requirements	123
Operating System Requirements	123
Hardware Requirements	123
EDI TS 130 PROCESSOR	
Overview	124
Database Requirements	124
Operating System Requirements	124
Hardware Requirements	124
EDM SERVICES	
Overview	125
Database Requirements	125
Operating System Requirements	
Microsoft Visual C++ Requirements for EDM Briefcase	
Web Browser Requirements	
Hardware Requirements	
Miscellaneous Requirements	126
E-FORMS	
Overview	127

Database Requirements	127
Operating System Requirements	127
Hyland Software - Microsoft Windows Updates	
Windows 10 Updates	
Web Browser Requirements	
Hardware Requirements	
Third-Party Software Requirements	128
EIS WORKFLOW MESSAGING	
Overview	129
Microsoft .NET Framework Requirements	129
Microsoft Visual C++ Requirements	129
Miscellaneous Requirements	129
ELECTRONIC PLAN REVIEW	
Overview	130
Database Requirements	130
Operating System Requirements	130
Web Browser Requirements	130
Hardware Requirements	130
Unity Client Supported Operating Systems	130
Plan Review Website Hardware and Browser Requirements	
ENCRYPTED ALPHA KEYWORDS	
Overview	132
Database Requirements	132
Operating System Requirements	132
Hyland Software - Microsoft Windows Updates	132
Windows 10 Updates	133
ENTERPRISE INTEGRATION SERVER	
Overview	134
Microsoft .NET Framework Requirements	134
Microsoft Visual C++ Requirements	134
Third-Party Software Requirements	134
Miscellaneous Requirements	134

ENTERPRISE WEB ACCESS FOR DOCUMENT KNOWLEDGE TRANSFER & COMPLIANCE

Overview	135
Database Requirements	135
Operating System Requirements	135
Web Browser Requirements	136
Hardware Requirements	136
EVENT RELAY SERVER	
Overview	137
Database Requirements	137
Operating System Requirements	137
Miscellaneous Requirements	137
EXCEPTION REPORTS	
Overview	138
EXPRESS SCANNING	
Overview	139
Database Requirements	139
Operating System Requirements	139
Web Browser Requirements	139
Hardware Requirements	140
Client Scanning Workstation Hardware Requirements	140
EXTERNAL ACCESS CLIENT	
Overview	141
General Requirements	141
EXTERNAL MAIL SERVICES	
Overview	142
Database Requirements	142
Operating System Requirements	142
Hardware Requirements	142
Third-Party Software	142

FHIR

Overview	144
Database Requirements	144
Operating System Requirements	144
Web Browser Requirements	144
Hardware Requirements	144
FOLDERPOP	
Overview	145
Prerequisites	145
Operating System Requirements	145
Web Browser Requirements	
Internet Explorer Disable Script Debugging	
Proxy Server Setup	146
Hardware Requirements	147
Miscellaneous Requirements	147
FRONT OFFICE SCANNING	
Overview	149
Database Requirements	149
Operating System Requirements	149
Web Browser Requirements	149
Hardware Requirements	
Client Scanning Workstation Hardware Requirements	
Additional Requirements Considerations	
FULL-TEXT INDEXING SERVER FOR AUTONOMY	
Overview	151
Firewall Configuration	151
Microsoft Visual C++ Requirements	
Server Supported Operating Systems	
Additional Settings	
Internet Explorer Disable Script Debugging	
Proxy Server Setup	
, additional information on finantio odd / tooddit dont of	1 07

FULL TEXT SEARCH

Overview	155
Full Text Search Requirements	155
Database Requirements	155
Hyland Full-Text Server Supported Operating Systems	155
Hardware Requirements	155
Load Balancing	156
GATEWAY CACHING SERVER	
Overview	157
Operating System Requirements	157
Web Browser Requirements	157
Hardware Requirements	157
Server Hard Drive Configuration	157
Load Balancing	158
HL7 MODULE	
Overview	159
Database Requirements	159
Operating System Requirements	159
Hardware Requirements	159
HL7 Message Transport Protocol	
HOST ENABLER	
Overview	160
Database Requirements	160
Operating System Requirements	160
Hardware Requirements	160
HYLAND OFFICE PRODUCTS INSTALLERS	
Overview	161
Operating System Requirements	161
User Permissions	161
Client Machine	162

IA CONNECT

Overview	163
Required Modules	163
Costpoint Versions Supported	163
Client Limitations	164
IHE SOLUTIONS	
Overview	165
Database Requirements	165
Operating System Requirements	165
Hardware Requirements	165
IMAGE FORMS	
Overview	166
Database Requirements	166
Operating System Requirements	166
Server and Core Services Hardware Requirements	166
IMAGE STATEMENTS	
Overview	168
Database Requirements	168
Operating System Requirements	168
Hardware Requirements	168
INTEGRATED OFFICE VIEWER	
Overview	169
Operating System Requirements	169
Integrated Office Viewer Requirements	169
Supported File Types with the Integrated Office Viewer	169
INTEGRATION FOR 3M CAC	
Overview	172
Third-Party Software Requirements	172

INTEGRATION FOR ACCELA

Overview	173
Database Requirements	173
Operating System Requirements	173
Third-Party Software Requirements	173
INTEGRATION FOR ALLSCRIPTS HOMECARE	
Overview	174
Database Requirements	174
Operating System Requirements	174
Microsoft Visual C++ Requirements	
Hyland Software - Microsoft Windows Updates	
Windows 10 Updates	
Web Browser Requirements	
Hardware Requirements	
Digital Input Device Compatibility	
SQL Server Compact 3.5	
Third-Party Software Requirements	176
INTEGRATION FOR AZTECA CITYWORKS SERV	ER
Overview	177
Database Requirements	177
Operating System Requirements	177
Web Browser Requirements	177
Hardware Requirements	177
Third Party Software Requirements	178
INTEGRATION FOR BISCOM FAXCOM	
Overview	179
Operating System Requirements	179
INTEGRATION FOR CORELATION INC. KEYSTO	NE
Overview	180
Database Requirements	180
Operating System Requirements	180
Web Browser Requirements	180

Hardware Requirements	180
Authentication Requirements	181
INTEGRATION FOR D+H PHOENIX	
Overview	182
Database Requirements	182
Operating System Requirements	182
Hardware Requirements	182
Third-Party Software Requirements	182
INTEGRATION FOR DOCUSIGN ESIGNATURE	Ē
Overview	183
Database Requirements	
Operating System Requirements	183
Web Browser Requirements	183
Hardware Requirements	
Third-Party Software	184
INTEGRATION FOR DOLBEY CAC	
Overview	185
Third-Party Software Requirements	185
INTEGRATION FOR ECOPY SHARESCAN	
Overview	186
Database Requirements	186
Operating System Requirements	186
Web Browser Requirements	186
Hardware Requirements	186
eCopy ShareScan Requirements	187
INTEGRATION FOR EPIC	
Overview	188
Database Requirements	188
Operating System Requirements	188
Web Browser Requirements	189
Hardware Requirements	189

INTEGRATION FOR EPIC MYCHART

Overview	190
Database Requirements	190
Operating System Requirements	190
Application Server Limitation	190
Web Server Requirements	190
Web Browser Requirements	191
Mobile Phone Limitation	191
Third-Party Software Requirements	191
INTEGRATION FOR ESKER FAX	
Operating System Requirements	192
Supported Esker Fax Version	192
INTEGRATION FOR ESRI	
Overview	193
Database Requirements	193
Operating System Requirements	193
Web Browser Requirements	193
Hardware Requirements	193
INTEGRATION FOR ESRI ARCGIS DESKTOP	
Overview	194
Database Requirements	194
Operating System Requirements	194
Web Browser Requirements	194
Hardware Requirements	194
ASP.NET MVC Framework Requirements	194
Third Party Software Requirements	195
INTEGRATION FOR GUIDEWIRE INSURANCESU	ITE
Overview	196
Prerequisites	196
Miscellaneous Requirements	
Installing ActiveX Controls with UAC Enabled	196

Third-Party Software Requirements	196
INTEGRATION FOR HP CONNECT	
Overview	198
Database Requirements	198
Operating System Requirements	198
Web Browser Requirements	
Hardware Requirements	198
HP Device Requirements	198
INTEGRATION FOR JACK HENRY JXCHANGE	
Overview	200
Database Requirements	200
Data Source Connections	200
Operating System Requirements	200
Web Browser Requirements	200
Hardware Requirements	200
Third-Party Software Requirements	201
INTEGRATION FOR MEDICAL IMAGING VIEWER (A	GFA)
Overview	202
Database Requirements	202
Operating System Requirements	202
Web Browser Requirements	202
Third-Party Software Requirements	203
INTEGRATION FOR MEDICAL IMAGING VIEWER (CA	ALGARY SCIENTIFIC
Overview	204
Database Requirements	
Operating System Requirements	204
Web Browser Requirements	204
Third-Party Software Requirements	205
FIPS Limitation	205
INTEGRATION FOR MEDICAL IMAGING VIEWER (M	ERGE)
Overview	206

Database Requirements	206
Operating System Requirements	206
Web Browser Requirements	206
Third-Party Software Requirements	207
INTEGRATION FOR MEDICAL IMAGING VIEWER (TERARECON)	
Overview	208
Database Requirements	208
Operating System Requirements	208
Web Browser Requirements	208
Third-Party Software Requirements	209
INTEGRATION FOR MEDICAL IMAGING VIEWER (VITAL IMAGES	5)
Overview	210
Database Requirements	210
Operating System Requirements	210
Web Browser Requirements	210
Third-Party Software Requirements	211
FIPS Limitation	211
INTEGRATION FOR MICROSOFT INFOPATH	
Overview	212
Database Requirements	212
Operating System Requirements	212
Web Browser Requirements	212
Hardware Requirements	213
INTEGRATION FOR MICROSOFT OUTLOOK 2016	
Overview	214
Database Requirements	214
Operating System Requirements	214
Web Browser Requirements	214
Hardware Requirements	214
Third-Party Software	215
Microsoft Office 64-Bit Support Statement	215
Hyland Software - Microsoft Service Pack Statement	215

INTEGRATION FOR MICROSOFT OUTLOOK 2019

Overview	216
Database Requirements	216
Operating System Requirements	216
Web Browser Requirements	216
Hardware Requirements	216
Third-Party Software	217
Microsoft Office 64-Bit Support Statement	217
Hyland Software - Microsoft Service Pack Statement	217
INTEGRATION FOR MICROSOFT SEARCH	
Overview	218
Operating System Requirements	218
Third-Party Requirements	218
Load Balancing	218
Crawling and Load Balancing	218
INTEGRATION FOR NUANCE CAC	
Overview	219
Third-Party Software Requirements	219
INTEGRATION FOR OPEN TEXT FAX SERVER, RIG	HTFAX EDITION
Operating System Requirements	220
Third-Party Software Requirements	220
INTEGRATION FOR OPTUM CAC	
Overview	221
Third-Party Software Requirements	221
INTEGRATION FOR SYMITAR EPISYS	
Overview	222
Database Requirements	222
Operating System Requirements	222
Web Browser Requirements	222
Hardware Requirements	222

Authentication Requirements	223
INTEGRATION FOR TEMPEST DEVELOPMENT GROUP	•
Overview	224
Database Requirements	
Operating System Requirements	224
Web Browser Requirements	224
Hardware Requirements	224
Authentication Requirements	225
INTELLIGENT CAPTURE FOR AP	
Overview	226
Database Requirements	226
General Operating System Requirements	
OCR Processing Workstation Supported Operating Systems	
Web Browser Requirements	
Hardware Requirements	227
INTERACTION WITH SHAREBASE	
Overview	228
Database Requirements	228
Operating System Requirements	228
Server and Core Services Hardware Requirements	228
Load Balancer Limitation	229
INTERACTIVE DATA CAPTURE	
Overview	230
Database Requirements	230
Operating System Requirements	230
Web Browser Requirements	230
Hardware Requirements	230
KEYWORD UPDATE	
Overview	231
Database Requirements	231
Operating System Requirements	231

Hardware Requirements	231
Miscellaneous Requirements	232
Authenticode Signature Verification	
Enabling Authenticode Signature Verification	
Disabling Authenticode Signature Verification	232
LOB BROKER	
Overview	234
Microsoft .NET Framework Requirements	234
Miscellaneous Requirements	234
MAILBOX IMPORTER	
Overview	235
Database Requirements	235
Operating System Requirements	235
Hardware Requirements	235
MEDIA SERVER	
Overview	236
Database Requirements	236
Operating System Requirements	236
Web Browser Requirements	236
MEDICAL IMAGING VIEWER - NILREAD	
Overview	237
Database Requirements	237
Operating System Requirements	237
Web Browser Requirements	237
NilRead Software Requirements	238
MEDICAL RECORDS UNITY CLIENT	
Overview	239
Database Requirements	239
Operating System Requirements	239
Web Browser Requirements	239
Hardware Requirements	239

Microsoft Visual C++ Requirements	240
Hyland Software - Microsoft Service Pack Statement	240
Digital Input Device Compatibility	240
Third-Party Software Requirements	240
MESSAGE BROKER	
Overview	241
Microsoft .NET Framework Requirements	241
Microsoft Visual C++ Requirements	241
Miscellaneous Requirements	241
MINUTES	
Overview	242
Database Requirements	242
Operating System Requirements	242
Hardware Requirements	242
ONBASE FOR MEDITECH WITH ODA	
Overview	243
Database Requirements	243
Operating System Requirements	243
Web Browser Requirements	243
Meditech Requirements	244
Hyland Multiserver Microsoft Visual C++ Requirements	244
Installing ActiveX Controls	244
ONBASE VNA	
Overview	245
Database Requirements	245
Operating System Requirements	245
Hardware Requirements	245
OFFICE BUSINESS APPLICATION FOR 2016	
Overview	246
Database Requirements	246

Operating System Requirements	246
Web Browser Requirements	246
Hardware Requirements	246
Third-Party Software Requirements	247
Microsoft Office 64-Bit Support Statement	247
Hyland Software - Microsoft Service Pack Statement	
OFFICE BUSINESS APPLICATION FOR 2019	
Overview	248
Database Requirements	248
Operating System Requirements	248
Web Browser Requirements	248
Hardware Requirements	
Third-Party Software Requirements	
Microsoft Office 64-Bit Support Statement	
Hyland Software - Microsoft Service Pack Statement	
,	
PATIENT WINDOW	
Overview	250
Database Requirements	250
Operating System Requirements	250
Web Browser Requirements	250
Server Browser Requirements	250
ActiveX Client Type	
HTML Client Type	
Pop-Up BlockersInternet Explorer Settings	
Tabbed Browsing	
Internet Explorer Disable Script Debugging	
Proxy Server Setup	
Server and Core Services Hardware Requirements	253
PCL INPUT FILTER	
Overview	254
Database Requirements	254
Operating System Requirements	
Hardware Requirements	25/

Supported File Formats	255
PDF INPUT FILTER	
Overview	256
Database Requirements	256
Operating System Requirements	256
Hardware Requirements	256
PDFPOP	
Overview	257
Prerequisites	257
Operating System Requirements	257
Web Browser Requirements	258
Web Client Additional Browser Requirements	
Internet Explorer Disable Script Debugging	
Proxy Server Setup	
Hardware Requirements Miscellaneous Requirements	
PHYSICAL RECORDS MANAGEMENT	
Overview	262
Database Requirements	262
Operating System Requirements	262
Web Browser Requirements	262
Hardware Requirements	
Installing ActiveX Controls	
PRINT DISTRIBUTION	
Overview	264
Database Requirements	264
Operating System Requirements	264
Hardware Requirements	
PUBLIC SECTOR CONSTITUENCY WEB ACCESS	
Overview	265

QUICK ACCESS VIEWER

Overview	266
Prerequisites	266
Web Browser Requirements	266
Macintosh OS	
Windows OS	
Application Version Requirements	
Additional Requirements	267
RCM PAYMENT PROCESSING	
Overview	268
Database Requirements	268
Operating System Requirements	268
Web Browser Requirements	268
Hardware Requirements	268
RCM Client Hardware Requirements	269
RCM PAYMENT PROCESSING (LEGACY)	
Overview	270
Database Requirements	270
Operating System Requirements	270
RECORDS MANAGEMENT	
Overview	271
Database Requirements	271
Operating System Requirements	271
Web Browser Requirements	271
Hardware Requirements	272
RELEASE OF INFORMATION (UNITY)	
Overview	273
Database Requirements	273
Operating System Requirements	273
Web Browser Requirements	273
Hardware Requirements	273
ROI Packet Generation Server Requirements	273

REMITTANCE PROCESSOR

Overview	275
Database Requirements	275
Operating System Requirements	275
Hardware Requirements	275
Additional Requirements Considerations	275
REPLICATED DISK GROUPS	
Overview	276
Database Requirements	276
C++ Requirements	276
Operating System Requirements	276
Hardware Requirements	276
REPORT CAPTURE	
Overview	277
Database Requirements	277
Operating System Requirements	277
Hardware Requirements	277
Microsoft Visual C++ Requirements	278
REPORT MINING	
Overview	279
Database Requirements	279
Operating System Requirements	279
Hardware Requirements	279
Third-Party Software Requirements	279
REPORT MINING INTEGRATION FOR DATAWATCH N	MONARCH
Overview	280
Database Requirements	280
Operating System Requirements	280
Hardware Requirements	280
Third-Party Software Requirements	280

REPORT MINING INTEGRATION FOR DATAWATCH REPORT MINING SERVER

Overview	281
Database Requirements	281
Operating System Requirements	281
Web Browser Requirements	281
Internet Explorer Disable Script Debugging	282
Proxy Server Setup	282
Hardware Requirements	283
Datawatch RMS Software Support	283
REPORT SERVICES	
Overview	285
General Requirements	285
IIS	285
.NET Framework	285
REPORTING DASHBOARDS	
Overview	286
REQ CONNECT	
Overview	287
Required Modules	287
Costpoint Versions Supported	287
SIGNATURE DEFICIENCIES FOR EPIC	
Overview	288
Database Requirements	288
Operating System Requirements	288
Web Browser Requirements	
Hardware Requirements	
Microsoft Visual C++ Requirements	
Client Workstation Visual C++ Runtime Requirements	
Compatible Epic Versions	

SIGNATURE PAD INTERFACE

Overview	290
Database Requirements	290
Operating System Requirements	290
Web Browser Requirements	290
Hardware Requirements	291
Third-Party Software Requirements	291
STATEMENT COMPOSITION	
Overview	292
Database Requirements	292
Operating System Requirements	292
Hardware Requirements	292
STATUSVIEW	
Overview	293
Miscellaneous Requirements	293
Web Server Requirements	293
STORAGE INTEGRATION FOR EMC CENTERA	
Overview	294
Operating System Requirements	294
Upgrading	295
STORAGE INTEGRATION FOR IBM TIVOLI	
Overview	296
Operating System Requirements	296
Upgrading	296
Tivoli Version	296
STUDIO	
Overview	298
Database Requirements	298
Operating System Requirements	298
Hardware Requirements	298

SYSTEM ADMINISTRATION

Overview	299
Database Requirements	299
Operating System Requirements	299
Hyland Software - Microsoft Windows Updates	
Windows 10 Updates	300
Miscellaneous Requirements	300
Data Execution Prevention (DEP)	300
Determining DEP Settings	300
Configuring Exceptions to DEP Settings	301
Authenticode Signature Verification	302
Enabling Authenticode Signature Verification	303
Disabling Authenticode Signature Verification	303
UNITY BRIEFCASE	
Overview	304
Database Requirements	304
Operating System Requirements	304
Microsoft Visual C++ Requirements	304
Hyland Software - Microsoft Windows Updates	305
Windows 10 Updates	305
Web Browser Requirements	305
Hardware Requirements	305
Digital Input Device Compatibility	305
SQL Server Compact 3.5	306
UNITY CLIENT	
Overview	307
Database Requirements	307
Operating System Requirements	307
Hyland Software - Microsoft Windows Updates	307
Windows 10 Updates	308
Web Browser Requirements	308
Server and Core Services Hardware Requirements	308
HTTPS Automation Requirements	308
Third-Party Software Requirements	
Digital Input Device Compatibility	

UNITY FORMS

Overview	310
Database Requirements	310
Operating System Requirements	310
Server and Core Services Hardware Requirements	310
UNITY SCHEDULER	
Overview	312
Database Requirements	312
Operating System Requirements	312
Hardware Requirements	
VIRTUAL PRINT DRIVER	
Overview	313
Database Requirements	313
Operating System Requirements	
Hardware Requirements	313
Additional Requirements Considerations	314
Version Independence	
Limitations	314
Network Printing	314
Large File Sizes	314
Speed	314
VP CONNECT	
Overview	315
Required Modules	315
Costpoint Versions Supported	315
WEB APPLICATION MANAGEMENT CONSOLE	
Overview	316
Database Requirements	316
Microsoft .NET Framework Requirements	316
Miscellaneous Requirements	316

WEB PARTS FOR MICROSOFT SHAREPOINT

Overview	317
Database Requirements	317
Operating System Requirements	317
Web Browser Requirements	317
Hardware Requirements	318
Third-Party Requirements	
WEB SERVER	
Overview	319
Database Requirements	319
Operating System Requirements	319
Web Browser Requirements	319
Cookies and DOM Storage	
Internet Explorer	320
Google Chrome	320
Firefox	
Internet Explorer Disable Script Debugging	
Proxy Server Setup	
FormPop and PDFPop Web Browser Requirements	
Hardware Requirements	
Miscellaneous Requirements	
Hyland Software - Microsoft Windows Updates	
Windows 10 Updates	
Notes on Dedicated Server Hardware	324
WEB SERVICES PUBLISHING	
Overview	326
Microsoft .NET Framework Requirements	326
Microsoft Visual C++ Requirements	326
Miscellaneous Requirements	326
WORKFLOW	
Overview	327
Database Requirements	327
Operating System Requirements	327
Web Browser Requirements	
•	

Hardware Requirements	328
Module-Specific Requirements	328
WORKFLOW APPROVAL MANAGEMENT	
Overview	329
Database Requirements	329
Operating System Requirements	329
Web Browser Requirements	
Hardware Requirements	
Prerequisites	330
WORKVIEW CASE MANAGER	
Overview	331
Database Requirements	331
Databases Supported	331
Microsoft SQL Server	
Oracle	
Database/File Servers	
jQuery Load Balancing	
Exceptions	
Operating System Requirements	
Additional Hyland Timer Service Requirements	
Web Browser Requirements	
Additional Requirements and Limitations	334
Server and Core Services Hardware Requirements	334
WORKVIEW INTEGRATION FOR MICROSOFT OUTLOOK	
Overview	335
Load Balancing	
Exceptions	335
XML INDEX DOCUMENT IMPORT PROCESSOR	
Overview	336
Database Requirements	336
Operating System Requirements	336
Hardware Requirements	336

XML TAG IMPORT PROCESSOR

Overview	337
Database Requirements	337
Operating System Requirements	337
Hardware Requirements	337

GENERAL REQUIREMENTS CONSIDERATIONS

Overview

This guide outlines requirements information that should be considered before upgrading to OnBase Foundation EP3. See the appropriate sections that follow for details on general or module-specific OnBase requirements. Wherever the module-specific requirements differ from the general requirements, the module-specific requirements prevail.

For additional information on the technical requirements for installing OnBase Foundation EP3, see the **Technical Requirements Overview for New Installations and Upgrades**.

General Requirements

The following sections outline general requirements information that should be considered when upgrading to OnBase Foundation EP3. These requirements apply to multiple modules in the OnBase product suite.

- · Database Requirements
- · Operating System Requirements
- · Web Browser Requirements
- OnBase Client Hardware Requirements
- · Server and Core Services Hardware Requirements
- · Miscellaneous Requirements

Authentication

The following sections outline requirements information specific to the various methods used for authentication with OnBase Foundation EP3.

- Active Directory and LDAP Authentication
- Active Directory Federation Services (AD FS)
- · Integration for Single Sign-On
- · Single Sign-On for PeopleSoft Enterprise

Module-Specific Requirements

The following sections outline module-specific requirements information that should be considered when upgrading to OnBase Foundation EP3.

- ACH Generator
- Advanced Capture
- Agenda
- · Agenda Media

- Agenda Voting
- AFP Input Filter
- Application Enabler
- · Application Server
- · Archive Services for Microsoft SharePoint
- · Authoring, Export, and Publishing
- · AutoFill Keyword Sets
- · Automated Redaction
- Bar Code Generator
- · Bar Code Processing
- Batch OCR
- Branch Capture Check Processor
- · Business Activity Monitoring
- · Business Indexing Connector for use with SAP ArchiveLink
- Business Rules Engine
- CAD Services
- · Certificate Licensing
- Check 21
- Check Import Processor
- Client
- · Client and Configuration Installers
- · Client Connector for Deltek Costpoint
- COLD/ERM
- Collaboration
- Combined Viewer
- Connector for use with SAP ArchiveLink
- Content Connector for Microsoft SharePoint
- DeficiencyPop
- · Diagnostics Service and Diagnostics Console
- Dictionary Import Processor
- · Digital Signatures
- Directory Import Processor
- · Disconnected Scanning
- · Distributed Disk Services
- DJDE Input Filter
- DocPop
- Document Composition
- Document Distribution
- · Document eCommerce
- Document Imaging

- · Document Import Processor
- Document Knowledge Transfer & Compliance
- Document Packaging
- Document Retention
- Document Tracking
- Document Transfer
- EDI 810 Processor
- EDI 835 EOB Processor
- EDI 837 Processor
- · EDI TS 130 Processor
- EDM Services
- E-Forms
- EIS Workflow Messaging
- · Electronic Plan Review
- Encrypted Alpha Keywords
- · Enterprise Integration Server
- · Enterprise Web Access for Document Knowledge Transfer & Compliance
- Event Relay Server
- Exception Reports
- Express Scanning
- · External Access Client
- · External Mail Services
- FHIR
- FolderPop
- · Front Office Scanning
- Full-Text Indexing Server for Autonomy
- · Full Text Search
- · Gateway Caching Server
- HL7 Module
- Host Enabler
- Hyland Office Products Installers
- IA Connect
- IHE Solutions
- Image Forms
- · Image Statements
- Integrated Office Viewer
- · Integration for 3M CAC
- · Integration for Accela
- · Integration for Allscripts Homecare
- Integration for Azteca Cityworks Server

- · Integration for Biscom FAXCOM
- Integration for Corelation Inc. KeyStone
- Integration for D+H Phoenix
- · Integration for DocuSign eSignature
- Integration for Dolbey CAC
- Integration for eCopy ShareScan
- Integration for Epic
- · Integration for Epic MyChart
- Integration for Esker Fax
- Integration for Esri
- · Integration for Esri ArcGIS Desktop
- · Integration for Guidewire InsuranceSuite
- Integration for HP Connect
- Integration for Jack Henry jXchange
- Integration for Medical Imaging Viewer (Agfa)
- Integration for Medical Imaging Viewer (Calgary Scientific)
- Integration for Medical Imaging Viewer (Merge)
- Integration for Medical Imaging Viewer (TeraRecon)
- Integration for Medical Imaging Viewer (Vital Images)
- · Integration for Microsoft InfoPath
- Integration for Microsoft Outlook 2016
- · Integration for Microsoft Outlook 2019
- Integration for Microsoft Search
- Integration for Nuance CAC
- Integration for Open Text Fax Server, RightFax Edition
- Integration for Optum CAC
- Integration for Symitar Episys
- Integration for Tempest Development Group
- Intelligent Capture for AP
- Interaction with ShareBase
- · Interactive Data Capture
- Keyword Update
- LOB Broker
- Mailbox Importer
- Media Server
- · Medical Imaging Viewer NilRead
- · Medical Records Unity Client
- Message Broker
- Minutes
- · OnBase for Meditech with ODA

- OnBase VNA
- · Office Business Application for 2016
- · Office Business Application for 2019
- · Patient Window
- PCL Input Filter
- PDF Input Filter
- PDFPop
- · Physical Records Management
- Print Distribution
- Public Sector Constituency Web Access
- · Quick Access Viewer
- · RCM Payment Processing
- RCM Payment Processing (Legacy)
- Records Management
- Release of Information (Unity)
- · Remittance Processor
- · Replicated Disk Groups
- Report Capture
- Report Mining
- · Report Mining Integration for Datawatch Monarch
- Report Mining Integration for Datawatch Report Mining Server
- · Report Services
- · Reporting Dashboards
- REQ Connect
- · Signature Deficiencies for Epic
- Signature Pad Interface
- Statement Composition
- StatusView
- · Storage Integration for EMC Centera
- Storage Integration for IBM Tivoli
- Studio
- System Administration
- · Unity Briefcase
- Unity Client
- · Unity Forms
- · Unity Scheduler
- Virtual Print Driver
- VP Connect
- · Web Application Management Console
- · Web Parts for Microsoft SharePoint

- Web Server
- Web Services Publishing
- Workflow
- Workflow Approval Management
- WorkView | Case Manager
- · WorkView Integration for Microsoft Outlook
- · XML Index Document Import Processor
- · XML Tag Import Processor

Database Requirements

Minimum OnBase Database Schema Version

OnBase Foundation EP3 upgrades the database schema to version 3.5-421. The OnBase Foundation EP3 software suite requires this minimum database schema version in order to operate properly.

ADO.NET Connection Strings

Beginning in OnBase 18, ODBC connections can no longer be used to connect to the database for Core-based applications.

The default database connection method for OnBase servers and applications requires ADO.NET connection strings. An ODBC connection is still required for the OnBase Client and the OnBase Configuration module.

A connection string contains the information required to connect to a database, and each connection string has a unique identifying name for that data source connection. This unique data source name is referenced by other applications to connect to the database configured in the connection string.

Data source connection strings are configured in the configuration file of the application used to connect directly to the database. For example, the **connectionStrings** element in the Application Server web.config file contains a data source connection string for each database that the Application Server accesses. Other applications using the Application Server, such as the Unity Client or Web Server, access the database by referencing the unique data source name from the relevant connection string.

For more information on configuring ADO.NET connection strings, see the **Application Server** module reference guide.

Databases Supported

The following sections list the databases supported in OnBase Foundation EP3.

Microsoft SQL Server

The following versions of Microsoft SQL Server™ are supported:

- Microsoft SQL Server 2012 (all service packs)
- Microsoft SQL Server 2014 (all service packs)
- Microsoft SQL Server 2016 (all service packs)
- Microsoft SQL Server 2017
- Microsoft SQL Server 2019

When using Microsoft SQL Server databases, also note the following:

- Azure SQL Database is also supported.
- Beginning in OnBase Foundation EP1, Microsoft SQL Server 2008 and Microsoft SQL Server 2008 R2 are no longer supported.
- If you are using an ODBC data source to connect to the database, you must ensure
 that your SQL Server database client software version matches or exceeds the
 database server version. For example, if your database server is SQL Server 2016,
 verify that the database client is SQL Server 2016 (or later). Running a previous client
 version, such as SQL Server 2014, will result in system instability and memory issues.
 For instructions on determining your server and client versions, see Database Client /
 Server Version Compatibility.

Oracle

The following versions of Oracle® are supported:

- Oracle 11g (all releases)
- Oracle 12c (all releases)
- Oracle 18c

When using Oracle databases, also note the following:

- It is strongly recommended that you have a certified Oracle Database Administrator on staff.
- If you are using ODBC drivers with your Oracle database, it is recommended that you select **Bind Timestamp to Date**.

SAP SQL Anywhere

Beginning in OnBase Foundation EP1, SAP SQL Anywhere™ databases are no longer supported within the OnBase product suite. If you are using an SAP SQL Anywhere database and upgrading to OnBase Foundation EP3, you must migrate your OnBase solution to a supported version of a Microsoft SQL Server or Oracle database. For assistance with the migration process, contact Hyland Global Services.

Database/File Servers

Server requirements are site-specific. Database/file servers should be dedicated purpose servers; that is, these servers should not be used as a domain controller, email server, print server, or proxy server. Network and disk I/O hardware should be optimized for performance and redundancy. Multiple network interface cards on servers are often required to minimize network bottlenecks.

Database Client / Server Version Compatibility

Due to critical issues that have been reported, Hyland Software strongly recommends the following:

- Ensure that your database client software version matches or exceeds the database server version.
- Ensure that you are running the most recent version of the database client.

This will help to reduce compatibility issues and minimize troubleshooting time when issues do occur.

Your database administrator can determine the database server version and identify the most-recent version of the database client software. The ODBC driver number indicates which version of the database client software you are using. For example, if your database server software is Oracle 12 Release 1, verify that the Oracle Client software is Oracle 12 Release 1 (or later). The same is true of SQL databases. For example, if your database server is SQL Server 2016, verify that the database client is SQL Server 2016 (or later).

To check your database client version, perform the following steps from the workstation or server where the ODBC connection is configured:

- 1. Open your ODBC Data Source Administrator, and click on the **Drivers** tab.
- 2. Select the driver you are using to connect to your OnBase database.
 - If your database server software is Oracle 12 Release 1, the version number should appear as 12.1.[#.#.#] (or later), where 12.1 is the version number and [#.#.#] represents the service pack.
 - If your database server software is any version of Microsoft SQL Server, select ODBC
 Driver 13 for SQL Server.

The above descriptions are examples of two commonly used database version schemes. Ensure that the supported database you use adheres to the database client/server recommendation. In general, Hyland Software recommends that you use the most current drivers that correspond to your system.

Operating System Requirements

General Requirements

Transport Layer Security (TLS) 1.2 or later is required in OnBase Foundation EP3.

Supported Desktop Operating Systems

The following table lists the desktop operating systems that are supported in OnBase Foundation EP3:

Operating System X = Available/Supported N/A = Not Available	OnBase Client	Web/ Application Server	Web Client	Unity Client
Windows 8.1	х	N/A	X	х
Windows Server 2012 R2	Х	X	X	Х
Windows 10	х	N/A	X	Х
Windows Server 2016	х	х	X	х
Windows Server 2019	х	Х	X	Х
Windows Server 2019 Server Core	N/A	X ¹	N/A	N/A
Apple macOS (Version 10.9 or later version)	N/A	N/A	х	N/A

^{1.} Limited support

Microsoft .NET Framework Requirements

OnBase requires Microsoft .NET Framework 4.7.2 or later. The .NET Framework can be obtained from the Microsoft Download Center at http://www.microsoft.com/downloads.

Microsoft Visual C++ Requirements

General C++ Requirements

The following Microsoft Visual C++ Redistributable Packages are required:

- Microsoft Visual C++ 2012 Redistributable Package (x86)
- Microsoft Visual C++ 2019 Redistributable Package (x86)

If you are using a 64-bit system, the following Microsoft Visual C++ Redistributable Packages are also required:

- Microsoft Visual C++ 2012 Redistributable Package (x64)
- Microsoft Visual C++ 2019 Redistributable Package (x64)

If not already present on your system, these packages are installed when the **setup.exe** installer is used to install the OnBase Client or Configuration modules.

Server C++ Requirements

The Web Server and both the 32-bit and 64-bit versions of the Application Server require the Microsoft Visual C++ Redistributable Packages listed below. If not already present on your server, these packages are installed when the **setup.exe** installer is used to install the OnBase Web or Application Servers.

Note: If the Web Server and Application Server are not installed on the same computer as the module(s) with which they are connecting, you must ensure that the following packages are also installed on the modules' workstations.

The 32-bit Application Server requires the following:

- Microsoft Visual C++ 2010 Redistributable Package (x86)
- Microsoft Visual C++ 2012 Redistributable Package (x86)
- Microsoft Visual C++ 2013 Redistributable Package (x86)
- Microsoft Visual C++ 2019 Redistributable Package (x86)

The 64-bit Application Server requires the following:

- Microsoft Visual C++ 2010 Redistributable Package (x64)
- Microsoft Visual C++ 2012 Redistributable Package (x64)
- Microsoft Visual C++ 2019 Redistributable Package (x64)

The Web Server requires the following:

- Microsoft Visual C++ 2012 Redistributable Package (x64)
- Microsoft Visual C++ 2019 Redistributable Package (x64)

If you are using the Application Server (either 32-bit or 64-bit) in conjunction with the Unity Client on a 64-bit system, you must also ensure that all of the following are installed on the Unity Client's workstation:

- Microsoft Visual C++ 2012 Redistributable Package (x86)
- Microsoft Visual C++ 2012 Redistributable Package (x64)
- Microsoft Visual C++ 2019 Redistributable Package (x86)
- Microsoft Visual C++ 2019 Redistributable Package (x64)

Hyland Software - Microsoft Windows Updates

The developers of OnBase are dedicated to ensuring the regular cumulative updates released by Microsoft[®] are compatible with OnBase. The R&D Department of Hyland Software regularly evaluates the cumulative fixes released and labeled as Critical or Important by Microsoft. The details of the update provided by Microsoft are reviewed for interaction with OnBase, and the update is installed when appropriate for testing its compatibility with OnBase. If you have questions regarding a specific Microsoft cumulative update and its compatibility with OnBase, please contact your support provider.

Windows 10 Updates

For Windows 10 updates, Microsoft has introduced a new release cadence called the Semi Annual Channel (SAC). The SAC reduces the security patch and support cycle for versions of Windows 10 to 30 months. Hyland Software does not expect to encounter incompatibilities with Windows 10 updates, and it does not plan to change its process for the continued release and support of new versions of OnBase because of the new Microsoft SAC cadence. In the unlikely event that a future Windows 10 update introduces an incompatibility that prevents OnBase from operating as designed, Hyland will make commercially reasonable attempts to address the incompatibility in the latest release and the prior release. If an issue is determined to be related to an incompatible version of Windows 10, you may be required to upgrade to the current OnBase release to resolve the issue and maintain compatibility with Windows 10.

Web Browser Requirements

Web Client Browser Requirements

The following sections list the Web browsers explicitly supported in the Web Client in OnBase Foundation EP3. Ensure that you are using these browser versions at a minimum with the Web Client.

Note: For any Web browser used with OnBase, it is recommended that you disable your Web browser's form field saving feature (sometimes referred to as AutoComplete or Autofill). If a workstation with OnBase has multiple users or handles sensitive or private data, the browser's form field saving feature could save this data and expose it to other users. For more information on disabling the form field saving feature, see your browser's documentation.

ActiveX Web Client

The ActiveX Web Client is supported on Microsoft Internet Explorer 11 (IE 11) running in IE 11 document mode.

HTML Web Client (Macintosh OS)

The HTML Web Client is supported on the following browsers in macOS:

- · Google Chrome 80 or greater
- Mozilla Firefox 68 or greater
- Mozilla Firefox 68 Extended Support Release (ESR) or greater
- Safari 13.0 or greater, with the exceptions of full screen mode and Safari Reader

HTML Web Client (Windows OS)

The HTML Web Client is supported on the following browsers in Windows:

- Google Chrome 80 or greater
- Microsoft EdgeHTML 16 or greater

Note: The HTML Web Client is also supported on Microsoft EdgeHTML 14 or 15 in limited contexts only. In this limited support mode, standard client functionality (for example, Retrieval, Custom Queries, New Form, and Document Import) and dialogs (for example, Keywords, Re-index, History, and Properties) are accessible.

- Microsoft Internet Explorer 11 (IE 11) running in IE 11 document mode
- Mozilla Firefox 68 or greater
- · Mozilla Firefox 68 Extended Support Release (ESR) or greater

Unity Client Browser Requirements

As long as you are using a supported operating system, there are no further Web browser requirements for the Unity Client.

Server Browser Requirements

The Web Server and both the 32-bit and 64-bit versions of the Application Server are supported on Microsoft Internet Explorer 11 (IE 11) running in IE 11 document mode.

Note: You must ensure that all Windows Server updates are applied.

OnBase Client Hardware Requirements

Client Retrieval Workstation Hardware Requirements

Hardware	Minimum	Recommended
СРИ	1.6 GHz, 2-core	2 GHz or faster, 2-core
Memory (RAM)	• 32-bit OS: 2 GB • 64-bit OS: 4 GB	4 GB or greater
Free Hard Disk Space (total for installation itself and post- installation files)	2 GB	2 GB or greater
Screen Resolution	1280 x 768	1280 x 1024 (1440 x 900 widescreen)

OCR Processing Workstation Hardware Requirements

Hardware	Minimum	Recommended
CPU	1 GHz	2 GHz or faster
Memory (RAM)	4 GB	8 GB or greater
		Note: Additional RAM may be needed if working with grayscale or color images.
Free Hard Disk Space (total for installation itself and post-installation files)	2 GB	2 GB or greater

Tip: To take advantage of additional memory space when processing large images (for example, blueprints), use the 64-bit version of the Hyland OCR Engine on the Data Capture Server.

Processing Workstation Minimum Hardware Requirements

Hardware	Minimum Requirement
Memory (RAM)	A typical processing station can run on as little as 64 MB in addition to the amount of memory required to run the operating system. OS requirements vary greatly.
Free Hard Disk Space	200 MB (system files and OnBase software)
Screen Resolution	1280 x 768

CD/DVD/Blu-ray Authoring Workstation Hardware Requirements

Hardware	Minimum	Recommended
CPU	1.6 GHz, 2-core	2 GHz or faster, 2-core
Memory (RAM)	• 32-bit OS: 2 GB • 64-bit OS: 4 GB	4 GB or greater
Free Hard Disk Space (total for installation itself and post- installation files)	 CD Authoring: 3 GB DVD Authoring: 8 GB Blu-ray Authoring: 27 GB 	
,	Note: If exporting or publishing, add an additional 1 GB to the appropriate value above for the Export directory structure.	
Screen Resolution	1280 x 768	1280 x 1024 (1440 x 900 widescreen)

Client Scanning Workstation Hardware Requirements

Hardware	Minimum	Recommended
CPU	1 GHz	2 GHz or faster
Memory (RAM)	512 MB	2 GB or greater
Free Hard Disk Space (total for installation itself and post-installation files)	2 GB	2 GB or greater
Screen Resolution	1280 x 768	1280 x 1024 (1440 x 900 widescreen)
Scanner	TWAIN compliant	

Server and Core Services Hardware Requirements

32-Bit Server Hardware Requirements

The following requirements apply to the 32-bit Application Server only.

Server Component	Minimum	Recommended
СРИ	2.4GHz dual-core / dual processor	Intel [®] XEON [™] processor with multiple cores or processors
Memory (RAM)	4 GB	8 GB
	Note: Using the minimum recommended memory may have an adverse effect on performance. Memory might need to be increased to accommodate other application pools or software that is running on the server.	
Free Hard Disk Space (total for installation itself and post-installation files)	2 GB Available disk space should be at least twice the size of the largest file users may upload.	2 GB or greater Available disk space should be at least twice the size of the largest file users may upload.
Network Card	Gigabit Ethernet	Gigabit Ethernet or higher
IIS	Microsoft Internet Information Services 8.0, 8.5, or 10.0	

Web and Application Servers must be dedicated purpose servers; they must not be used as a domain controller, DNS server, non-OnBase Web server, email server, print/database/file server, index server, proxy server, network backup server, jukebox manager, network performance monitor, OnBase Client processing workstation, or Workflow/API OnBase Client broker. Network and disk I/O hardware should be optimized for performance and redundancy. Two network ports can reduce server bottlenecks by using a segmented network for external and internal requests, where external requests are sent to the Web clients and internal requests are sent to the file and database servers. A Gigabit Ethernet connection to the file server and minimal latency connection to the database server are recommended.

Note: The OnBase System Assessment Tool can be used to ensure that your server meets the minimum system requirements for the OnBase Web/Application Server. For more information on this tool, see the **Client Installer** module reference guide.

Microsoft Internet Information Services (IIS)

Microsoft Internet Information Services (IIS) provide the ability to install the OnBase Foundation EP3 Web Server and Application Server on the same machine, but in different virtual directories running different application pools. This maximizes the resources on the server, allowing the Web Server and Application Server to each have their own application pool. When installed this way, both processes run isolated from each other and maximize the use of available memory resources on the server. The Web Server and Application Server can be installed on two separate machines to provide for additional network flexibility and scalability when necessary.

64-Bit Server Hardware Requirements

The following requirements apply to the 64-bit Web and Application Servers only. Differences are noted where applicable.

Server Component	Minimum	Recommended
CPU	2.4GHz dual-core / dual processor	Intel [®] XEON [™] processor with multiple cores or processors
Memory (RAM)	Web Server: 4 GB App Server (64-bit): 8 GB	Web Server: 8 GBApp Server (64-bit): 16 GB
	Note: Using the minimum recommended memory may have an adverse effect on performance.	
Free Hard Disk	2 GB	2 GB or greater
Space (total for installation itself and post-installation files)	Available disk space should be at least twice the size of the largest file users may upload.	Available disk space should be at least twice the size of the largest file users may upload.
Network Card	Gigabit Ethernet	Gigabit Ethernet or higher
IIS	Microsoft Internet Information Services 8.0, 8.5, or 10.0	

Web or Application Servers must be dedicated purpose servers; they must not be used as a domain controller, DNS server, non-OnBase Web server, email server, print/database/file server, index server, proxy server, network backup server, jukebox manager, network performance monitor, OnBase Client processing workstation, or Workflow/API OnBase Client broker. Network and disk I/O hardware should be optimized for performance and redundancy. Two network ports can reduce server bottlenecks by using a segmented network for external and internal requests, where external requests are sent to the Web clients and internal requests are sent to the file and database servers. A Gigabit Ethernet connection to the file server and minimal latency connection to the database server are recommended.

Full-Text Indexing Server for Autonomy IDOL Requirements

The following components of Full-Text Indexing Server for Autonomy IDOL are 64-bit applications and must be installed on a 64-bit server:

- · The Autonomy IDOL Configuration utility;
- · the Autonomy IDOL server;
- · the Hyland Full-Text Indexing Service (IDOL);
- the OnBase OCR engine;
- · the Data Capture Server.

It is a best practice to install these components on the same machine in order to avoid introducing the potential for latency and communication issues between multiple servers. If the components need to be divided between machines, the following components must be kept together on the same machine:

- The Autonomy IDOL server and Autonomy IDOL Configuration utility must be installed on the same machine.
- The OnBase OCR engine and Data Capture Server must be installed on the same machine.

Note: The Hyland Full-Text Indexing Service (indexing service) should not be installed on the same machine as the OnBase Application Server because the indexing service requires considerable system resources and may reduce the performance of machines shared with other services or functionality.

The following table lists the hardware requirements for a single machine that is hosting all of the components.

Server Component	Minimum	Recommended
СРИ	2.4 GHz quad-core	3.2 GHz Intel [®] XEON [™] hex-core

Server Component	Minimum	Recommended
Memory (RAM)	4 GB	12 GB
	Note: Using the minimum recommended memory may have an adverse effect on performance.	
Free Hard Disk	20 GB	40 GB
Space	Note: During processing, Autonomy IDOL requires 20 GB of free disk space. If there is not enough space available, processing stops.	
Network Card	100 MB Ethernet	Gigabit Ethernet

Web and Application Servers must be dedicated purpose servers; not used as a domain controller, DNS server, non-OnBase Web server, e-mail server, print/database/file server, index server, proxy server, network backup server, jukebox manager, network performance monitor, OnBase Client processing workstation, or Workflow/API OnBase Client broker. Network and disk I/O hardware should be optimized for performance and redundancy. Two network ports can reduce server bottlenecks by using a segmented network for external and internal requests, where external requests are sent to the Web clients and internal requests are sent to the file and database servers. A Gigabit Ethernet connection to the file server and minimal latency connection to the database server are recommended.

Hyland Full-Text Server Requirements

The Hyland Full-Text Server must be a dedicated-purpose server. It should not be used as a domain controller, DNS server, web server, application server, email server, print/database/file server, index server, proxy server, network backup server, jukebox manager, network performance monitor, OnBase Client processing workstation, or Workflow/API OnBase Client broker.

Network and disk I/O hardware should be optimized for performance and redundancy. Two network ports can reduce server bottlenecks by using a segmented network for external and internal requests, where external requests are sent to the web clients and internal requests are sent to the file and database servers.

A gigabit ethernet connection to the file server and minimal latency connection to the database server are recommended.

Server Component	Minimum	Recommended
СРИ	2.4 GHz quad-core	3.2 GHz Intel [®] XEON [™] hexcore
Host Machine	Physical or virtual	Physical
Memory (RAM)	4 GB	12 GB
Note: Using the minimum recommended memory may have an adverse effect on performance.		
Free Hard Disk Space	10 GB	40 GB or greater
Note: Available disk space should be at least twice the size of the largest file users may upload.		
Network Card	100 Mb ethernet	Gigabit ethernet or higher
IIS	Microsoft Internet Information Server 8.0, 8.5, or 10.0	

Web Client Hardware Requirements

Web Client Component	Minimum	Recommended
CPU	1 GHz	
Memory (RAM)	1 GB	2 GB or greater
Free Hard Disk Space	 For installing and running the ActiveX Web Client: 200 MB For installing and running the Desktop Host: 400 MB 	
Screen Resolution	1280 x 768	1280 x 1024 (1440 x 900 widescreen)
Email Platform	MAPI 1.1 Compliant Email Client connection and supporting Active Messaging DLLs	

Unity Client Platform Hardware Requirements

Component	Minimum	Recommended
СРИ	1.6 GHz, 2-core	2.4 GHz or faster, 2-core
Memory (RAM)	2 GB	4 GB
Free Hard Disk Space (for installing and running the Unity Client)	800 MB	
Screen Resolution	1280 x 768	1280 x 1024 (1440 x 900 widescreen)
Graphics Card	128 MB	256 MB with hardware acceleration support
Email Platform	Lotus Notes 8.5.x IBM Notes 9.0.x Microsoft Outlook 2016 or 2019 Novell GroupWise 2012 or 2014	
Media Player	Windows Media Player 10	

Note: The OnBase System Assessment Tool can be used to ensure that your workstation meets the minimum system requirements for the OnBase Unity Client. For more information on this tool, see the **Client Installer** module reference guide.

Unity Client Scanning Workstation Hardware Requirements

Hardware	Minimum	Recommended
СРИ	1.6 GHz, 2-core	2.4 GHz or faster, 2-core
Memory (RAM)	4 GB	6 GB
Free Hard Disk Space (total for installation itself and post-installation files)	2 GB	2 GB or greater

Hardware	Minimum	Recommended
Screen Resolution	1280 x 768	1280 x 1024 (1440 x 900 widescreen)
Scanner	TWAIN compliant	

64-Bit Studio Hardware Requirements

The following requirements apply to the 64-bit OnBase Studio only.

For the 32-bit OnBase Studio hardware requirements, see the Unity Client hardware requirements.

Component	Minimum	Recommended
CPU	1.6 GHz, 2-core	2.4 GHz or faster, 2-core
Memory (RAM)	4 GB	8 GB
Free Hard Disk Space (for installing and running the Unity Client)	2 GB	
Screen Resolution	1280 x 768	1280 x 1024 (1440 x 900 widescreen)
Graphics Card	128 MB	256 MB with hardware acceleration support
Email Platform	Lotus Notes 8.5.x IBM Notes 9.0.x Microsoft Outlook 2016 or 2019 Novell GroupWise 2012 or 2014	
Media Player	Windows Media Player 10	

Miscellaneous Requirements

Unity Scheduler Service

Beginning in OnBase 18, an instance of the Unity Scheduler Service must be installed and running to ensure that necessary maintenance tasks are automatically performed on the OnBase system.

When upgrading any OnBase component to version 18 or later, any existing instance of the Unity Scheduler Service from a previous version must also be upgraded to version 18 or later.

For more information on installing and configuring the Unity Scheduler Service, see the **Unity Scheduler** module reference guide.

Third-Party Software Compatibility

OnBase is used in conjunction with a variety of third-party software products. The specific versions of third-party software that are supported are documented in the requirements sections of this manual, which reflect the versions that were required at the time this manual was published.

For up-to-date information, visit the following site:

https://community.hyland.com/technical/third-party-compatibility/third-party-compatibility-list

About Virtual Environments

Hyland Software develops, tests, and supports the OnBase suite of products on specific Operating Systems, not specific hardware configurations. When OnBase is operated in a virtual environment (such as Citrix, VMware, Hyper-V, or Windows Remote Desktop) there may be limitations or subtle differences imposed by the environment. The customer and the virtual environment vendor are responsible for any interactions or issues that arise at the Hardware or Operating System layer as a result of their use of a virtual environment.

When it appears that a performance-related issue in OnBase is either caused by (or is unique to) the virtual environment, organizations may be asked to validate that the issue occurs in a non-virtual environment. Hyland Software will make this request if there is reason to believe that the virtual environment is a contributing factor to the issue.

Each OnBase site is unique. Hyland Software depends on the customers who deploy OnBase in virtual environments to do so only after careful design and adequate planning (that takes into account the workloads of your organization), and in accordance with recommendations provided by the virtual environment's vendor. As with any implementation, Hyland Software strongly recommends that any customer deploying the OnBase solution in a virtual environment thoroughly test the solution before putting it into production.

For information about using OnBase in a Citrix and Microsoft Windows Remote Desktop environment, please see the Citrix and Microsoft Windows Remote Desktop Environment Deployment Guide, available on the Hyland Community (https://community.hyland.com).

64-Bit Support Statement

The OnBase suite of products is tested on 64-bit systems and is capable of being deployed on 64-bit systems using the Windows 32-bit on Windows 64-bit Emulator (WOW64) layer. However, OnBase modules that integrate with third-party applications may not be able to be used with the 64-bit versions of these applications. For these modules, only the 32-bit versions of these third-party applications are currently supported by the OnBase integrations. Consult the module-specific requirements section in each module reference guide for complete requirements details.

Supported database versions that are deployed on a 64-bit database server are also supported. For more information, contact your solution provider.

Windows User Account Control Statement

Hyland Software is dedicated to ensuring that OnBase is compatible with Windows User Account Control (UAC). UAC is a feature of Windows operating systems that was introduced with Windows Vista. It limits the ability of standard users to make global system changes to a workstation and prevents malicious software from making unauthorized changes to protected areas.

For details on UAC, refer to your Microsoft support information or see http://technet.microsoft.com/en-us/library/cc709691(WS.10).aspx.

You may encounter UAC in OnBase when:

- Installing or uninstalling OnBase, OnBase modules, or OnBase ActiveX controls.
- Copying, moving, or saving files to the Program Files directory, Windows directory, or another protected location.
- · Modifying system-wide settings, such as the registry.
- Re-indexing a document or opening a scanned batch using published Internet Explorer from a Remote Desktop Server.

If Windows UAC is enabled, the above operations may prompt for administrator privileges or credentials, even if an administrator is currently logged on.

Modifying Configuration Files

When UAC is enabled, administrators may be unable to modify Web.config or other *.config files. To address this issue, the administrator should open a text editor (such as Notepad) by right-clicking it and selecting **Run as administrator**. The administrator can then open the *.config file from within the text editor. Because the text editor is running with administrator privileges, the configuration file can be modified and saved using that application.

Data Execution Prevention (DEP)

Data Execution Prevention, or DEP, is a Windows feature that prevents execution of code from places where it should not be executed. Two kinds of DEP may be present on any system running any modern Windows client or server operating system: DEP software and hardware-based DEP. Each type of DEP prevents a different type of undesired code execution. By default, DEP software is contained in all modern Windows client and server operating systems. Hardware-based DEP, or computer-hardware enforced protection, requires a processor that will support hardware-based DEP. Processors that support hardware-based DEP do so through a set of instructions on the processor that implement the hardware protection. Hardware-based DEP is only used in Windows when such a processor is present.

If there is an issue with OnBase as a result of DEP, make sure an exception for OnBase has been created in your DEP settings.

Determining DEP Settings

The following instructions will help you determine whether DEP settings need to be adjusted on your system:

- 1. Log on to your operating system with administrator rights.
- 2. Open the Control Panel and select **System**. The **System** window is displayed.
- Click Advanced system settings in the sidebar. The System Properties dialog box is displayed.
- 4. Select the Advanced tab.
- 5. Select the **Settings** button in the **Performance** section. The **Performance Options** dialog box is displayed.
- 6. Select the Data Execution Prevention tab.
 - When configuring DEP, two options are present to choose from: Turn on DEP for essential Windows programs and services only and Turn on DEP for all programs and services except those I select. The first option is selected by default for Windows client operating systems. The second option is selected by default for Windows server operating systems. When DEP is only turned on for essential Windows programs and services, OnBase will perform normally. However, when Turn on DEP for all programs and services except those I select has been chosen, and hardware-based DEP is enabled, exceptions need to be configured to exempt OnBase from DEP.

Note: Text at the bottom of the **Data Execution Prevention** tab will indicate whether hardware-based DEP is supported on your system.

Configuring Exceptions to DEP Settings

To configure exceptions to DEP settings:

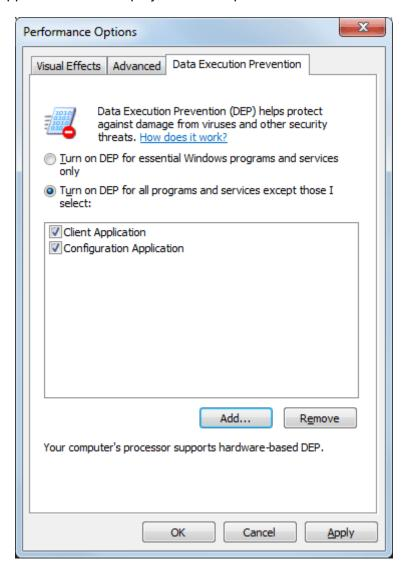
1. In the Data Execution Prevention tab, the Turn on DEP for all programs and services except those I select option should be already selected.

Caution: Do NOT select this option if it is not already selected. Selecting this option enables a higher DEP security level, which could potentially cause issues with other applications on your system.

- 2. Click Add...
- 3. Browse out to the location of your OnBase Configuration and/or Client executable files. Click **Open**.

Note: The location of the executables must be full paths.

4. Selected applications will display in the exceptions list.



If you continue to experience problems, consult your service provider.

Overview

The following sections outline requirements information specific to ACH Generator in OnBase Foundation EP3. For general requirements information that applies to both ACH Generator and other modules, see the appropriate sections in General Requirements Considerations on page 1.

Database Requirements

See Database Requirements on page 6.

Operating System Requirements

See the following sections for more information on the operating system requirements for ACH Generator:

- For information on the supported desktop operating systems, see the **OnBase Client** table column in Supported Desktop Operating Systems on page 9.
- For information on the Microsoft .NET Framework requirements, see Microsoft .NET Framework Requirements on page 9.
- For information on the Microsoft Visual C++ requirements, see Microsoft Visual C++ Requirements on page 10.

Hardware Requirements

See Processing Workstation Minimum Hardware Requirements on page 14.

Additional Requirements Considerations

See Data Execution Prevention (DEP) on page 25.

Overview

The following sections outline requirements information specific to Advanced Capture in OnBase Foundation EP3. For general requirements information that applies to both Advanced Capture and other modules, see the appropriate sections in General Requirements Considerations on page 1.

Database Requirements

See Database Requirements on page 6.

Operating System Requirements

See the following sections for more information on the operating system requirements for Advanced Capture:

- For information on the supported desktop operating systems, see the appropriate table column for the interface you are using (for example, OnBase Client, Web Client, or Unity Client) in Supported Desktop Operating Systems on page 9.
- For information on the Microsoft .NET Framework requirements, see Microsoft .NET Framework Requirements on page 9.
- For information on the Microsoft Visual C++ requirements, see Microsoft Visual C++ Requirements on page 10.

Hardware Requirements

See OCR Processing Workstation Hardware Requirements on page 13.

Overview

The following sections outline requirements information specific to Agenda in OnBase Foundation EP3. For general requirements information that applies to both Agenda and other modules, see the appropriate sections in General Requirements Considerations on page 1.

Database Requirements

See Database Requirements on page 6.

Operating System Requirements

See the following sections for more information on the operating system requirements for Agenda:

- For information on the supported desktop operating systems, see the appropriate table column for the interface you are using (for example, OnBase Client, Web Client, or Unity Client) in Supported Desktop Operating Systems on page 9.
- For information on the Microsoft .NET Framework requirements, see Microsoft .NET Framework Requirements on page 9.
- For information on the Microsoft Visual C++ requirements, see Microsoft Visual C++ Requirements on page 10.

Hardware Requirements

See 32-Bit Server Hardware Requirements on page 16 for more information.

Agenda Client Hardware and Browser Requirements

Component	Minimum	Recommended
CPU	1.6 GHz dual-core	2.4 GHz dual-core
Memory (RAM)	2 GB	4 GB
Free Hard Disk Space (for installing and running the Unity Client)	450 MB	

Component	Minimum	Recommended	
Screen Resolution	1024 x 768 (1280 x 800)	1280 x 1024 (1440 x 900	
	Note: Using a lower resolution may result in a loss of functionality.	widescreen)	
Graphics Card	128 MB	256 MB with hardware acceleration support	
Web Browser	Microsoft Internet Explorer 11.0	Because some versions of Internet Explorer are not supported on all operating systems supported by OnBase, Windows 8.1: IE 11 is recommended.	
Email Platform	Lotus Notes 8.0.2 or 8.5 IBM Notes 9 Microsoft Outlook 2013 Novell GroupWise 8 or 12		
	Note: When sending messages with Novell GroupWise, Plain Text is the only format available.		
Media Player	Windows Media Player 10		

Agenda Online Web Site Hardware and Browser Requirements

To run the Agenda Online public-facing Web site, a user's workstation must meet the following requirements:

Agenda Online Component	Minimum	Recommended
СРИ	1 GHz	
Memory (RAM)	1 GB	2 GB or greater
Free Hard Disk Space	200 MB	

Agenda Online Component	Minimum	Recommended
Screen Resolution	1024 x 768 (1280 x 800)	1920 x 1080
	Note: Using a lower resolution may result in a loss of functionality.	
Web Browser	 Internet Explorer 11.0 Firefox[®]: no specific version 	Because some versions of Internet Explorer are not supported on all operating systems supported by OnBase, Windows 8.1: IE 11 is recommended.
	Note: The JWPlayer is not supported in the Android version of Firefox.	
	Chrome: no specific versionSafari 7.0	
	Note: Microsoft ASP.NET MVC 4 is required for Agenda Online to function.	
<u>I</u>		

The following sections outline requirements information specific to Agenda Media in OnBase Foundation EP3. For general requirements information that applies to both Agenda Media and other modules, see the appropriate sections in General Requirements Considerations on page 1.

Database Requirements

See Database Requirements on page 6.

Operating System Requirements

See the following sections for more information on the operating system requirements for Agenda Media:

- For information on the supported desktop operating systems, see the appropriate table column for the interface you are using (for example, OnBase Client, Web Client, or Unity Client) in Supported Desktop Operating Systems on page 9.
- For information on the Microsoft .NET Framework requirements, see Microsoft .NET Framework Requirements on page 9.
- For information on the Microsoft Visual C++ requirements, see Microsoft Visual C++ Requirements on page 10.

Media Publisher Hardware Requirements

The following table lists the requirements to run Agenda Media:

Agenda Online Component	Minimum
CPU	Dual quad-core or a single hex-core, 3.00 GHz or better
Network	1Gbps Ethernet
Memory (RAM)	8 GB
Disk	 Redundant disk configuration 100 MB free for installation Sufficient space for recording to disk.

Note: Ensure that the hardware on which the media is stored uses SSD hard drives. This optimizes the write speed during the recording of media.

Media Storage Requirements

OnBase Disk Groups provide long term storage for media files. Media files may be measured in gigabyte sizes. As the stream bit rate increases, the physical storage requirements also increase. For example, board and council meetings can run up to 8 or more hours, with file sizes ranging from 500MB to between 1 - 10 Gigabytes.

Note: If your OnBase database was installed and configured with a version of OnBase prior to version 13, you may not have support for storing files larger than 2GB. With version 13, OnBase implemented support of 64-bit database integer values for tracking of file sizes greater than 2GB. Please contact your first line of support to determine if your OnBase database will support large file storage.

The following table provides estimated calculations of file sizes based on the length and quality of the video.

Average Bitrate kb/ Sec	Video Bitrate kb/Sec	Audio Bitrate kb/Sec	Average Bitrate MB/Sec	File Size GB/Hour	Hard Drive Hours/TB
500	404	96	0.06	0.21	4,772
1000	872	128	0.12	0.43	2,386

The following sections outline requirements information specific to Agenda Voting in OnBase Foundation EP3. For general requirements information that applies to both Agenda Voting and other modules, see the appropriate sections in General Requirements Considerations on page 1.

Database Requirements

See Database Requirements on page 6.

Operating System Requirements

See the following sections for more information on the operating system requirements for Agenda Voting:

- For information on the supported desktop operating systems, see the appropriate table column for the interface you are using (for example, OnBase Client, Web Client, or Unity Client) in Supported Desktop Operating Systems on page 9.
- For information on the Microsoft .NET Framework requirements, see Microsoft .NET Framework Requirements on page 9.
- For information on the Microsoft Visual C++ requirements, see Microsoft Visual C++ Requirements on page 10.

Web Browser Requirements

For more information on Web Browser requirements for Agenda Voting, see Web Browser Requirements on page 12.

The following sections outline requirements information specific to AFP Input Filter in OnBase Foundation EP3. For general requirements information that applies to both AFP Input Filter and other modules, see the appropriate sections in General Requirements Considerations on page 1.

Database Requirements

See Database Requirements on page 6.

Operating System Requirements

See the following sections for more information on the operating system requirements for AFP Input Filter:

- For information on the supported desktop operating systems, see the appropriate table column for the interface you are using (for example, OnBase Client, Web Client, or Unity Client) in Supported Desktop Operating Systems on page 9.
- For information on the Microsoft .NET Framework requirements, see Microsoft .NET Framework Requirements on page 9.
- For information on the Microsoft Visual C++ requirements, see Microsoft Visual C++ Requirements on page 10.

Hardware Requirements

See the following sections for more information on the hardware requirements for AFP Input Filter:

- If you are setting up a dedicated processing workstation, see Processing Workstation Minimum Hardware Requirements on page 14.
- If you are using AFP Input Filter with the OnBase Client, see Client Retrieval Workstation Hardware Requirements on page 13.

The following sections outline requirements information specific to Application Enabler in OnBase Foundation EP3. For general requirements information that applies to both Application Enabler and other modules, see the appropriate sections in General Requirements Considerations on page 1.

Database Requirements

See the following sections for more information on the database requirements for Application Enabler:

- For information on supported databases, see Databases Supported on page 6.
- For information on database and file servers, see Database/File Servers on page 8.
- For information on database client and server version compatibility, see Database Client / Server Version Compatibility on page 8.

Operating System Requirements

See the following sections for more information on the operating system requirements for Application Enabler:

- For information on the supported desktop operating systems, see the **Unity Client** table column in Supported Desktop Operating Systems on page 9.
- For information on the Microsoft .NET Framework requirements, see Microsoft .NET Framework Requirements on page 9.

Web Browser Requirements

See Unity Client Browser Requirements on page 13 for information on Unity Client web browser requirements.

Hardware Requirements

See Unity Client Platform Hardware Requirements on page 21 for information on Unity Client hardware requirements.

Application Enabler User Account Control Statement

Application Enabler is supported when Windows UAC is enabled. However, to use Application Enabler when Windows UAC is enabled, your enabled third-party applications are required to be running at the same UAC level as Application Enabler. If you are enabling an HTML-based application, Internet Explorer's **Enable Protected Mode** option cannot be selected. When this option is not selected, Internet Explorer runs at the default UAC level, which is also the same level as Application Enabler.

Load Balancing

This module supports load balancing across multiple Web Servers and Application Servers. Load balancers must support either IP-based or cookie-based load balancing (also referred to as layer-3, layer-4, and layer-7 load balancing). Load balancers also must be configured to use persistent session (or sticky session) load balancing. For information about configuring your load balancer, refer to its documentation. For information about configuring OnBase modules for load balancing, refer to the Web Server module reference guide.

In Application Enabler, the following contexts are supported only with IP-based load balancing:

- AE FolderPop
- · Application Enabler Retrieve Deficiencies
- · Application Enabler Patient Window

Other Application Enabler contexts are supported with both cookie-based and IP-based load balancing.

Application Enabler and Data Execution Prevention (DEP)

Data Execution Prevention, or DEP, is a Windows feature that prevents execution of code from places where it should not be executed. DEP is a feature of Windows operating systems that was introduced with Windows Server 2003 SP1 and Windows XP SP2.

When DEP is enabled, add the **AEConfig.exe** and **Obunity.exe** files to the DEP Whitelist in order to create the font database necessary to use Application Enabler's OCR functionality. If you are using Application Enabler's OCR functionality, disable DEP or configure DEP with the **Turn on DEP for all programs and services except those I select** radio button selected. Add the **AEConfig.exe** and **Obunity.exe** files to the subsequent list.

Line-of-Business Application Requirements

Application Enabler should be run under the same Windows user account as the line-of-business application. When Application Enabler and the line-of-business application are running under two different Windows user accounts, Application Enabler will not function.

Note: Application Enabler OCR functionality cannot be used when **ClearType** is selected from the **Use the following method to smooth edges of screen fonts** drop-down list in Windows display settings. For this reason, whenever you use Application Enabler OCR functionality, Application Enabler automatically disables this setting. Application Enabler does not re-enable this setting. For information on enabling this setting, see the Windows help files.

Windows Applications

- Applications must use ActiveX® Edit controls that communicate to the Windows API.
- · Controls must be active.
- Applications must use the Windows API.

Text-Based Applications

- Applications must use standard copy-to-clipboard functionality.
- Keyword Values must always be in the same position on the screen.
- · Applications must use the Windows API.

HTML-Based Applications

- HTML Applications must use HTML code.
- · The data must be in either a tag value pair or in a non-nested table format.
- · Hidden values can be seen as long as they adhere to the above requirements.
- Values can not be generated by most scripts or applets.
- The application must be running in a web browser supported by OnBase. To enable applications using the Firefox or Opera browsers, configure the application as a Smart-Screen application. Other web browsers can only be used if Silverlight or WPF applications are embedded inside of the host browser. To enable these types of applications, configure the application as a Smart-Screen application. For more information on Smart-Screen configuration, see the section on enabling Smart-Screen applications in the Application Enabler module reference guide.

Java-Based Applications

In order to enable Java-based applications, Java Access Bridge and Java Virtual Machine must be installed. These two must be compatible with each other. Consult Oracle's compatibility documentation for more information.

The following versions of Java Access Bridge are supported:

Java Access Bridge Version	Important Notes
1.0.2	
1.2	
2.0.1	Java Access Bridge 2.0.1 is recommended for any client machines (32-bit only) on which the Java application is running under Java Runtime Engine 1.5 or earlier. The compatibility for Java Access Bridge 2.0.1 is available at: http://www.oracle.com/technetwork/java/javase/documentation/compatibility-137109.html
2.0.2	Java Access Bridge 2.0.2 is required on any 64-bit client machines. It only supports Java Runtime Engine 1.5, 1.6, and 1.7.
2.0.3	Java Access Bridge 2.0.3 is included with Java Runtime Engine 1.7u6 (JRE 7u6) and later. By default, Java Access Bridge is not enabled. To enable Java Access Bridge in this situation, refer to Oracle's instructions available at: http://docs.oracle.com/javase/7/docs/technotes/guides/access/enable_and_test.html
2.0.4	Java Access Bridge 2.0.4 is included with Java Runtime Engine 1.8u11 (JRE 8u11) and later. By default, Java Access Bridge is not enabled. To enable Java Access Bridge in this situation, refer to Oracle's instructions available at: http://docs.oracle.com/javase/8/docs/technotes/guides/access/enable_and_test.html

The following Java Virtual Machine versions are supported: JDK 1.1.8 and higher.

Dynamics GP Applications

• Dynamics GP 9.0 or greater must be installed.

The following sections outline requirements information specific to the Application Server in OnBase Foundation EP3. For general requirements information that applies to both the Application Server and other modules, see the appropriate sections in General Requirements Considerations on page 1.

Note: Unless otherwise noted, the following requirements apply to both the 32-bit and 64-bit versions of the Application Server.

Database Requirements

See Database Requirements on page 6.

Operating System Requirements

See the following sections for more information on operating system requirements for the Application Server:

- For information on supported server operating systems, see Supported Desktop Operating Systems on page 9.
- For information on the Microsoft .NET Framework requirements, see Microsoft .NET Framework Requirements on page 9.
- For information on the Microsoft Visual C++ requirements, see Microsoft Visual C++ Requirements on page 10.

Web Browser Requirements

See Server Browser Requirements on page 13.

Hardware Requirements

See the following sections for more information on the hardware requirements for the Application Server:

- For 32-bit Application Server hardware requirements, see 32-Bit Server Hardware Requirements on page 16.
- For 64-bit Application Server hardware requirements, see 64-Bit Server Hardware Requirements on page 17.

Miscellaneous Requirements

See the following sections for general statements on these miscellaneous requirements for the Application Server:

- Third-Party Software Compatibility on page 23
- · About Virtual Environments on page 23
- 64-Bit Support Statement on page 24
- Windows User Account Control Statement on page 24

Hyland Software - Microsoft Windows Updates

The developers of OnBase are dedicated to ensuring the regular cumulative updates released by Microsoft[®] are compatible with OnBase. The R&D Department of Hyland Software regularly evaluates the cumulative fixes released and labeled as Critical or Important by Microsoft. The details of the update provided by Microsoft are reviewed for interaction with OnBase, and the update is installed when appropriate for testing its compatibility with OnBase. If you have questions regarding a specific Microsoft cumulative update and its compatibility with OnBase, please contact your support provider.

Windows 10 Updates

For Windows 10 updates, Microsoft has introduced a new release cadence called the Semi Annual Channel (SAC). The SAC reduces the security patch and support cycle for versions of Windows 10 to 30 months. Hyland Software does not expect to encounter incompatibilities with Windows 10 updates, and it does not plan to change its process for the continued release and support of new versions of OnBase because of the new Microsoft SAC cadence. In the unlikely event that a future Windows 10 update introduces an incompatibility that prevents OnBase from operating as designed, Hyland will make commercially reasonable attempts to address the incompatibility in the latest release and the prior release. If an issue is determined to be related to an incompatible version of Windows 10, you may be required to upgrade to the current OnBase release to resolve the issue and maintain compatibility with Windows 10.

Notes on Dedicated Server Hardware

Hyland Software specifies that OnBase Web and Applications Servers be installed on server machines that are dedicated to that sole purpose. We do not support Application Server installations that place other applications, servers, or services on the same physical device.

Web and Application Servers must be dedicated purpose servers; they must not be used as a domain controller, DNS server, non-OnBase Web server, email server, print/database/file server, index server, proxy server, network backup server, jukebox manager, network performance monitor, OnBase Client processing workstation, or Workflow/API OnBase Client broker. Network and disk I/O hardware should be optimized for performance and redundancy. Two network ports can reduce server bottlenecks by using a segmented network for external and internal requests, where external requests are sent to the Web clients and internal requests are sent to the file and database servers. A Gigabit Ethernet connection to the file server and minimal latency connection to the database server are recommended.

The OnBase Application Server, combined with the OnBase Web Server, delivers both static and dynamic content utilizing Microsoft Internet Information Services and Microsoft ASP.NET technology. When both the OnBase Web Server and the OnBase Application Server reside on the same Microsoft Windows Server, high utilization may be seen during peak times. Retrieving search results lists in XML, rendering document images, executing text searches, and various retrieval-related queries place great demand on the Windows Server's hardware, especially the CPU(s) and I/O systems. The server is further loaded down when Microsoft IIS itself is required to perform HTTPS connection services on all content being served to attached browsers through HTTPS connections.

Workflow timers and OnBase processing, both manual and scheduled, should be run on separate servers or workstations. Due to the nature of IIS and how the Web Server utilizes memory, running these processes on the same machine can consume memory, bandwidth, and CPU resources at critical times when users or customers may be accessing the server. The risk of restarting IIS or rebooting the machine must also be kept to a minimum because either of these actions will cause connected users to lose their sessions and possibly lead to data loss.

With all these processing-intensive demands, it is imperative that dedicated server hardware be deployed for each OnBase installation. This will maximize performance, reliability, and maintainability.

Notes on Unicode Support

While multiple groups of languages (i.e., as defined by Windows code pages) can be accessed in a single Unicode database, only one group of languages is supported on a single Application Server.

ARCHIVE SERVICES FOR MICROSOFT SHAREPOINT

Overview

The following sections outline requirements information specific to Archive Services for Microsoft SharePoint in OnBase Foundation EP3. For general requirements information that applies to both Archive Services for Microsoft SharePoint and other modules, see the appropriate sections in General Requirements Considerations on page 1.

Database Requirements

See the following sections for more information on the database requirements for Archive Services for Microsoft SharePoint:

- For information on supported databases, see Databases Supported on page 6.
- For information on database and file servers, see Database/File Servers on page 8.

Operating System Requirements

See the following sections for more information on the operating system requirements for Archive Services for Microsoft SharePoint:

- For information on the supported desktop operating systems, see the Web/
 Application Server table column and the Web Client table column in Supported Desktop Operating Systems on page 9.
- For information on the Microsoft .NET Framework requirements, see Microsoft .NET Framework Requirements on page 9.

Note: The required version of .NET must be installed on the SharePoint server.

• For information on the Microsoft Visual C++ requirements for the Web Server, see Server C++ Requirements on page 10.

Web Browser Requirements

See the following sections for more information on the web browser requirements for Archive Services for Microsoft SharePoint:

- For information on Web Client browser requirements, see Web Client Browser Requirements on page 12.
- For information on Web Server browser requirements, see Server Browser Requirements on page 13.

Hardware Requirements

See the following sections for more information on the hardware requirements for Archive Services for Microsoft SharePoint:

- For information on 64-bit hardware requirements, see 64-Bit Server Hardware Requirements on page 17.
- For information on Web Client hardware requirements, see Web Client Hardware Requirements on page 20.

Third-Party Requirements

To use Archive Services for Microsoft SharePoint, you must have one of the following:

- · Microsoft SharePoint Foundation 2013
- · Microsoft SharePoint Server 2013
- Microsoft SharePoint Server 2016

The following sections outline requirements information specific to the various methods used for authentication with OnBase Foundation EP3. For requirements information that applies to OnBase in general and other modules, see General Requirements Considerations on page 1.

Active Directory and LDAP Authentication

The following additional requirements must be met when using Active Directory and LDAP authentication.

Extended Character Sets

Certain characters in some locales are not stored correctly in an ANSI database and can prevent user logins if the user account names or passwords contain the unsupported characters.

In order to use Active Directory or LDAP authentication in OnBase environments that include any workstations set to a locale that uses an extended character set (for example, the dotted capital I and dotless lower case I in Turkish and Azeri locales), the OnBase database should be a Unicode collation.

LDAP Directory Service

For LDAP authentication, the directory service software must be compatible with LDAP version 3.

Active Directory Federation Services (AD FS)

The following certificates are used by OnBase or AD FS to complete authentication. Make sure you have the required certificates before attempting configuration.

- AD FS SSL: The SSL certificate used by IIS on the AD FS server to encrypt traffic. It is required. The private key resides on the AD FS server, and the OnBase Web Server and the client machine must trust the issuer (ROOT CA) of the certificate.
- Token Encryption: The certificate used by AD FS to encrypt the token sent to the client. It is not required but it is recommended.
- **Token Signing:** The certificate used by AD FS to sign SAML tokens. It is required. The the public key resides on the OnBase Web Server.

- **Request Signing:** The certificate used by OnBase to sign the request sent to the AD FS server. It is not required but it is recommended.
- Web Server SSL: The SSL certificate used by IIS on the OnBase Web Server to encrypt traffic. It is required. The private key resides on the OnBase Web Server, and the AD FS server and the client machine must trust the issuer (ROOT CA) of the certificate.

Note: OnBase using AD FS authentication does not support CNG (Cryptographic Next Generation) certificates.

All certificates should be in the local computer account. If the OnBase Application Server is on a different machine from the OnBase Web Server, the certificates on both servers must match.

All private keys should be stored in the Local Computer\Personal certificate store. Private keys in that store should have a matching public key stored in either the Local Computer\Trusted Root Certification Authorities or Local Computer\Trusted People certificate stores. All other public keys should be stored in the Local Computer\Trusted People certificate store.

The Application Pool Identity account or impersonation account configured for the servers requires **Read** access to the certificates.

Certificate thumbprints are used to correctly identify the certificate to use for communication. The thumbprint value can be found in the certificate manager.

Integration for Single Sign-On

The OnBase Entrust Single Sign-On provider targets Microsoft .NET Framework version 3.5. This may be different from the .NET requirements of other areas of your overall OnBase solution.

Single Sign-On for PeopleSoft Enterprise

The following additional requirements must be met to configure and use Single Sign-On for PeopleSoft Enterprise:

- PeopleTools version 8.48 or higher.
- The PRTL_SS_CI PeopleSoft API component interface.
- The OnBase Integration for Single Sign-On must be installed on the OnBase web server.

Note: In order for an OnBase user to be automatically logged in to OnBase using single sign-on when OnBase is accessed through a PeopleSoft page, that user's OnBase user name must match exactly that user's PeopleSoft user ID. The user's passwords do not have to match.

AUTHORING, EXPORT, AND PUBLISHING

Overview

The following sections outline requirements information specific to Authoring, Export, and Publishing in OnBase Foundation EP3. For general requirements information that applies to both Authoring, Export, and Publishing and other modules, see the appropriate sections in General Requirements Considerations on page 1.

Database Requirements

See Database Requirements on page 6.

Export/Publishing Transfer Databases Supported

Note: Export jobs require equivalent storage capacities for the OnBase and transfer databases. For instance, an OnBase database that supports 64-bit integer fields can only export to a transfer database that also supports 64-bit integer fields; it cannot export to a transfer database that only supports 32-bit integer fields.

The following transfer databases are supported for export/publishing jobs.

· Microsoft SQL Server 2012 Express Edition

Unicode Transfer Databases Supported

Only Microsoft SQL Server 2012 Express Edition is supported for a Unicode system.

Operating System Requirements

See the following sections for more information on operating system requirements for Authoring, Export, and Publishing:

- For information on supported server operating systems, see Supported Desktop Operating Systems on page 9.
- For information on the Microsoft .NET Framework requirements, see Microsoft .NET Framework Requirements on page 9.
- For information on the Microsoft Visual C++ requirements, see Microsoft Visual C++ Requirements on page 10.

Hardware Requirements

See CD/DVD/Blu-ray Authoring Workstation Hardware Requirements on page 14.

CD, DVD, and Blu-ray Requirements

A CD, DVD, or Blu-ray (BD-R) writer is required for the workstation performing the disc writing, along with the PX (Primo) SDK package from Sonic Solutions, which is included with this module or is available from you first line of support.

Note: Blu-ray writing requires PX (Primo) SDK package version **4.16.15.0** or greater, available from your first line of support. The **BD-R Media** option is not available in **CD Setup** if the PX (Primo) SDK package installed is not a compatible version.

OnBase supports disc drives that support the Sonic Record Engine (PX Engine) software by Sonic Solutions.

The PX Engine includes Sonic's SilentSelect technology, which allows it to support new disc drives without requiring an updated driver or software release from Sonic Solutions. With SilentSelect technology most modern disc drives should be supported, but all devices should be tested before including them as part of your overall solution.

Rimage PC for Automated Jobs

If you are performing automated jobs, a Rimage Unit is required for the authoring workstation, along with the Rimage writing software. The PC that Rimage is installed onto can be either of the following, depending on the anticipated workload:

- Low-End PC for normal production volumes
- High-End PC for high-volume production

The following sections outline requirements information specific to AutoFill Keyword Sets in OnBase Foundation EP3. For general requirements information that applies to both AutoFill Keyword Sets and other modules, see the appropriate sections in General Requirements Considerations on page 1.

Database Requirements

See the following sections for more information on the database requirements for AutoFill Keyword Sets:

- For information on supported databases, see Databases Supported on page 6.
- For information on database and file servers, see Database/File Servers on page 8.
- For information on database client and server version compatibility, see Database Client / Server Version Compatibility on page 8.

Operating System Requirements

See the following sections for more information on the operating system requirements for AutoFill Keyword Sets:

- For information on the supported desktop operating systems, see the appropriate table column for the interface you are using (for example, OnBase Client, Web Client, or Unity Client) in Supported Desktop Operating Systems on page 9.
- For information on the Microsoft .NET Framework requirements, see Microsoft .NET Framework Requirements on page 9.
- For information on the Microsoft Visual C++ requirements, see Microsoft Visual C++ Requirements on page 10.

Hardware Requirements

See the following sections for more information on the hardware requirements for AutoFill Keyword Sets:

- If you are using AutoFill Keyword Sets with the OnBase Client, see Client Retrieval Workstation Hardware Requirements on page 13.
- If you are setting up a dedicated processing workstation, see Processing Workstation Minimum Hardware Requirements on page 14.

The following sections outline requirements information specific to Automated Redaction in OnBase Foundation EP3. For general requirements information that applies to both Automated Redaction and other modules, see the appropriate sections in General Requirements Considerations on page 1.

Database Requirements

See Database Requirements on page 6.

Operating System Requirements

See the following sections for more information on the operating system requirements for Automated Redaction:

- For information on the supported desktop operating systems, see the appropriate table column for the interface you are using (for example, OnBase Client, Web Client, or Unity Client) in Supported Desktop Operating Systems on page 9.
- For information on the Microsoft .NET Framework requirements, see Microsoft .NET Framework Requirements on page 9.
- For information on the Microsoft Visual C++ requirements, see Microsoft Visual C++ Requirements on page 10.

Hardware Requirements

See OCR Processing Workstation Hardware Requirements on page 13.

The following sections outline requirements information specific to the Bar Code Generator in OnBase Foundation EP3. For general requirements information that applies to both the Bar Code Generator and other modules, see the appropriate sections in General Requirements Considerations on page 1.

Database Requirements

See Database Requirements on page 6.

Operating System Requirements

See the following sections for more information on the operating system requirements for the Bar Code Generator:

- For information on the supported desktop operating systems, see the **Web/ Application Server** table column in Supported Desktop Operating Systems on page 9.
- For information on the Microsoft .NET Framework requirements, see Microsoft .NET Framework Requirements on page 9.
- For information on the Microsoft Visual C++ requirements, see Server C++ Requirements on page 10.

Hardware Requirements

See Web Client Hardware Requirements on page 20.

The following sections outline requirements information specific to Bar Code Processing in OnBase Foundation EP3. For general requirements information that applies to both Bar Code Processing and other modules, see the appropriate sections in General Requirements Considerations on page 1.

Database Requirements

See Database Requirements on page 6.

Operating System Requirements

See the following sections for more information on the operating system requirements for Bar Code Processing:

- For information on the supported desktop operating systems, see the appropriate table column for the interface you are using to perform bar code processing (for example, OnBase Client, Web Client, or Unity Client) in Supported Desktop Operating Systems on page 9.
- For information on the Microsoft Visual C++ requirements, see Microsoft Visual C++ Requirements on page 10.

Microsoft .NET Framework Requirements

OnBase requires Microsoft .NET Framework 4.7.2 or later. The .NET Framework can be obtained from the Microsoft Download Center at http://www.microsoft.com/downloads.

When processing bar codes via the Bar Code Recognition Server, .NET Framework 2.x is also required.

Hardware Requirements

See Processing Workstation Minimum Hardware Requirements on page 14.

Additional Processing Requirements

To use Bar Code Processing, you must have one of the following:

- The Hyland Bar Code Recognition software.
- Kofax Image controls or Kofax Software Virtual ReScan (SVRS) with the Adrenaline Image Processing Engine (AIPE).
 - Adrenaline Software. The Adrenaline Image Processing Engine software can be purchased separately (without the purchase of a Kofax SCSI board). When software performs the image processing, processing speeds are slower than those performed by Kofax hardware.
 - Kofax Adrenaline 650i, 850, or 1700 accelerator board. If using hardware, the SCSI card performs image processing, resulting in faster image processing. The Adrenaline Capture Engine software is delivered with your Adrenaline accelerator board.
- A Fujitsu PaperStream IP-compliant scanner with associated drivers.

The following sections outline requirements information specific to Batch OCR in OnBase Foundation EP3. For general requirements information that applies to both Batch OCR and other modules, see the appropriate sections in General Requirements Considerations on page 1.

Database Requirements

See Database Requirements on page 6.

Operating System Requirements

See the following sections for more information on the operating system requirements for Document Imaging:

- For information on the supported desktop operating systems, see the appropriate table column for the interface you are using (for example, OnBase Client, Web Client, or Unity Client) in Supported Desktop Operating Systems on page 9.
- For information on the Microsoft .NET Framework requirements, see Microsoft .NET Framework Requirements on page 9.
- For information on the Microsoft Visual C++ requirements, see Microsoft Visual C++ Requirements on page 10.

Hardware Requirements

See OCR Processing Workstation Hardware Requirements on page 13.

Third-Party Software Requirements

To use the **Image Processing** option when configuring a scan format, install and configure Kofax Image Controls or Kofax Software Virtual ReScan (SVRS) with the Adrenaline Image Processing Engine (AIPE).

Note: See the **Document Imaging** module reference guide for detailed instructions on installing and configuring Kofax scanning environments.

BRANCH CAPTURE CHECK PROCESSOR

Overview

The following sections outline requirements information specific to Branch Capture Check Processor (Branch Capture) in OnBase Foundation EP3. For general requirements information that applies to both Branch Capture and other modules, see the appropriate sections in General Requirements Considerations on page 1.

Database Requirements

See Database Requirements on page 6.

Operating System Requirements

See the following sections for more information on the operating system requirements for Branch Capture:

- For information on the supported desktop operating systems, see the **OnBase Client** table column in Supported Desktop Operating Systems on page 9.
- For information on the Microsoft .NET Framework requirements, see Microsoft .NET Framework Requirements on page 9.

Microsoft Visual C++ Requirements

One or more versions of the Microsoft Visual C++ Redistributable Package are required. If not already present on your system, the required packages are installed when the **setup.exe** installer is used to install this module.

Workstations running Branch Capture require the following:

- Microsoft Visual C++ 2008 Redistributable Package (x86)
- Microsoft Visual C++ 2019 Redistributable Package (x86)

Hardware Requirements

See the following sections for more information on the hardware requirements for Branch Capture:

- For information on the hardware requirements for retrieving documents in the OnBase Client, see Client Retrieval Workstation Hardware Requirements on page 13.
- For information on the hardware requirements for Branch Capture processing, see Processing Workstation Minimum Hardware Requirements on page 14.

BUSINESS ACTIVITY MONITORING

Overview

The following sections outline requirements information specific to Business Activity Monitoring in OnBase Foundation EP3. For general requirements information that applies to both Business Activity Monitoring and other modules, see the appropriate sections in General Requirements Considerations on page 1.

Prerequisites

Business Activity Monitoring requires the following components:

- · Core Services and a functioning Web Server
- StatusView
- Workflow

BUSINESS INDEXING CONNECTOR FOR USE WITH SAP ARCHIVELINK

Overview

The following sections outline requirements information specific to Business Indexing Connector for use with SAP ArchiveLink in OnBase Foundation EP3. For general requirements information that applies to both Business Indexing Connector for use with SAP ArchiveLink and other modules, see the appropriate sections in General Requirements Considerations on page 1.

Database Requirements

See the following sections for more information on the database requirements for Business Indexing Connector for use with SAP ArchiveLink:

- For information on the supported databases, see Databases Supported on page 6.
- For information about connection strings, see ADO.NET Connection Strings on page
 6.
- For information about file server and database servers, see Database/File Servers on page 8.

Operating System Requirements

See the following sections for more information on the operating system requirements for Business Indexing Connector for use with SAP ArchiveLink:

- For information on general operating system requirements, see General Requirements on page 9.
- For information on Microsoft .NET Framework requirements, see Microsoft .NET Framework Requirements on page 9.
- For information on Microsoft Visual C++ requirements, see Microsoft Visual C++ Requirements on page 10.

Hardware Requirements

See the following sections for more information on the hardware requirements for Business Indexing Connector for use with SAP ArchiveLink:

- For information on client hardware requirements, see OnBase Client Hardware Requirements on page 13.
- For information on server hardware requirements, see Server and Core Services Hardware Requirements on page 16.

ArchiveLink Server Requirements

The ArchiveLink Server must meet the following requirements

Component	Minimum Requirements		
HTTP Web Server	Microsoft IIS 6.0 / 7.0.		
Operating System	The ArchiveLink Server is supported on any operating system supported for the OnBase Foundation EP3 Web Server. See the Server Supported Operating Systems section for more information on supported operating systems.		
СРИ	Dual Intel Xeon processor at 2.8 GHz or faster. Maximum CPU speed.		
System Memory	2 GB minimum, 4 GB recommended		
Database Versions	The ArchiveLink Server is supported on any database version supported for OnBase Foundation EP3. See the Databases Supported section for more information on supported databases.		
Dependencies	 Microsoft Visual C++ 2012 Redistributable Pack x64 Microsoft Visual C++ 2015 Redistributable Pack x86 Microsoft Visual C++ 2015 Redistributable Pack x64 Microsoft Visual C++ 2019 Redistributable Pack x64 		

Note: This module is not supported for use with an Informix or DB2 database.

Third-Party Software Requirements

When using Business Indexing Connector for use with SAP ArchiveLink with SAP 4.6c-4.7, the Business Connector is required. When using 5.0 and above, the Business Connector is not required.

BUSINESS RULES ENGINE

Overview

The following sections outline requirements information specific to Business Rules Engine in OnBase Foundation EP3. For general requirements information that applies to both Business Rules Engine and other modules, see the appropriate sections in General Requirements Considerations on page 1.

Prerequisites

The following components must be installed prior to installing Business Rules Engine:

- Core API
- Web Server
- · Web Services interface for OnBase Client

The following sections outline requirements information specific to CAD Services in OnBase Foundation EP3. For general requirements information that applies to both CAD Services and other modules, see the appropriate sections in General Requirements Considerations on page 1.

Database Requirements

See Database Requirements on page 6.

Operating System Requirements

See the following sections for more information on the operating system requirements for CAD Services:

- For information on the supported desktop operating systems, see the appropriate table column for the interface you are using (for example, OnBase Client, Web Client, or Unity Client) in Supported Desktop Operating Systems on page 9.
- For information on the Microsoft .NET Framework requirements, see Microsoft .NET Framework Requirements on page 9.
- For information on the Microsoft Visual C++ requirements, see Microsoft Visual C++ Requirements on page 10.

Note: Additional Microsoft Visual C++ requirements apply for the CAD Document Viewer and for the Integration with AutoCAD. See Microsoft Visual C++ Redistributable Package Requirements on page 63 for more information.

Web Browser Requirements

See the following sections for more information on the Web browser requirements for CAD Services:

- If you are using CAD Services with the Web Client, see Web Client Browser Requirements on page 12.
- If you are using CAD Services with the Unity Client, see Unity Client Browser Requirements on page 13.

Hardware Requirements

See the following sections for more information on the hardware requirements for CAD Services:

- If you are using CAD Services with the OnBase Client, see OnBase Client Hardware Requirements on page 13.
- If you are using CAD Services with the Web Client, Unity Client, or both, see Server and Core Services Hardware Requirements on page 16.

Microsoft Visual C++ Redistributable Package Requirements

In addition to the general Microsoft Visual C++ Redistributable Package requirements for OnBase, additional Microsoft Visual C++ Redistributable Package requirements apply for the CAD Document Viewer and the Integration for AutoCAD.

CAD Document Viewer

The Microsoft Visual C++ 2012 Redistributable Package is required to use the CAD Document Viewer.

The Microsoft Visual C++ 2012 Redistributable Package is available from Microsoft and must be downloaded and installed separately.

Integration for AutoCAD

The 32-bit version of the Integration for AutoCAD requires the Microsoft Visual C++ 2019 Redistributable Package (x86).

The 64-bit version of the Integration for AutoCAD requires the Microsoft Visual C++ 2019 Redistributable Package (x64).

The Microsoft Visual C++ 2019 Redistributable Packages are available from Microsoft and must be downloaded and installed separately.

The following sections outline requirements information specific to Certificate-based Software Licensing in OnBase Foundation EP3. For general requirements information that applies to both Certificate Licensing and other modules, see the appropriate sections in General Requirements Considerations on page 1.

Operating System Requirements

See the following sections for more information on operating system requirements for Certificate Licensing:

- For information on supported client operating systems, see Supported Desktop Operating Systems on page 9.
- For information on the Microsoft .NET Framework requirements, see Microsoft .NET Framework Requirements on page 9.
- For information on the Microsoft Visual C++ requirements, see Microsoft Visual C++ Requirements on page 10.

Miscellaneous Requirements

See the following sections for general statements on these miscellaneous requirements for Certificate Licensing:

- Third-Party Software Compatibility on page 23
- · About Virtual Environments on page 23
- 64-Bit Support Statement on page 24
- · Windows User Account Control Statement on page 24
- Data Execution Prevention (DEP) on page 25

The following sections outline requirements information specific to Check 21 in OnBase Foundation EP3. For general requirements information that applies to both Check 21 and other modules, see the appropriate sections in General Requirements Considerations on page 1.

Database Requirements

See Database Requirements on page 6.

Operating System Requirements

See the following sections for more information on the operating system requirements for Check 21:

- For information on the supported desktop operating systems, see the **OnBase Client** table column in Supported Desktop Operating Systems on page 9.
- For information on the Microsoft .NET Framework requirements, see Microsoft .NET Framework Requirements on page 9.
- For information on the Microsoft Visual C++ requirements, see Microsoft Visual C++ Requirements on page 10.

Hardware Requirements

See Processing Workstation Minimum Hardware Requirements on page 14.

The following sections outline requirements information specific to Check Import Processor in OnBase Foundation EP3. For general requirements information that applies to both Check Import Processor and other modules, see the appropriate sections in General Requirements Considerations on page 1.

Database Requirements

See Database Requirements on page 6.

Operating System Requirements

See the following sections for more information on the operating system requirements for Check Import Processor:

- For information on the supported desktop operating systems, see the **OnBase Client** table column in Supported Desktop Operating Systems on page 9.
- For information on the Microsoft .NET Framework requirements, see Microsoft .NET Framework Requirements on page 9.
- For information on the Microsoft Visual C++ requirements, see Microsoft Visual C++ Requirements on page 10.

Hardware Requirements

See Processing Workstation Minimum Hardware Requirements on page 14.

The following sections outline requirements information specific to the OnBase Client in OnBase Foundation EP3. For general requirements information that applies to both the OnBase Client and other modules, see the appropriate sections in General Requirements Considerations on page 1.

Database Requirements

See the following sections for more information on the database requirements for the OnBase Client:

- For information on supported databases, see Databases Supported on page 6.
- For information on database and file servers, see Database/File Servers on page 8.
- For information on database client and server version compatibility, see Database Client / Server Version Compatibility on page 8.

Operating System Requirements

See the following sections for more information on the operating system requirements for the OnBase Client:

- For information on the supported desktop operating systems, see the **OnBase Client** table column in Supported Desktop Operating Systems on page 9.
- For information on the Microsoft .NET Framework requirements, see Microsoft .NET Framework Requirements on page 9.
- For information on the Microsoft Visual C++ requirements, see Microsoft Visual C++ Requirements on page 10.

Hyland Software - Microsoft Windows Updates

The developers of OnBase are dedicated to ensuring the regular cumulative updates released by Microsoft[®] are compatible with OnBase. The R&D Department of Hyland Software regularly evaluates the cumulative fixes released and labeled as Critical or Important by Microsoft. The details of the update provided by Microsoft are reviewed for interaction with OnBase, and the update is installed when appropriate for testing its compatibility with OnBase. If you have questions regarding a specific Microsoft cumulative update and its compatibility with OnBase, please contact your support provider.

Windows 10 Updates

For Windows 10 updates, Microsoft has introduced a new release cadence called the Semi Annual Channel (SAC). The SAC reduces the security patch and support cycle for versions of Windows 10 to 30 months. Hyland Software does not expect to encounter incompatibilities with Windows 10 updates, and it does not plan to change its process for the continued release and support of new versions of OnBase because of the new Microsoft SAC cadence. In the unlikely event that a future Windows 10 update introduces an incompatibility that prevents OnBase from operating as designed, Hyland will make commercially reasonable attempts to address the incompatibility in the latest release and the prior release. If an issue is determined to be related to an incompatible version of Windows 10, you may be required to upgrade to the current OnBase release to resolve the issue and maintain compatibility with Windows 10.

Hardware Requirements

For more information on the hardware requirements for the OnBase Client, see Client Retrieval Workstation Hardware Requirements on page 13.

Third-Party Software Requirements

If you are using encrypted disk groups in a Windows 10 environment and have Microsoft Edge configured as your default PDF viewer, you must install the Adobe Acrobat Reader DC to properly access PDF files stored on the encrypted disk group through the OnBase Client.

CLIENT AND CONFIGURATION INSTALLERS

Overview

The following sections outline requirements information specific to Client and Configuration Installers in OnBase Foundation EP3. For general requirements information that applies to both Client and Configuration Installers and other modules, see the appropriate sections in General Requirements Considerations on page 1.

Database Requirements

See the following sections for more information on the database requirements for Client and Configuration Installers:

- For information on supported databases, see Databases Supported on page 6.
- For information on database and file servers, see Database/File Servers on page 8.
- For information on database client and server version compatibility, see Database Client / Server Version Compatibility on page 8.

Operating System Requirements

See the following sections for more information on the operating system requirements for Client and Configuration Installers:

- For information on the supported desktop operating systems, see the **OnBase Client** table column in Supported Desktop Operating Systems on page 9.
- For information on the Microsoft .NET Framework requirements, see Microsoft .NET Framework Requirements on page 9.
- For information on the Microsoft Visual C++ requirements, see Microsoft Visual C++ Requirements on page 10.

Hardware Requirements

See the following sections for more information on the hardware requirements for Client and Configuration Installers:

- Client Retrieval Workstation Hardware Requirements on page 13.
- If you are setting up a dedicated processing workstation, see Processing Workstation Minimum Hardware Requirements on page 14.

Miscellaneous Requirements

Authenticode Signature Verification

The OnBase Client and Configuration modules each require an additional configuration file to complete a successful installation: **obclnt32.exe.config** and **obcfg32.exe.config**, for use with the OnBase Client and Configuration module, respectively. These files are necessary under the .NET Framework to enable or disable a check of the Authenticode signatures applied to the OnBase executables. Authenticode is a Microsoft technology that uses digital certificates to identify the publisher of an application to ensure the application's integrity and to verify that the software has not been infected by any malware since it was created.

These files are located in the same directory as the OnBase Client and Configuration module executables and are installed automatically by the Client Installer. Signature verification is disabled by default for both executables. For more information on this topic, see: http://support.microsoft.com/kb/936707.

Note: If you are running the OnBase Client or Configuration module via a UNC connection, and trust is set to verify by publisher, then Authenticode signature verification must be enabled. If trust is set to verify by UNC path, signature verification does not have to be enabled.

Enabling Authenticode Signature Verification

Locate the **obclnt32.exe.config** file for the OnBase Client or the **obcfg32.exe.config** file for the Configuration module. To enable signature verification:

- 1. Open the file for editing in a plain-text editor, such as Notepad.
- 2. Locate the **generatePublisherEvidence** element.
- Change the enabled attribute to true:
 <generatePublisherEvidence enabled="true"/>
- 4. Save and close the file.

Note: If the machine running the executables does not have Internet access, or the speed of the network to which it is connected is slow, it could take a noticeably long time to perform this check, causing the application to take longer to launch.

Disabling Authenticode Signature Verification

Locate the **obclnt32.exe.config** file for the OnBase Client or the **obcfg32.exe.config** file for the Configuration module. To disable signature verification:

- 1. Open the file for editing in a plain-text editor, such as Notepad.
- 2. Locate the generatePublisherEvidence element.

Client and Configuration Installers

- 3. Change the **enabled** attribute to **false**: <generatePublisherEvidence enabled="false"/>
- 4. Save and close the file.

CLIENT CONNECTOR FOR DELTEK COSTPOINT

Overview

The following sections outline requirements information specific to the Client Connector for Deltek Costpoint in OnBase Foundation EP3. For general requirements information that applies to both the Client Connector for Deltek Costpoint and other modules, see the appropriate sections in General Requirements Considerations on page 1.

Costpoint Versions Supported

Client Connector for Deltek Costpoint is supported for integration with the following versions of Costpoint:

- · Costpoint 7
- · Costpoint 7.1

Note: Although the licensed name of the product is COLD/ERM, in this manual and the software it is referred to as COLD.

Overview

The following sections outline requirements information specific to COLD in OnBase Foundation EP3. For general requirements information that applies to both COLD and other modules, see the appropriate sections in General Requirements Considerations on page 1.

Database Requirements

See Database Requirements on page 6.

Operating System Requirements

See the following sections for more information on the operating system requirements for COLD:

- For information on the supported desktop operating systems, see the **OnBase Client** table column in Supported Desktop Operating Systems on page 9.
- For information on the Microsoft .NET Framework requirements, see Microsoft .NET Framework Requirements on page 9.
- For information on the Microsoft Visual C++ requirements, see Microsoft Visual C++ Requirements on page 10.

Hardware Requirements

See Processing Workstation Minimum Hardware Requirements on page 14.

The following sections outline requirements information specific to Collaboration in OnBase Foundation EP3. For general requirements information that applies to both Collaboration and other modules, see the appropriate sections in General Requirements Considerations on page 1.

Database Requirements

See the following sections for more information on the database requirements for Collaboration:

- For information on supported databases, see Databases Supported on page 6.
- For information on database and file servers, see Database/File Servers on page 8.

Operating System Requirements

See the following sections for more information on the operating system requirements for Collaboration:

- For more information on the supported desktop operating systems, see the **OnBase**Client table column in Supported Desktop Operating Systems on page 9.
- For information on the Microsoft .NET Framework requirements, see Microsoft .NET Framework Requirements on page 9.
- For information on the Microsoft Visual C++ requirements for the OnBase Client, see General C++ Requirements on page 10.
- For information on the Microsoft Visual C++ requirements for the Web and Application Servers, see Server C++ Requirements on page 10.

Web Browser Requirements

See Web Client Browser Requirements on page 12.

Hardware Requirements

See Web Client Hardware Requirements on page 20.

Installing ActiveX Controls

When ActiveX controls are deployed through the Web browser on a system with UAC enabled, the user is prompted to install each control asking **Do you want to allow the following program to make changes to this computer?**

The prompt is displayed the first time each ActiveX control is needed. Users who are logged on as administrators can click **Yes** to install the specified ActiveX control. Once the control is installed, the user is not prompted again for that control.

If the user is logged on as a standard user rather than an administrator, then an administrator must provide his or her credentials before the control can be installed. To avoid this scenario, deploy the Web ActiveX controls using the Hyland Web ActiveX Controls installer.

Email Notifications

Ensure that all users receiving notifications have an email address configured in the Configuration module.

To configure an email address for a user:

- 1. Select **Users | User Names / Passwords**. The **User Names & Passwords** dialog box is displayed.
- 2. Select the user and click **Settings**.
- 3. In the User's Email field, enter the user's email address.
- Click Save
- 5. Click Close to exit the User Names & Passwords dialog box.

The following sections outline requirements information specific to the Combined Viewer in OnBase Foundation EP3. For general requirements information that applies to both the Combined Viewer and other modules, see the appropriate sections in General Requirements Considerations on page 1.

Database Requirements

See Database Requirements on page 6.

Operating System Requirements

See the following sections for more information on the operating system requirements for COLD:

- For information on the supported desktop operating systems, see the **Unity Client** table column in Supported Desktop Operating Systems on page 9.
- For information on the Microsoft .NET Framework requirements, see Microsoft .NET Framework Requirements on page 9.
- For information on the Microsoft Visual C++ requirements, see Microsoft Visual C++ Requirements on page 10.

Hardware Requirements

See Processing Workstation Minimum Hardware Requirements on page 14.

Version Requirements

The Unity Combined Viewer is available only for OnBase versions 18.0.0.31 and later. Any versions of Unity prior to this do not have access to the Unity Combined Viewer.

CONNECTOR FOR USE WITH SAP ARCHIVELINK

Overview

The following sections outline requirements information specific to Connector for use with SAP ArchiveLink in OnBase Foundation EP3. For general requirements information that applies to both Connector for use with SAP ArchiveLink and other modules, see the appropriate sections in General Requirements Considerations on page 1.

Database Requirements

See the following sections for more information on the database requirements for Connector for use with SAP ArchiveLink:

- For information on the supported databases, see Databases Supported on page 6.
- For information about connection strings, see ADO.NET Connection Strings on page
 6.
- For information about file server and database servers, see Database/File Servers on page 8.

Operating System Requirements

See the following sections for more information on the operating system requirements for Connector for use with SAP ArchiveLink:

- For information on general operating system requirements, see General Requirements on page 9.
- For information on Microsoft .NET Framework requirements, see Microsoft .NET Framework Requirements on page 9.
- For information on Microsoft Visual C++ requirements, see Microsoft Visual C++ Requirements on page 10.

Hardware Requirements

See the following sections for more information on the hardware requirements for Connector for use with SAP ArchiveLink:

- For information on client hardware requirements, see OnBase Client Hardware Requirements on page 13.
- For information on server hardware requirements, see Server and Core Services Hardware Requirements on page 16.

ArchiveLink Server Requirements

The ArchiveLink Server must meet the following requirements

Component	Minimum Requirements
HTTP Web Server	Microsoft IIS 6.0 / 7.0.
Operating System	The ArchiveLink Server is supported on any operating system supported for the OnBase Foundation EP3 Web Server. See the Server Supported Operating Systems section for more information on supported operating systems.
СРИ	Dual Intel Xeon processor at 2.8 GHz or faster. Maximum CPU speed.
System Memory	2 GB minimum, 4 GB recommended
Database Versions	The ArchiveLink Server is supported on any database version supported for OnBase Foundation EP3. See the Databases Supported section for more information on supported databases.
Dependencies	 Microsoft Visual C++ 2012 Redistributable Pack x64 Microsoft Visual C++ 2015 Redistributable Pack x86 Microsoft Visual C++ 2015 Redistributable Pack x64 Microsoft Visual C++ 2019 Redistributable Pack x64

Note: This module is not supported for use with an Informix or DB2 database.

Third-Party Software Requirements

Connector for use with SAP ArchiveLink supports SAP 4.6c and above.

A browser supported by DocPop is required for viewing documents through DocPop with SAP. For more information, see the DocPop documentation.

CONTENT CONNECTOR FOR MICROSOFT SHAREPOINT

Overview

The following sections outline requirements information specific to Content Connector for Microsoft SharePoint in OnBase Foundation EP3. For general requirements information that applies to both Content Connector for Microsoft SharePoint and other modules, see the appropriate sections in General Requirements Considerations on page 1.

Operating System Requirements

See Microsoft .NET Framework Requirements on page 9 for information on the Microsoft .NET Framework requirements.

Note: This version of .NET must be installed on the server where OnBase Configuration Management and the Content Connector Service is installed.

Third-Party Requirements

To use Content Connector for Microsoft SharePoint, you must have one of the following:

- Microsoft SharePoint Foundation 2013
- · Microsoft SharePoint Server 2013
- · Microsoft SharePoint Server 2016

The following sections outline requirements information specific to DeficiencyPop in OnBase Foundation EP3. For general requirements information that applies to both DeficiencyPop and other modules, see the appropriate sections in General Requirements Considerations on page 1.

Database Requirements

See the following sections for more information on the database requirements for DeficiencyPop:

- For information on supported databases, see Databases Supported on page 6.
- For information on database and file servers, see Database/File Servers on page 8.

Operating System Requirements

See the following sections for more information on the operating system requirements for DeficiencyPop:

- For information on the supported desktop operating systems, see the Web/
 Application Server table column and the Web Client table column in Supported Desktop Operating Systems on page 9.
- For information on Microsoft .NET Framework requirements, see Microsoft .NET Framework Requirements on page 9.
- For information on Microsoft Visual C++ requirements, see Server C++ Requirements on page 10.

Hardware Requirements

See the following sections for more information on the hardware requirements for DeficiencyPop:

- For information on 32-Bit server hardware requirements, see 32-Bit Server Hardware Requirements on page 16.
- For information on Web Client hardware requirements, see Web Client Hardware Requirements on page 20.

Web Client Browser Requirements

Macintosh OS

DeficiencyPop is supported on the following browsers in Mac OS X:

- Mozilla Firefox: See Firefox Browser Support on page 81
- Safari10.0.x and 10.1.x, with the exceptions of full screen mode and Safari Reader

Windows OS

DeficiencyPop is supported on the following browsers in Windows:

- Microsoft Internet Explorer 11 (IE 11)
- Mozilla Firefox: See Firefox Browser Support on page 81

Firefox Browser Support

As of OnBase Foundation EP3, DeficiencyPop is supported on Mozilla Firefox version 52 Extended Support Release (ESR).

Going forward, DeficiencyPop will be supported in HTML mode on the latest Firefox ESR version available when OnBase is released. When a new ESR becomes available, it will be tested for compatibility with DeficiencyPop. Once testing has passed, DeficiencyPop will support the current ESR version and one version prior. With each subsequent OnBase release, DeficiencyPop support will be dropped for ESRs no longer supported by Mozilla.

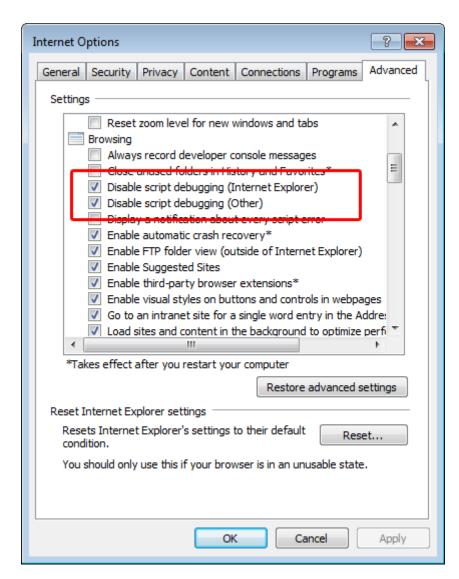
To obtain the latest ESR installer, visit http://www.mozilla.org/en-US/firefox/organizations/all.html.

Pop-Up Blockers

Pop-up blockers are not supported. On users' workstations, either pop-up blockers must be disabled, or the web server must be added to the pop-up blocker's list of sites that allow pop-ups.

Internet Explorer Disable Script Debugging

Internet Explorer Settings must have **Disable Script Debugging (Internet Explorer)** and **Disable Script Debugging (Other)** checked (from Internet Explorer, select **Tools** | **Internet Options...** | **Advanced**):

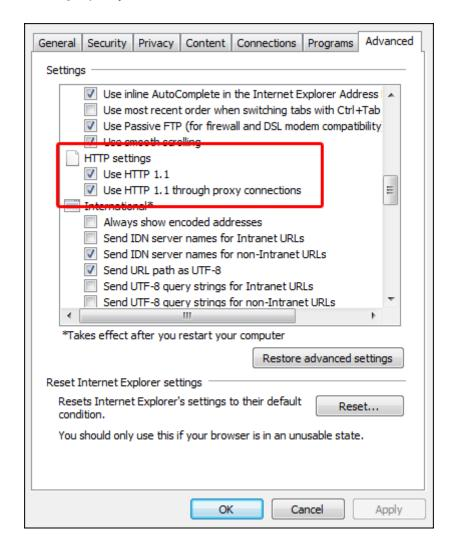


Proxy Server Setup

Ensure the following items are configured when using a Proxy Server:

Server side — If the Web server is using a proxy server, verify that the proxy is setup with HTTP 1.1.

Client side — In Internet Explorer, please ensure that **HTTP 1.1 through proxy connections** is checked when using a proxy.



DIAGNOSTICS SERVICE AND DIAGNOSTICS CONSOLE

Overview

The following sections outline requirements information specific to Diagnostics Service and Diagnostics Console in OnBase Foundation EP3. For general requirements information that applies to Diagnostics and other modules, see the appropriate sections in General Requirements Considerations on page 1.

Operating System Requirements

See the following sections for more information on the operating system requirements for Diagnostics:

- For information on the supported desktop operating systems, see the **OnBase Client** table column in Supported Desktop Operating Systems on page 9.
- For information on the Microsoft .NET Framework requirements, see Microsoft .NET Framework Requirements on page 9.

.NET Framework Requirements

The Diagnostics Service and Diagnostics Console both require the full version of Microsoft[®] .NET Framework. Neither will run with only the .NET Framework Client Profile. OnBase requires .NET Framework 4.7.2 or later.

The Diagnostics Service requires .NET Core 2.1.1 or later.

Version Requirements

The version of the Diagnostics Console and Diagnostics Service must match the version of OnBase in use to properly function. Older versions of the application do not properly function with newer versions.

DICTIONARY IMPORT PROCESSOR

Overview

The following sections outline requirements information specific to Dictionary Import Processor in OnBase Foundation EP3. For general requirements information that applies to both Dictionary Import Processor and other modules, see the appropriate sections in General Requirements Considerations on page 1.

Database Requirements

See Database Requirements on page 6.

Operating System Requirements

See the following sections for more information on the operating system requirements for Dictionary Import Processor:

- For information on the supported desktop operating systems, see the appropriate table column for the interface you are using (for example, OnBase Client, Web Client, or Unity Client) in Supported Desktop Operating Systems on page 9.
- For information on the Microsoft .NET Framework requirements, see Microsoft .NET Framework Requirements on page 9.
- For information on the Microsoft Visual C++ requirements, see Microsoft Visual C++ Requirements on page 10.

Hardware Requirements

For information on the hardware requirements for a processing workstation, see Processing Workstation Minimum Hardware Requirements on page 14.

The following sections outline requirements information specific to Digital Signatures in OnBase Foundation EP3. For general requirements information that applies to both Digital Signatures and other modules, see the appropriate sections in General Requirements Considerations on page 1.

Database Requirements

See Database Requirements on page 6.

Operating System Requirements

See the following sections for more information on operating system requirements for Digital Signatures in the OnBase Client:

- For information on supported client operating systems, see Supported Desktop Operating Systems on page 9.
- For information on the Microsoft .NET Framework requirements, see Microsoft .NET Framework Requirements on page 9.
- For information on the Microsoft Visual C++ requirements, see Microsoft Visual C++ Requirements on page 10.

Web Browser Requirements

See Web Browser Requirements on page 12.

As part of installing the Web Server, you must properly install Hyland Desktop Host. See the section on Hyland Desktop Host installation in the **Web Server** module reference guide for more information.

Hardware Requirements

Client Retrieval Workstation Hardware Requirements

Hardware	Minimum	Recommended
CPU	1.6 GHz, 2-core	2 GHz or faster, 2-core
Memory (RAM)	• 32-bit OS: 2 GB • 64-bit OS: 4 GB	4 GB or greater
Free Hard Disk Space (total for installation itself and post- installation files)	2 GB	2 GB or greater
Screen Resolution	1280 x 768	1280 x 1024 (1440 x 900 widescreen)

Note: When signing a document with Digital Signatures, the signature temporarily assimilates the open document's memory in OnBase. Once the document is signed, the memory is released.

Miscellaneous Requirements

See the following sections for general statements on these miscellaneous requirements for Digital Signatures:

- Third-Party Software Compatibility on page 23
- About Virtual Environments on page 23
- · 64-Bit Support Statement on page 24
- Windows User Account Control Statement on page 24

Third-Party Software Requirements

The following third-party software components are required for Digital Signatures functionality:

- · A digital certificate must be obtained from a Certificate Authority.
- CAPICOM.dll

Digital Signatures

DIRECTORY IMPORT PROCESSOR

Overview

The following sections outline requirements information specific to Directory Import Processor in OnBase Foundation EP3. For general requirements information that applies to both Directory Import Processor and other modules, see the appropriate sections in General Requirements Considerations on page 1.

Database Requirements

See Database Requirements on page 6.

Operating System Requirements

See the following sections for more information on the operating system requirements for Directory Import Processor:

- For information on the supported desktop operating systems, see the appropriate table column for the interface you are using (for example, OnBase Client, Web Client, or Unity Client) in Supported Desktop Operating Systems on page 9.
- For information on the Microsoft .NET Framework requirements, see Microsoft .NET Framework Requirements on page 9.
- For information on the Microsoft Visual C++ requirements, see Microsoft Visual C++ Requirements on page 10.

Hardware Requirements

See the following sections for more information on the hardware requirements for Directory Import Processor:

- If you are setting up a dedicated processing workstation, see Processing Workstation Minimum Hardware Requirements on page 14.
- If you are using Directory Import Processor with the OnBase Client, see Client Retrieval Workstation Hardware Requirements on page 13.

The following sections outline requirements information specific to Disconnected Scanning in OnBase Foundation EP3. For general requirements information that applies to both Disconnected Scanning and other modules, see the appropriate sections in General Requirements Considerations on page 1.

Database Requirements

See Database Requirements on page 6.

Operating System Requirements

See the following sections for more information on the operating system requirements for Disconnected Scanning:

- For information on the supported desktop operating systems, see the **OnBase Client** table column in Supported Desktop Operating Systems on page 9.
- For information on the Microsoft .NET Framework requirements, see Microsoft .NET Framework Requirements on page 9.
- For information on the Microsoft Visual C++ requirements, see Server C++ Requirements on page 10.

Windows User Account Control Statement

Windows User Account Control (UAC) is a feature of Windows operating systems that was introduced with Windows Vista. It limits the ability of standard users to make global system changes to a workstation and prevents malicious software from making unauthorized changes to protected areas.

Note: For details on UAC, refer to your Microsoft support information or see http://technet.microsoft.com/en-us/library/cc709691(WS.10).aspx.

Disconnected Scanning is unaffected by Windows UAC. If UAC is enabled, Disconnected Scanning functions normally, without any UAC interaction (for example, no UAC pop-up windows are displayed, and you do not have to re-enter your Application Server address when logging back on).

Hardware Requirements

Client Scanning Workstation Hardware Requirements

Hardware	Minimum	Recommended
СРИ	1 GHz	2 GHz or faster
Memory (RAM)	512 MB	2 GB or greater
Free Hard Disk Space (total for installation itself and post-installation files)	2 GB	2 GB or greater
Screen Resolution	1280 x 768	1280 x 1024 (1440 x 900 widescreen)
Scanner	TWAIN compliant	

Note: To determine the minimum hard disk space required for your Disconnected Scanning workstation, you must consider the number of documents and the characteristics of the documents (for example, color/bi-tonal or resolution) being stored on the local workstation prior to being uploaded to OnBase.

Scanner

The Disconnected Scanning module can use any TWAIN, ISIS, Kofax™, or Fujitsu PaperStream IP-compliant scanner.

Note: Your Disconnected Scanning workstation may have different minimum requirements based on the minimum requirements suggested for your scanner.

Application Server Requirements

The Disconnected Scanning module requires access to an OnBase Application Server. The Disconnected Scanning Client version must match the version of the Application Server.

Third-Party Software Requirements

To use Disconnected Scanning to scan from disk or to perform Image Processing, you must install and configure Kofax software or hardware.

Kofax hardware or software may also be used to perform bar code processing or patch code recognition in lieu of the Hyland Bar Code Recognition software.

If you are using the Adrenaline Image Processing Engine, a dongle (a hardware device similar to a HASP) is required. The dongle is purchased with the Adrenaline software.

DISTRIBUTED DISK SERVICES

Overview

The following sections outline requirements information specific to Distributed Disk Services in OnBase Foundation EP3. For general requirements information that applies to both Distributed Disk Services and other modules, see the appropriate sections in General Requirements Considerations on page 1.

Operating System Requirements

See the following sections for more information on the operating system requirements for Distributed Disk Services:

- For information on the supported desktop operating systems, see Supported Desktop Operating Systems on page 9.
- For information on the Microsoft .NET Framework requirements, see Microsoft .NET Framework Requirements on page 9.
- For information on the Microsoft Visual C++ requirements, see Microsoft Visual C++ Requirements on page 10.
- For additional requirements, see Miscellaneous Requirements on page 23.

Server Requirements

The DDS server must meet the following requirements.

Requirement	Minimum Recommended
Operating System	Windows Server 2012 Windows Server 2012 R2
Processor	1.5 to 2.0 GHz
Memory	256 MB RAM

Upgrading

When upgrading from a version prior to 2.0.1-b1, to version 2.0.1-b1 or higher, you must create an encryption key for to use after the upgrade has been performed. You must also create a key for new installations.

Distributed Disk Services

To create an encryption key, follow the **Validating, Updating, or Rotating the Encryption Key** instructions in the Configuration chapter of this manual.

The following sections outline requirements information specific to DJDE Input Filter in OnBase Foundation EP3. For general requirements information that applies to both DJDE Input Filter and other modules, see the appropriate sections in General Requirements Considerations on page 1.

Database Requirements

See Database Requirements on page 6.

Operating System Requirements

See the following sections for more information on the operating system requirements for DJDE Input Filter:

- For information on the supported desktop operating systems, see the appropriate table column for the interface you are using (for example, OnBase Client, Web Client, or Unity Client) in Supported Desktop Operating Systems on page 9.
- For information on the Microsoft .NET Framework requirements, see Microsoft .NET Framework Requirements on page 9.
- For information on the Microsoft Visual C++ requirements, see Microsoft Visual C++ Requirements on page 10.

Hardware Requirements

See the following sections for more information on the hardware requirements for DJDE Input Filter:

- If you are setting up a dedicated processing workstation, see Processing Workstation Minimum Hardware Requirements on page 14.
- If you are using DJDE Input Filter with the OnBase Client, see Client Retrieval Workstation Hardware Requirements on page 13.

The following sections outline requirements information specific to DocPop in OnBase Foundation EP3. For general requirements information that applies to both DocPop and other modules, see the appropriate sections in General Requirements Considerations on page 1.

Prerequisites

DocPop has the following prerequisites:

- · The Web Server must be licensed and installed.
- The user must exist in the OnBase user configuration.
- DocPop must be in the <appnet/DocPop> folder of a standard OnBase ASP.NET Web Server installation. This location cannot be modified.
- The Web Server's Web.config file must specify the name of the OnBase data source to use with DocPop.

See the **Web Server** module reference guide for Web Server requirements.

Note: The Firefox web browser is not supported to open documents into the Office Business Application modules from DocPop links.

Operating System Requirements

See the following sections for more information on the operating system requirements for DocPop:

- For information on the supported operating systems, see the **Web Client** table column in Supported Desktop Operating Systems on page 9.
- For information on the Microsoft .NET Framework requirements, see Microsoft .NET Framework Requirements on page 9.
- For information on the Microsoft Visual C++ requirements, see Server C++ Requirements on page 10.

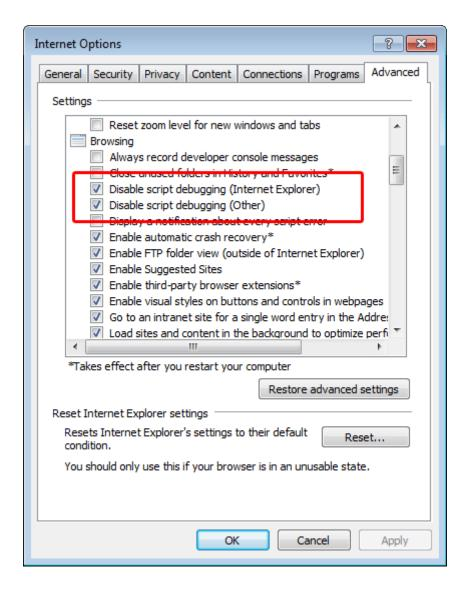
Web Browser Requirements

For web browser requirements for DocPop, see Web Client Browser Requirements on page 12.

See the following sections for additional web browser configuration required for DocPop.

Internet Explorer Disable Script Debugging

Internet Explorer Settings must have **Disable Script Debugging (Internet Explorer)** and **Disable Script Debugging (Other)** checked (from Internet Explorer, select **Tools** | **Internet Options...** | **Advanced**):

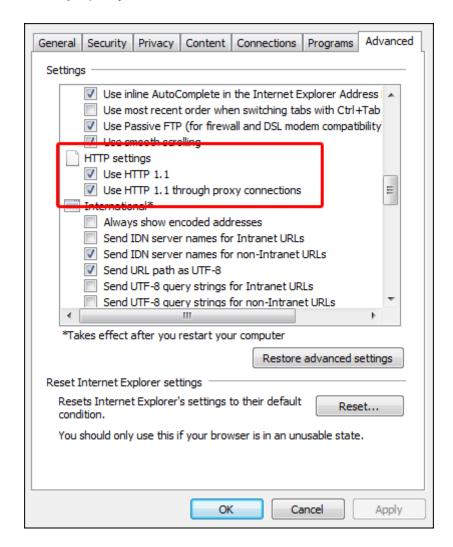


Proxy Server Setup

Ensure the following items are configured when using a Proxy Server:

Server side — If the Web server is using a proxy server, verify that the proxy is setup with HTTP 1.1.

Client side — In Internet Explorer, please ensure that **HTTP 1.1 through proxy connections** is checked when using a proxy.



Hardware Requirements

For hardware requirements for DocPop, see Web Client Browser Requirements on page 12.

Miscellaneous Requirements

See the following sections for general statements on these miscellaneous requirements for DocPop:

- Third-Party Software Compatibility on page 23
- About Virtual Environments on page 23

- 64-Bit Support Statement on page 24
- Windows User Account Control Statement on page 24

The following sections outline requirements information specific to Document Composition in OnBase Foundation EP3. For general requirements information that applies to both Document Composition and other modules, see the appropriate sections in General Requirements Considerations on page 1.

Database Requirements

See Database Requirements on page 6.

Operating System Requirements

See the following sections for more information on the operating system requirements for Document Composition:

- For information on the supported desktop operating systems, see the appropriate table column for the interface you are using (for example, OnBase Client, Web Client, or Unity Client) in Supported Desktop Operating Systems on page 9.
- For information on the Microsoft .NET Framework requirements, see Microsoft .NET Framework Requirements on page 9.

Note: These .NET requirements apply to all workstations using and configuring Document Composition, including the server that will be used to manage Enterprise Document Composition requests.

• For information on the Microsoft Visual C++ requirements, see Microsoft Visual C++ Requirements on page 10.

Web Browser Requirements

See the following sections for more information on the Web browser requirements for Document Composition:

- If you are using Document Composition with the Web Client, see Web Client Browser Requirements on page 12.
- If you are using Document Composition with the Unity Client, see Unity Client Browser Requirements on page 13.

Hardware Requirements

See the following sections for more information on the hardware requirements for Document Composition:

- If you are using Document Composition with the OnBase Client, see Client Retrieval Workstation Hardware Requirements on page 13.
- If you are using Document Composition with the Web Client, see Web Client Hardware Requirements on page 20.
- If you are using Document Composition with the Unity Client, see Unity Client Platform Hardware Requirements on page 21.

Hyland Desktop Host Requirements

The Hyland Desktop Host must be installed if documents are to be previewed or edited during composition in the HTML-only Web Client.

Third-Party Software Requirements

A supported version of Microsoft Word must be installed on workstations that will be configuring Document Composition and/or generating documents with the OnBase Client, Web Client, and Unity Client.

The following sections outline requirements information specific to Document Distribution in OnBase Foundation EP3. For general requirements information that applies to both Document Distribution and other modules, see the appropriate sections in General Requirements Considerations on page 1.

Database Requirements

See Database Requirements on page 6.

Operating System Requirements

See the following sections for more information on the operating system requirements for Document Distribution

- For information on the supported desktop operating systems, see the appropriate table column for the interface you are using (for example, OnBase Client, Web Client, or Unity Client) in Supported Desktop Operating Systems on page 9.
- For information on the Microsoft .NET Framework requirements, see Microsoft .NET Framework Requirements on page 9.
- For information on the Microsoft Visual C++ requirements, see Microsoft Visual C++ Requirements on page 10.

Web Browser Requirements

See the following sections for more information on the Web browser requirements for Document Distribution:

- If you are using Document Distribution with the Web Client, see Web Client Browser Requirements on page 12.
- If you are using Document Distribution with the Unity Client, see Unity Client Browser Requirements on page 13.

Hardware Requirements

See the following sections for more information on the hardware requirements for Document Distribution:

- If the workstation will be used for processing, see Processing Workstation Minimum Hardware Requirements on page 14.
- If the workstation will be used for CD/DVD/Blu-ray authoring, see CD/DVD/Blu-ray Authoring Workstation Hardware Requirements on page 14.
- If you are using Document Distribution with the Web Client, see Web Client Hardware Requirements on page 20.
- If you are using Document Distribution with the Unity Client, see Unity Client Platform Hardware Requirements on page 21.

The following sections outline requirements information specific to Document eCommerce in OnBase Foundation EP3. For general requirements information that applies to both Document eCommerce and other modules, see the appropriate sections in General Requirements Considerations on page 1.

Database Requirements

See Database Requirements on page 6.

Operating System Requirements

See the following sections for more information on the operating system requirements for Document eCommerce:

- For information on the supported desktop operating systems, see the appropriate table column for the interface you are using (for example, OnBase Client, Web Client, or Unity Client) in Supported Desktop Operating Systems on page 9.
- For information on the Microsoft .NET Framework requirements, see Microsoft .NET Framework Requirements on page 9.
- For information on the Microsoft Visual C++ requirements, see Microsoft Visual C++ Requirements on page 10.

Web Browser Requirements

See Web Browser Requirements on page 12 for more information.

Hardware Requirements

See Hardware Requirements on page 104 for more information.

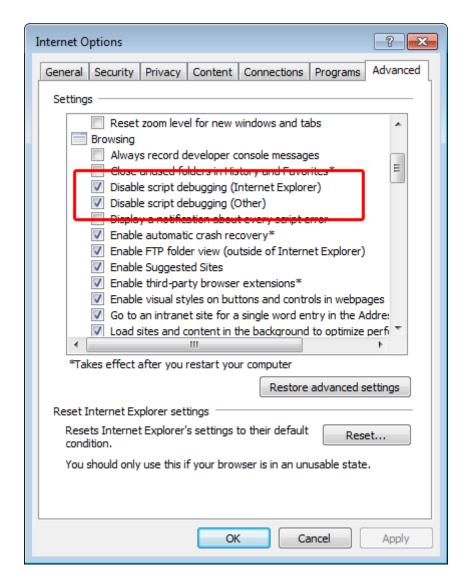
eCommerce Hardware Requirements

Web Client Component	Minimum	Recommended
CPU	1 GHz	
Memory (RAM)	1 GB	2 GB or greater
Free Hard Disk Space	 For installing and running the ActiveX Web Client: 200 MB For installing and running the Desktop Host: 400 MB 	
Screen Resolution	1280 x 768	1280 x 1024 (1440 x 900 widescreen)
Email Platform	MAPI 1.1 Compliant Email Client connection and supporting Active Messaging DLLs	

Web Browser Support Settings

Internet Explorer Disable Script Debugging

Internet Explorer Settings must have **Disable Script Debugging (Internet Explorer)** and **Disable Script Debugging (Other)** checked (from Internet Explorer, select **Tools** | **Internet Options...** | **Advanced**):

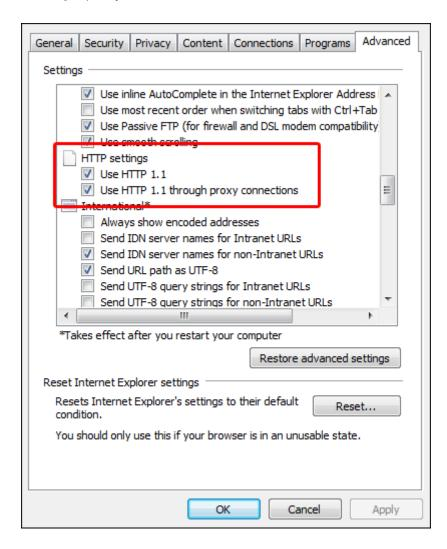


Proxy Server Setup

Ensure the following items are configured when using a Proxy Server:

Server side — If the Web server is using a proxy server, verify that the proxy is setup with HTTP 1.1.

Client side — In Internet Explorer, please ensure that **HTTP 1.1 through proxy connections** is checked when using a proxy.



The following sections outline requirements information specific to Document Imaging in OnBase Foundation EP3. For general requirements information that applies to both Document Imaging and other modules, see the appropriate sections in General Requirements Considerations on page 1.

Database Requirements

See Database Requirements on page 6.

Operating System Requirements

See the following sections for more information on the operating system requirements for Document Imaging:

- For information on the supported desktop operating systems, see the appropriate table column for the interface you are using (for example, OnBase Client, Web Client, or Unity Client) in Supported Desktop Operating Systems on page 9.
- For information on the Microsoft .NET Framework requirements, see Microsoft .NET Framework Requirements on page 9.
- For information on the Microsoft Visual C++ requirements, see Microsoft Visual C++ Requirements on page 10.

Web Browser Requirements

See the following sections for more information on the Web browser requirements for Document Imaging:

- If you are using Document Imaging with the Web Client, see Web Client Browser Requirements on page 12.
- If you are using Document Imaging with the Unity Client, see Unity Client Browser Requirements on page 13.

Hardware Requirements

See the following sections for more information on the hardware requirements for Document Imaging:

- If you are using Document Imaging with the OnBase Client, see Client Scanning Workstation Hardware Requirements on page 109.
- If you are using Document Imaging with the Web Client, Unity Client, or both, see Unity Client Scanning Workstation Hardware Requirements on page 109.

Client Scanning Workstation Hardware Requirements

Hardware	Minimum	Recommended
CPU	1 GHz	2 GHz or faster
Memory (RAM)	512 MB	2 GB or greater
Free Hard Disk Space (total for installation itself and post-installation files)	2 GB	2 GB or greater
Screen Resolution	1280 x 768	1280 x 1024 (1440 x 900 widescreen)
Scanner	TWAIN compliant	

Unity Client Scanning Workstation Hardware Requirements

Hardware	Minimum	Recommended
CPU	1.6 GHz, 2-core	2.4 GHz or faster, 2-core
Memory (RAM)	4 GB	6 GB
Free Hard Disk Space (total for installation itself and post-installation files)	2 GB	2 GB or greater
Screen Resolution	1280 x 768	1280 x 1024 (1440 x 900 widescreen)
Scanner	TWAIN compliant	

Third-Party Software Requirements

To use the **Image Processing** option when configuring a scan format, install and configure Kofax Image Controls or Kofax Software Virtual ReScan (SVRS) with the Adrenaline Image Processing Engine (AIPE).

DOCUMENT IMPORT PROCESSOR

Overview

The following sections outline requirements information specific to Document Import Processor in OnBase Foundation EP3. For general requirements information that applies to both Document Import Processor and other modules, see the appropriate sections in General Requirements Considerations on page 1.

Database Requirements

See Database Requirements on page 6.

Operating System Requirements

See the following sections for more information on the operating system requirements for Document Import Processor:

- For information on the supported desktop operating systems, see the appropriate table column for the interface you are using (for example, OnBase Client, Web Client, or Unity Client) in Supported Desktop Operating Systems on page 9.
- For information on the Microsoft .NET Framework requirements, see Microsoft .NET Framework Requirements on page 9.
- For information on the Microsoft Visual C++ requirements, see Microsoft Visual C++ Requirements on page 10.

Hardware Requirements

For information on the hardware requirements for a processing workstation, see Processing Workstation Minimum Hardware Requirements on page 14.

DOCUMENT KNOWLEDGE TRANSFER & COMPLIANCE

Overview

The following sections outline requirements information specific to Document Knowledge Transfer & Compliance in OnBase Foundation EP3. For general requirements information that applies to both Document Knowledge Transfer & Compliance and other modules, see the appropriate sections in General Requirements Considerations on page 1.

Database Requirements

See the following sections for more information on the database requirements for Document Knowledge Transfer & Compliance:

- For information on supported databases, see Databases Supported on page 6.
- For information on database and file servers, see Database/File Servers on page 8.
- For information on database client and server version compatibility, see Database Client / Server Version Compatibility on page 8.

Operating System Requirements

See the following sections for more information on the operating system requirements for Document Knowledge Transfer & Compliance:

- For information on the supported desktop operating systems, see the OnBase Client, Web Client, and Unity Client table columns in Supported Desktop Operating Systems on page 9.
- For information on the Microsoft .NET Framework requirements, see Microsoft .NET Framework Requirements on page 9.
- For information on Microsoft Visual C++ requirements for the OnBase Client, see General C++ Requirements on page 10.
- For information on Microsoft Visual C++ requirements for the Application/Web server, see Server C++ Requirements on page 10.

Web Browser Requirements

See the following sections for more information on the web browser requirements for Document Knowledge Transfer & Compliance:

• For information on Web Client browser requirements, see Web Client Browser Requirements on page 12.

Note: Document Knowledge Transfer & Compliance is not supported for use with the Microsoft Edge web browser.

• For information on Unity Client browser requirements, see Unity Client Browser Requirements on page 13.

Hardware Requirements

See the following sections for more information on the hardware requirements for Document Knowledge Transfer & Compliance:

- For information on OnBase Client retrieval workstation hardware requirements, see Client Retrieval Workstation Hardware Requirements on page 13.
- For information on Web Client hardware requirements, see Web Client Hardware Requirements on page 20.

Note: Document Knowledge Transfer & Compliance is not supported for use with the Microsoft Edge web browser.

• For information on Unity Client hardware requirements, see Unity Client Platform Hardware Requirements on page 21.

The following sections outline requirements information specific to Document Packaging in OnBase Foundation EP3. For general requirements information that applies to both Document Packaging and other modules, see the appropriate sections in General Requirements Considerations on page 1.

Database Requirements

See Database Requirements on page 6.

Operating System Requirements

See the following sections for more information on the operating system requirements for Document Packaging:

- For information on the supported desktop operating systems, see the appropriate table column for the interface you are using (for example, OnBase Client, Web Client, or Unity Client) in Supported Desktop Operating Systems on page 9.
- For information on the Microsoft .NET Framework requirements, see Microsoft .NET Framework Requirements on page 9.
- For information on the Microsoft Visual C++ requirements, see Microsoft Visual C++ Requirements on page 10.

Web Browser Requirements

See Web Browser Requirements on page 12.

Hardware Requirements

See the following sections for more information on the hardware requirements for Document Packaging:

- If you are using Document Packaging with the Web Client, see Web Client Hardware Requirements on page 20.
- If you are using Document Packaging with the Unity Client, see Unity Client Platform Hardware Requirements on page 21.

The following sections outline requirements information specific to Document Retention in OnBase Foundation EP3. For general requirements information that applies to both Document Retention and other modules, see the appropriate sections in General Requirements Considerations on page 1.

Database Requirements

See the following sections for more information on the database requirements for Document Retention:

- For information on supported databases, see Databases Supported on page 6.
- For information on database and file servers, see Database/File Servers on page 8.
- For information on database client and server version compatibility, see Database Client / Server Version Compatibility on page 8.

Operating System Requirements

See the following sections for more information on the operating system requirements for Document Retention:

- For information on the supported desktop operating systems, see the appropriate table column for the interface you are using (for example, OnBase Client, Web Client, or Unity Client) in Supported Desktop Operating Systems on page 9.
- For information on the Microsoft .NET Framework requirements, see Microsoft .NET Framework Requirements on page 9.
- For information on the Microsoft Visual C++ requirements, see Microsoft Visual C++ Requirements on page 10.

Web Browser Requirements

See the following sections for more information on the Web browser requirements for Document Retention:

- If you are using Document Retention with the Web Client, see Web Client Browser Requirements on page 12.
- If you are using Document Retention with the Unity Client, see Unity Client Browser Requirements on page 13.

Hardware Requirements

See the following sections for more information on the hardware requirements for Document Retention:

- If you are using Document Retention with the OnBase Client, see Client Retrieval Workstation Hardware Requirements on page 13.
- If you are using Document Retention the Web Client, see Web Client Hardware Requirements on page 20.
- If you are using Document Retention with the Unity Client, see Unity Client Platform Hardware Requirements on page 21.
- If you are setting up a dedicated processing workstation, see Processing Workstation Minimum Hardware Requirements on page 14.

The following sections outline requirements information specific to Document Tracking in OnBase Foundation EP3. For general requirements information that applies to both Document Tracking and other modules, see the appropriate sections in General Requirements Considerations on page 1.

Database Requirements

See Database Requirements on page 6.

Operating System Requirements

See the following sections for more information on the operating system requirements for Document Tracking:

- For information on the supported desktop operating systems, see the **Unity Client** table column in Supported Desktop Operating Systems on page 9.
- For information on the Microsoft .NET Framework requirements, see Microsoft .NET Framework Requirements on page 9.
- For information on the Microsoft Visual C++ requirements, see Server C++ Requirements on page 10.
- For information on how Windows User Account Control (UAC) can impact modifications made to configuration files, see Modifying Configuration Files on page 24.

Hyland Software - Microsoft Windows Updates

The developers of OnBase are dedicated to ensuring the regular cumulative updates released by Microsoft[®] are compatible with OnBase. The R&D Department of Hyland Software regularly evaluates the cumulative fixes released and labeled as Critical or Important by Microsoft. The details of the update provided by Microsoft are reviewed for interaction with OnBase, and the update is installed when appropriate for testing its compatibility with OnBase. If you have questions regarding a specific Microsoft cumulative update and its compatibility with OnBase, please contact your support provider.

Windows 10 Updates

For Windows 10 updates, Microsoft has introduced a new release cadence called the Semi Annual Channel (SAC). The SAC reduces the security patch and support cycle for versions of Windows 10 to 30 months. Hyland Software does not expect to encounter incompatibilities with Windows 10 updates, and it does not plan to change its process for the continued release and support of new versions of OnBase because of the new Microsoft SAC cadence. In the unlikely event that a future Windows 10 update introduces an incompatibility that prevents OnBase from operating as designed, Hyland will make commercially reasonable attempts to address the incompatibility in the latest release and the prior release. If an issue is determined to be related to an incompatible version of Windows 10, you may be required to upgrade to the current OnBase release to resolve the issue and maintain compatibility with Windows 10.

Web Browser Requirements

See Unity Client Browser Requirements on page 13.

Hardware Requirements

See Unity Client Platform Hardware Requirements on page 21.

The following sections outline requirements information specific to Document Transfer in OnBase Foundation EP3. For general requirements information that applies to both Document Transfer and other modules, see the appropriate sections in General Requirements Considerations on page 1.

Database Requirements

See Database Requirements on page 6.

Operating System Requirements

See the following sections for more information on the operating system requirements for Document Transfer:

- For information on the supported desktop operating systems, see the appropriate table column for the interface you are using (for example, OnBase Client, Web Client, or Unity Client) in Supported Desktop Operating Systems on page 9.
- For information on the Microsoft .NET Framework requirements, see Microsoft .NET Framework Requirements on page 9.
- For information on the Microsoft Visual C++ requirements, see Microsoft Visual C++ Requirements on page 10.

Document Transfer Service Requirements

The Document Transfer Service requires the following Microsoft Visual C++ Redistributable Packages:

- Microsoft Visual C++ 2012 Redistributable Package (x86)
- Microsoft Visual C++ 2013 Redistributable Package (x86)
- Microsoft Visual C++ 2019 Redistributable Package (x86)

Additional Module Requirements

Document Transfer requires the OnBase application server. If DocPop is going to be used to retrieve documents for which only the metadata is replicated, you must also have the OnBase web server.

Note: The sending and receiving sites must be using the same version of OnBase. Document Transfer cannot transfer files between different versions of OnBase.

The following sections outline requirements information specific to EDI 810 Processor in OnBase Foundation EP3. For general requirements information that applies to both EDI 810 Processor and other modules, see the appropriate sections in General Requirements Considerations on page 1.

Database Requirements

See Database Requirements on page 6.

Operating System Requirements

See the following sections for more information on the operating system requirements for EDI 810 Processor:

- For information on the supported desktop operating systems, see the appropriate table column for the interface you are using (for example, OnBase Client, Web Client, or Unity Client) in Supported Desktop Operating Systems on page 9.
- For information on the Microsoft .NET Framework requirements, see Microsoft .NET Framework Requirements on page 9.
- For information on the Microsoft Visual C++ requirements, see Microsoft Visual C++ Requirements on page 10.

Hardware Requirements

The following sections outline requirements information specific to EDI 835 EOB Processor in OnBase Foundation EP3. For general requirements information that applies to both EDI 835 EOB Processor and other modules, see the appropriate sections in General Requirements Considerations on page 1.

Database Requirements

See Database Requirements on page 6.

Operating System Requirements

See the following sections for more information on the operating system requirements for EDI 835 EOB Processor:

- For information on the supported desktop operating systems, see the appropriate table column for the interface you are using (for example, OnBase Client, Web Client, or Unity Client) in Supported Desktop Operating Systems on page 9.
- For information on the Microsoft .NET Framework requirements, see Microsoft .NET Framework Requirements on page 9.
- For information on the Microsoft Visual C++ requirements, see Microsoft Visual C++ Requirements on page 10.

Hardware Requirements

The following sections outline requirements information specific to EDI 837 Processor in OnBase Foundation EP3. For general requirements information that applies to both EDI 837 Processor and other modules, see the appropriate sections in General Requirements Considerations on page 1.

Database Requirements

See Database Requirements on page 6.

Operating System Requirements

See the following sections for more information on the operating system requirements for EDI 837 Processor:

- For information on the supported desktop operating systems, see the appropriate table column for the interface you are using (for example, OnBase Client, Web Client, or Unity Client) in Supported Desktop Operating Systems on page 9.
- For information on the Microsoft .NET Framework requirements, see Microsoft .NET Framework Requirements on page 9.
- For information on the Microsoft Visual C++ requirements, see Microsoft Visual C++ Requirements on page 10.

Hardware Requirements

The following sections outline requirements information specific to EDI TS 130 Processor in OnBase Foundation EP3. For general requirements information that applies to both EDI TS 130 Processor and other modules, see the appropriate sections in General Requirements Considerations on page 1.

Database Requirements

See Database Requirements on page 6.

Operating System Requirements

See the following sections for more information on the operating system requirements for EDI TS 130 Processor:

- For information on the supported desktop operating systems, see the appropriate table column for the interface you are using (for example, OnBase Client, Web Client, or Unity Client) in Supported Desktop Operating Systems on page 9.
- For information on the Microsoft .NET Framework requirements, see Microsoft .NET Framework Requirements on page 9.
- For information on the Microsoft Visual C++ requirements, see Microsoft Visual C++ Requirements on page 10.

Hardware Requirements

The following sections outline requirements information specific to EDM Services in OnBase Foundation EP3. For general requirements information that applies to both EDM Services and other modules, see the appropriate sections in General Requirements Considerations on page 1.

Database Requirements

See Database Requirements on page 6.

Operating System Requirements

See the following sections for more information on operating system requirements for EDM Services:

- For information on supported server operating systems, see Supported Desktop Operating Systems on page 9.
- For information on the Microsoft .NET Framework requirements, see Microsoft .NET Framework Requirements on page 9.
- For information on the Microsoft Visual C++ requirements for the OnBase Client, Web Client, and Unity Client, see Microsoft Visual C++ Requirements on page 10.

Microsoft Visual C++ Requirements for EDM Briefcase

EDM Briefcase has specific requirements regarding Microsoft Visual C++.

The following Microsoft Visual C++ Redistributable Packages are required:

- Microsoft Visual C++ 2012 Redistributable Package (x86)
- Microsoft Visual C++ 2019 Redistributable Package (x86)

If you are using a 64-bit system, the following Microsoft Visual C++ Redistributable Packages are also required:

- Microsoft Visual C++ 2012 Redistributable Package (x64)
- Microsoft Visual C++ 2019 Redistributable Package (x64)

If not already present on your system, these packages are installed when the **setup.exe** installer is used to install the OnBase Client or Configuration modules.

This package is also installed when the **setup.exe** installer is used to install EDM Briefcase on a workstation.

Web Browser Requirements

The Web Server and both the 32-bit and 64-bit versions of the Application Server are supported on Microsoft Internet Explorer 11 (IE 11) running in IE 11 document mode.

Note: You must ensure that all Windows Server updates are applied.

Note: The EDM Briefcase and Document Templates are only supported in the ActiveX version of the Web Client. The HTML Web Client does not support the EDM Briefcase or Document Templates.

Hardware Requirements

See the following sections for more information on the hardware requirements for EDM Services:

- For OnBase Client hardware requirements, see Client Retrieval Workstation Hardware Requirements on page 13.
- For Web Client hardware requirements, see Web Client Hardware Requirements on page 20.
- For Unity Client hardware requirements, see Unity Client Platform Hardware Requirements on page 21.

Miscellaneous Requirements

See the following sections for general statements on these miscellaneous requirements for EDM Services:

- Third-Party Software Compatibility on page 23
- About Virtual Environments on page 23
- 64-Bit Support Statement on page 24
- Windows User Account Control Statement on page 24
- Modifying Configuration Files on page 24

The following sections outline requirements information specific to E-Forms in OnBase Foundation EP3. For general requirements information that applies to both E-Forms and other modules, see the appropriate sections in General Requirements Considerations on page 1.

Database Requirements

See the following sections for more information on the database requirements for E-Forms:

- For information on supported databases, see Databases Supported on page 6.
- For information on database and file servers, see Database/File Servers on page 8.
- For information on database client and server version compatibility, see Database Client / Server Version Compatibility on page 8.

Operating System Requirements

See the following sections for more information on the operating system requirements for E-Forms:

- For information on the supported desktop operating systems, see the appropriate table column for the interface you are using (for example, OnBase Client, Web Client, or Unity Client) in Supported Desktop Operating Systems on page 9.
- For information on the Microsoft .NET Framework requirements, see Microsoft .NET Framework Requirements on page 9.
- For information on the Microsoft Visual C++ requirements, see Microsoft Visual C++ Requirements on page 10.

Hyland Software - Microsoft Windows Updates

The developers of OnBase are dedicated to ensuring the regular cumulative updates released by Microsoft[®] are compatible with OnBase. The R&D Department of Hyland Software regularly evaluates the cumulative fixes released and labeled as Critical or Important by Microsoft. The details of the update provided by Microsoft are reviewed for interaction with OnBase, and the update is installed when appropriate for testing its compatibility with OnBase. If you have questions regarding a specific Microsoft cumulative update and its compatibility with OnBase, please contact your support provider.

Windows 10 Updates

For Windows 10 updates, Microsoft has introduced a new release cadence called the Semi Annual Channel (SAC). The SAC reduces the security patch and support cycle for versions of Windows 10 to 30 months. Hyland Software does not expect to encounter incompatibilities with Windows 10 updates, and it does not plan to change its process for the continued release and support of new versions of OnBase because of the new Microsoft SAC cadence. In the unlikely event that a future Windows 10 update introduces an incompatibility that prevents OnBase from operating as designed, Hyland will make commercially reasonable attempts to address the incompatibility in the latest release and the prior release. If an issue is determined to be related to an incompatible version of Windows 10, you may be required to upgrade to the current OnBase release to resolve the issue and maintain compatibility with Windows 10.

Web Browser Requirements

See the following sections for more information on the Web browser requirements for E-Forms:

- If you are using E-Forms with the Web Client, see Web Client Browser Requirements on page 12.
- If you are using E-Forms with the Unity Client, see Unity Client Browser Requirements on page 13.

Hardware Requirements

See the following sections for more information on the hardware requirements for E-Forms:

- If you are using E-Forms with the OnBase Client, see Client Retrieval Workstation Hardware Requirements on page 13.
- If you are using E-Forms the Web Client, see Web Client Hardware Requirements on page 20.
- If you are using E-Forms with the Unity Client, see Unity Client Platform Hardware Requirements on page 21.

Third-Party Software Requirements

The ability to create and edit HTML documents is required for the E-Forms module. In many cases, an HTML editor, such as Microsoft Expression Web, is usually used to create HTML forms that are used in OnBase. Notepad, or any text editor, can be used if the user has HTML coding knowledge.

The following sections outline requirements information specific to EIS Workflow Messaging in OnBase Foundation EP3. For general requirements information that applies to both EIS Workflow Messaging and other modules, see the appropriate sections in General Requirements Considerations on page 1.

Microsoft .NET Framework Requirements

For information on the Microsoft .NET Framework requirements, see Microsoft .NET Framework Requirements on page 9.

Microsoft Visual C++ Requirements

For information on the Microsoft Visual C++ requirements, see Microsoft Visual C++ Requirements on page 10.

Miscellaneous Requirements

See the following sections for general statements on these miscellaneous requirements for EIS Workflow Messaging:

- Third-Party Software Compatibility on page 23
- · About Virtual Environments on page 23
- 64-Bit Support Statement on page 24

The following sections outline requirements information specific to Electronic Plan Review in OnBase Foundation EP3. For general requirements information that applies to both Electronic Plan Review and other modules, see the appropriate sections in General Requirements Considerations on page 1.

Database Requirements

See Database Requirements on page 6.

Operating System Requirements

See the following sections for more information on the operating system requirements for Electronic Plan Review:

- For information on the supported desktop operating systems, see the appropriate table column for the interface you are using (for example, OnBase Client, Web Client, or Unity Client) in Supported Desktop Operating Systems on page 9.
- For information on the Microsoft .NET Framework requirements, see Microsoft .NET Framework Requirements on page 9.
- For information on the Microsoft Visual C++ requirements, see Microsoft Visual C++ Requirements on page 10.

Web Browser Requirements

See Web Browser Requirements on page 12 for more information.

Hardware Requirements

See Hardware Requirements on page 130 for more information.

Unity Client Supported Operating Systems

- Windows 8.1
- · Windows Server 2012 R2
- Windows 10
- Windows Server 2016

- · Windows Server 2019
- Windows Server 2019 Server Core (limited support)

Note: As of OnBase Foundation EP3, the Windows 7 and Windows Server 2008 R2 operating systems are no longer supported. If you are using any of these operating systems, you should not upgrade to OnBase Foundation EP3 until you have upgraded to a Windows operating system supported by OnBase. For a complete list of operating systems that are no longer supported, see the **Technical Requirements Overview for New Installations and Upgrades** document.

Plan Review Website Hardware and Browser Requirements

To run the Electronic Plan Review public-facing website, a user's workstation must meet the following requirements:

Web Site Component	Minimum	Recommended
СРИ	1 GHz	
Memory (RAM)	1 GB	2 GB or greater
Free Hard Disk Space (for installing and running the ActiveX Web Client)	200 MB	
Screen Resolution	1024 x 768 (1280 x 800)	1280 x 1024 (1440 x
	Note: Using a lower resolution may result in a loss of functionality.	900 widescreen)
Web Browser	Internet Explorer 11.0FirefoxChromeEdgeHTMLSafari	
Email Platform	MAPI 1.1 Compliant Email Client connection and supporting Active Messaging DLLs	

ENCRYPTED ALPHA KEYWORDS

Overview

The following sections outline requirements information specific to Encrypted Alpha Keywords in OnBase Foundation EP3. For general requirements information that applies to both Encrypted Alpha Keywords and other modules, see the appropriate sections in General Requirements Considerations on page 1.

Database Requirements

See the following sections for more information on the database requirements for Encrypted Alpha Keywords:

- For information on supported databases, see Databases Supported on page 6.
- For information on database and file servers, see Database/File Servers on page 8.
- For information on database client and server version compatibility, see Database Client / Server Version Compatibility on page 8.

Operating System Requirements

See the following sections for more information on the operating system requirements for Encrypted Alpha Keywords:

- For information on the supported desktop operating systems, see the appropriate table column for the interface you are using (for example, OnBase Client, Web Client, or Unity Client) in Supported Desktop Operating Systems on page 9.
- For information on the Microsoft .NET Framework requirements, see Microsoft .NET Framework Requirements on page 9.
- For information on the Microsoft Visual C++ requirements, see Microsoft Visual C++ Requirements on page 10.

Hyland Software - Microsoft Windows Updates

The developers of OnBase are dedicated to ensuring the regular cumulative updates released by Microsoft[®] are compatible with OnBase. The R&D Department of Hyland Software regularly evaluates the cumulative fixes released and labeled as Critical or Important by Microsoft. The details of the update provided by Microsoft are reviewed for interaction with OnBase, and the update is installed when appropriate for testing its compatibility with OnBase. If you have questions regarding a specific Microsoft cumulative update and its compatibility with OnBase, please contact your support provider.

Windows 10 Updates

For Windows 10 updates, Microsoft has introduced a new release cadence called the Semi Annual Channel (SAC). The SAC reduces the security patch and support cycle for versions of Windows 10 to 30 months. Hyland Software does not expect to encounter incompatibilities with Windows 10 updates, and it does not plan to change its process for the continued release and support of new versions of OnBase because of the new Microsoft SAC cadence. In the unlikely event that a future Windows 10 update introduces an incompatibility that prevents OnBase from operating as designed, Hyland will make commercially reasonable attempts to address the incompatibility in the latest release and the prior release. If an issue is determined to be related to an incompatible version of Windows 10, you may be required to upgrade to the current OnBase release to resolve the issue and maintain compatibility with Windows 10.

ENTERPRISE INTEGRATION SERVER

Overview

The following sections outline requirements information specific to Enterprise Integration Server in OnBase Foundation EP3. For general requirements information that applies to both Enterprise Integration Server and other modules, see the appropriate sections in General Requirements Considerations on page 1.

Microsoft .NET Framework Requirements

For information on the Microsoft .NET Framework requirements, see Microsoft .NET Framework Requirements on page 9.

Microsoft Visual C++ Requirements

For information on the Microsoft Visual C++ requirements, see Microsoft Visual C++ Requirements on page 10.

Third-Party Software Requirements

The Enterprise Integration Server requires the Microsoft Windows Communication Foundation (WCF) Line of Business (LOB) Adapter SDK (WCF LOB Adapter SDK). The adapter will be installed during the Microsoft BizTalk installation process, or you can also download the WCF LOB Adapter SDK from http://www.microsoft.com/.

Miscellaneous Requirements

See the following sections for general statements on these miscellaneous requirements for Enterprise Integration Server:

- Third-Party Software Compatibility on page 23
- About Virtual Environments on page 23
- · 64-Bit Support Statement on page 24

ENTERPRISE WEB ACCESS FOR DOCUMENT KNOWLEDGE TRANSFER & COMPLIANCE

Overview

The following sections outline requirements information specific to Enterprise Web Access for Document Knowledge Transfer & Compliance in OnBase Foundation EP3. For general requirements information that applies to both Enterprise Web Access for Document Knowledge Transfer & Compliance and other modules, see the appropriate sections in General Requirements Considerations on page 1.

Database Requirements

See the following sections for more information on the database requirements for Enterprise Web Access for Document Knowledge Transfer & Compliance:

- For information on supported databases, see Databases Supported on page 6.
- For information on database and file servers, see Database/File Servers on page 8.
- For information on database client and server version compatibility, see Database Client / Server Version Compatibility on page 8.

Operating System Requirements

See the following sections for more information on the operating system requirements for Enterprise Web Access for Document Knowledge Transfer & Compliance:

- For information on the supported desktop operating systems, see the OnBase Client, Web Client, and Unity Client table columns in Supported Desktop Operating Systems on page 9.
- For information on the Microsoft .NET Framework requirements, see Microsoft .NET Framework Requirements on page 9.
- For information on Microsoft Visual C++ requirements for the OnBase Client, see General C++ Requirements on page 10.
- For information on Microsoft Visual C++ requirements for the Application/Web server, see Server C++ Requirements on page 10.

Web Browser Requirements

See the following sections for more information on the web browser requirements for Enterprise Web Access for Document Knowledge Transfer & Compliance:

• For information on Web Client browser requirements, see Web Client Browser Requirements on page 12.

Note: Enterprise Web Access for Document Knowledge Transfer & Compliance is not supported for use with the Microsoft Edge web browser.

• For information on Unity Client browser requirements, see Unity Client Browser Requirements on page 13.

Hardware Requirements

See the following sections for more information on the hardware requirements for Enterprise Web Access for Document Knowledge Transfer & Compliance:

- For information on OnBase Client retrieval workstation hardware requirements, see Client Retrieval Workstation Hardware Requirements on page 13.
- For information on Web Client hardware requirements, see Web Client Hardware Requirements on page 20.

Note: Enterprise Web Access for Document Knowledge Transfer & Compliance is not supported for use with the Microsoft Edge web browser.

• For information on Unity Client hardware requirements, see Unity Client Platform Hardware Requirements on page 21.

The following sections outline requirements information specific to Event Relay Server in OnBase Foundation EP3. For general requirements information that applies to both Event Relay Server and other modules, see the appropriate sections in General Requirements Considerations on page 1.

Database Requirements

See Database Requirements on page 6.

Operating System Requirements

See the following sections for more information on operating system requirements for Event Relay Server:

- For information on supported server operating systems, see Supported Desktop Operating Systems on page 9.
- For information on the Microsoft .NET Framework requirements, see Microsoft .NET Framework Requirements on page 9.
- For information on the Microsoft Visual C++ requirements, see Microsoft Visual C++ Requirements on page 10.

Miscellaneous Requirements

See the following sections for general statements on these miscellaneous requirements for Event Relay Server:

- Third-Party Software Compatibility on page 23
- About Virtual Environments on page 23
- 64-Bit Support Statement on page 24
- Windows User Account Control Statement on page 24
- · Modifying Configuration Files on page 24

EXCEPTION REPORTS

Overview

There are no requirements specific to Exception Reports in OnBase Foundation EP3. For general requirements information that applies to both Exception Reports and other modules, see the appropriate sections in General Requirements Considerations on page 1.

The following sections outline requirements information specific to Express Scanning in OnBase Foundation EP3. For general requirements information that applies to both Express Scanning and other modules, see the appropriate sections in General Requirements Considerations on page 1.

Database Requirements

See Database Requirements on page 6.

Operating System Requirements

See the following sections for more information on the operating system requirements for Express Scanning:

- For information on the supported desktop operating systems, see the **OnBase Client** table column in Supported Desktop Operating Systems on page 9.
- For information on the Microsoft .NET Framework requirements, see Microsoft .NET Framework Requirements on page 9.
- For information on the Microsoft Visual C++ requirements, see Server C++ Requirements on page 10.
- For information on how Windows User Account Control (UAC) can impact
 modifications made to the Express Scanning configuration file, see Modifying
 Configuration Files on page 24.

Web Browser Requirements

See Server Browser Requirements on page 13.

Hardware Requirements

Client Scanning Workstation Hardware Requirements

Hardware	Minimum	Recommended
CPU	1 GHz	2 GHz or faster
Memory (RAM)	512 MB	2 GB or greater
Free Hard Disk Space (total for installation itself and post-installation files)	2 GB	2 GB or greater
Screen Resolution	1280 x 768	1280 x 1024 (1440 x 900 widescreen)
Scanner	TWAIN compliant	

EXTERNAL ACCESS CLIENT

Overview

The following sections outline requirements information specific to the External Access Client in OnBase Foundation EP3. For general requirements information that applies to both the External Access Client and other modules, see the appropriate sections in General Requirements Considerations on page 1.

General Requirements

The External Access Client requires an OnBase Web Server, an Application Server, and the Workflow and StatusView modules.

The following sections outline requirements information specific to External Mail Services in OnBase Foundation EP3. For general requirements information that applies to both External Mail Services and other modules, see the appropriate sections in General Requirements Considerations on page 1.

Database Requirements

See Database Requirements on page 6.

Operating System Requirements

See the following sections for more information on the operating system requirements for External Mail Services:

- For information on the supported desktop operating systems, see the appropriate table column for the interface you are using (for example, OnBase Client, Web Client, or Unity Client) in Supported Desktop Operating Systems on page 9.
- For information on the Microsoft .NET Framework requirements, see Microsoft .NET Framework Requirements on page 9.
- For information on the Microsoft Visual C++ requirements, see Microsoft Visual C++ Requirements on page 10.

Hardware Requirements

See Client Retrieval Workstation Hardware Requirements on page 13.

Third-Party Software

- IBM Lotus Notes 8.0 or greater; supports a direct link and can also utilize a
 Messaging Application Programming Interface (MAPI) connection using Windows
 Messaging Services (WMS).
- Novell GroupWise 8.0 or greater; requires a MAPI connection using WMS.

Note: Using Novell GroupWise 8.0.2 or 12.0.0 is not recommended due to a known issue in which attachments are duplicated.

Supported versions of Microsoft Outlook.

• SMTP/ POP (Simple Mail Transfer Protocol) - a protocol for sending email messages between servers. Most email systems that send mail over the Internet use SMTP to send messages from one server to another. The messages can then be retrieved with an email client using either POP or IMAP. In addition, SMTP is generally used to send messages from a mail client to a mail server. This is why you need to specify both the POP or IMAP server and the SMTP server when you configure your email application.

Note: SMTP is currently not supported in the Unity Client or Web Client.

Note: OnBase External Mail Services respects restrictions set by third-party email systems (such as file attachment size limits). This may result in a situation where the user is presented with the OnBase **Mail Message** dialog box instead of the email program's native format.

The following sections outline requirements information specific to FHIR in OnBase Foundation EP3. For general requirements information that applies to both FHIR and other modules, see the appropriate sections in General Requirements Considerations on page 1.

Database Requirements

See Database Requirements on page 6.

Operating System Requirements

See the following sections for more information on operating system requirements for the Application Server:

- For information on supported server operating systems, see Supported Desktop Operating Systems on page 9.
- For information on the Microsoft .NET Framework requirements, see Microsoft .NET Framework Requirements on page 9.
- For information on the Microsoft Visual C++ requirements, see Microsoft Visual C++ Requirements on page 10.

Web Browser Requirements

See Server Browser Requirements on page 13.

Hardware Requirements

See 64-Bit Server Hardware Requirements on page 17.

The following sections outline requirements information specific to FolderPop in OnBase Foundation EP3. For general requirements information that applies to both FolderPop and other modules, see the appropriate sections in General Requirements Considerations on page 1.

Prerequisites

FolderPop has the following prerequisites:

- · The Web Server must be licensed and installed.
- The user must exist in the OnBase user configuration.
- FolderPop must be in the <appnet/FolderPop> folder of a standard OnBase ASP.NET
 Web Server installation. This location cannot be modified.
- The Web Server's Web.config file must specify the name of the OnBase data source to use with FolderPop.

See the Web Server module reference guide for Web Server requirements.

Operating System Requirements

See the following sections for more information on the operating system requirements for FolderPop:

- For information on the supported operating systems, see the **Web Client** table column in Supported Desktop Operating Systems on page 9.
- For information on the Microsoft .NET Framework requirements, see Microsoft .NET Framework Requirements on page 9.
- For information on the Microsoft Visual C++ requirements, see Server C++ Requirements on page 10.

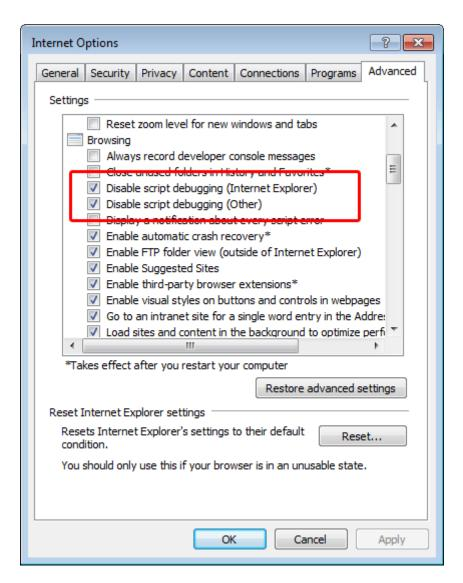
Web Browser Requirements

For web browser requirements for FolderPop, see Web Client Browser Requirements on page 12.

See the following sections for additional web browser configuration required for FolderPop.

Internet Explorer Disable Script Debugging

Internet Explorer Settings must have **Disable Script Debugging (Internet Explorer)** and **Disable Script Debugging (Other)** checked (from Internet Explorer, select **Tools** | **Internet Options...** | **Advanced**):

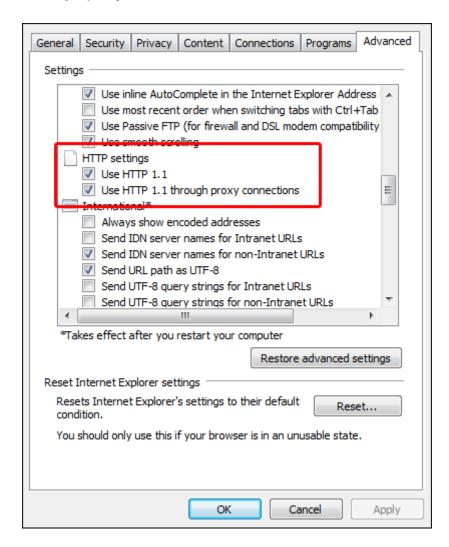


Proxy Server Setup

Ensure the following items are configured when using a Proxy Server:

Server side — If the Web server is using a proxy server, verify that the proxy is setup with HTTP 1.1.

Client side — In Internet Explorer, please ensure that **HTTP 1.1 through proxy connections** is checked when using a proxy.



Hardware Requirements

For hardware requirements for FolderPop, see Web Client Browser Requirements on page 12.

Miscellaneous Requirements

See the following sections for general statements on these miscellaneous requirements for FolderPop:

- Third-Party Software Compatibility on page 23
- About Virtual Environments on page 23

- 64-Bit Support Statement on page 24
- Windows User Account Control Statement on page 24

The following sections outline requirements information specific to Front Office Scanning in OnBase Foundation EP3. For general requirements information that applies to both Front Office Scanning and other modules, see the appropriate sections in General Requirements Considerations on page 1.

Database Requirements

See Database Requirements on page 6.

Operating System Requirements

See the following sections for more information on the operating system requirements for Front Office Scanning:

- For information on the supported desktop operating systems, see the **OnBase Client** table column in Supported Desktop Operating Systems on page 9.
- For information on the Microsoft .NET Framework requirements, see Microsoft .NET Framework Requirements on page 9.
- For information on the Microsoft Visual C++ requirements, see Server C++ Requirements on page 10.
- For information on how Windows User Account Control (UAC) can impact modifications made to the Front Office Scanning configuration file, see Modifying Configuration Files on page 24.

Web Browser Requirements

See Server Browser Requirements on page 13.

Hardware Requirements

See the following sections for more information on the hardware requirements for Front Office Scanning:

- For information on the hardware requirements for the 32-bit Application Server, see 32-Bit Server Hardware Requirements on page 16.
- For information on the hardware requirements for the 64-bit Application Server, see 64-Bit Server Hardware Requirements on page 17.

Client Scanning Workstation Hardware Requirements

Hardware	Minimum	Recommended
CPU	1 GHz	2 GHz or faster
Memory (RAM)	512 MB	2 GB or greater
Free Hard Disk Space (total for installation itself and post-installation files)	2 GB	2 GB or greater
Screen Resolution	1280 x 768	1280 x 1024 (1440 x 900 widescreen)
Scanner	TWAIN compliant	

Additional Requirements Considerations Creating the Automated Console Registry Settings

Typically, when configuring a Front Office Scanning/Application Enabler Automated Console solution, an administrator would manually log on the Front Office Scanning client once during configuration in order to create the **LastLocation** registry key that allows the Front Office Scanning client to automatically launch.

However, when Windows UAC is enabled, be aware that UAC may, depending on the rights of the administrator, prevent the administrator from adding/modifying registry settings.

There are two potential solutions to this issue:

- When UAC is Set at the Default Level. When manually launching Front Office Scanning as part of the Automated Console mode configuration, the Front Office Scanning client must be launched as an administrator (that is, a user with administrator rights must right-click the shortcut to the Front Office Scanning client and select Run as Administrator) in order to create the LastLocation registry key.
- When UAC is Set at the Lowest Level. When manually launching Front Office Scanning as part of the Automated Console mode configuration, the Front Office Scanning client can be launched by any non-administrator to create the LastLocation registry key.

FULL-TEXT INDEXING SERVER FOR AUTONOMY

Overview

The following sections outline requirements information specific to Autonomy IDOL in OnBase Foundation EP3. For general requirements information that applies to both Autonomy IDOL and other modules, see the appropriate sections in General Requirements Considerations on page 1.

Full-Text Indexing Server for Autonomy IDOL includes the Hyland Autonomy IDOL server specifically designed for use with OnBase. An existing Autonomy IDOL installation cannot be leveraged for use with OnBase.

Firewall Configuration

If a firewall is used on the Hyland Autonomy IDOL server or OnBase Application server, the following ports must be open to allow communication:

- 7000
- 9000
- 9001
- 9050

If these ports are not open, Full-Text Indexing Server for Autonomy IDOL will not function correctly.

Microsoft Visual C++ Requirements

Full-Text Indexing Server for Autonomy IDOL requires the 64-bit versions of the following Microsoft Visual C++ Redistributable Packages:

- Microsoft Visual C++ 2005
- Microsoft Visual C++ 2010
- Microsoft Visual C++ 2012
- · Microsoft Visual C++ 2013
- Microsoft Visual C++ 2015
- Microsoft Visual C++ 2019

The setup executables (**setup.exe**) for the Hyland Autonomy IDOL Server and the Hyland Full-Text Indexing Service detect these requirements and install the required versions, if necessary.

Server Supported Operating Systems

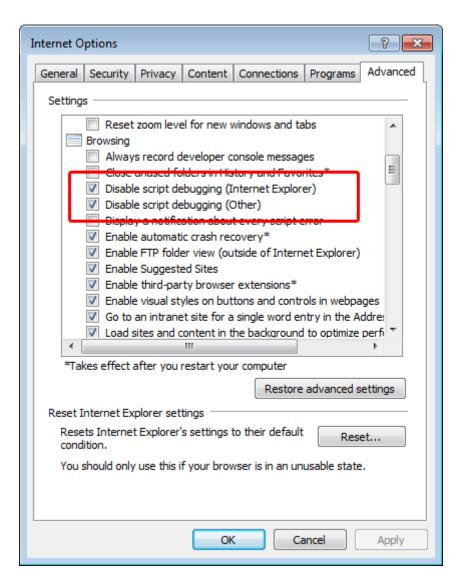
For the OnBase Application Server and Web Server, the following operating systems are supported:

- Microsoft Windows Server 2012 R2 (x64)
- Microsoft Windows Server 2016 (x64)
- Microsoft Windows Server 2019 (x64)
- Microsoft Windows Server 2019 Server Core (limited support)

Additional Settings

Internet Explorer Disable Script Debugging

Internet Explorer Settings must have **Disable Script Debugging (Internet Explorer)** and **Disable Script Debugging (Other)** checked (from Internet Explorer, select **Tools** | **Internet Options...** | **Advanced**):




Proxy Server Setup

Ensure the following items are configured when using a Proxy Server:

Server side — If the Web server is using a proxy server, verify that the proxy is setup with HTTP 1.1.

Client side — In Internet Explorer, please ensure that **HTTP 1.1 through proxy connections** is checked when using a proxy.



Additional Information on Windows User Account Control

For the full statement on Windows UAC, see Windows User Account Control Statement on page 24. The following is additional information concerning Windows UAC for the Autonomy IDOL.

The Autonomy IDOL Configuration utility must be launched with elevated administrator privileges if Windows User Account Control (UAC) is enabled.

To launch the Autonomy IDOL Configuration utility as an administrator, right click the executable or the shortcut to it and select **Run as administrator** from the right-click menu.

The following sections outline requirements information specific to Full Text Search in OnBase Foundation EP3. For general requirements information that applies to both Full Text Search and other modules, see the appropriate sections in General Requirements Considerations on page 1.

Full Text Search Requirements

Full-Text Search uses a Hyland Full-Text Server. This section includes information on the requirements of the Hyland Full-Text Server.

The Hyland Full-Text Server is a 64-bit application and requires a 64-bit server. Full-Text Search also requires other OnBase modules that may have separate requirements.

- For the requirements of the OnBase Application Server, see the Application Server module reference guide.
- For the requirements of the Hyland OCR Engine, see the **Batch OCR** module reference guide.
- For the requirements of the OnBase Client, Web Client, and Unity Client, see the corresponding client module reference guides.

Database Requirements

See Database Requirements on page 6.

Hyland Full-Text Server Supported Operating Systems

The following operating systems are supported for use with the Hyland Full-Text Server:

- Microsoft Windows Server 2012 RS (64-bit)
- Microsoft Windows Server 2016 (64-bit)

Hardware Requirements

See Hyland Full-Text Server Requirements on page 19.

Load Balancing

This module supports load balancing across multiple Web Servers and Application Servers. Load balancers must support either IP-based or cookie-based load balancing (also referred to as layer-3, layer-4, and layer-7 load balancing). Load balancers also must be configured to use persistent session (or sticky session) load balancing. For information about configuring your load balancer, refer to its documentation. For information about configuring OnBase modules for load balancing, refer to the Web Server module reference guide.

Full-Text Search supports load balancing across multiple Application Servers. Load balancers must support either IP-based or cookie-based load balancing (also referred to as layer-3, layer-4, and layer-7 load balancing).

The following sections outline requirements information specific to Gateway Caching Server in OnBase Foundation EP3. For general requirements information that applies to both Gateway Caching Server and other modules, see the appropriate sections in General Requirements Considerations on page 1.

Operating System Requirements

See the following sections for more information on operating system requirements for Gateway Caching Server:

- For information on supported server operating systems, see Supported Desktop Operating Systems on page 9.
- For information on the Microsoft .NET Framework requirements, see Microsoft .NET Framework Requirements on page 9.
- For information on the Microsoft Visual C++ requirements, see Microsoft Visual C++ Requirements on page 10.

Web Browser Requirements

See Server Browser Requirements on page 13.

Hardware Requirements

See 32-Bit Server Hardware Requirements on page 16.

Server Hard Drive Configuration

Because the Gateway Caching Server closely resembles a server hosting the Disk Groups, its hard drive configuration must be appropriate for processing document requests. Use fast storage for the cache location. Fast storage often can be achieved using drives in a RAID or spanned configuration.

Load Balancing

The Gateway Caching Server is supported in a load-balanced environment. If you configure load balancing, ensure all load-balanced Gateway Caching Servers point to the same network cache location. There should be only one cache per geographic gateway location.

Each Gateway Caching Server must be installed on a separate machine. Load balancing with multiple gateways on the same machine is not supported.

For more information on load balancing, see the **Application Server** module reference guide.

The following sections outline requirements information specific to the HL7 module in OnBase Foundation EP3. For general requirements information that applies to both HL7 and other modules, see the appropriate sections in General Requirements Considerations on page 1.

Database Requirements

See Database Requirements on page 6.

Operating System Requirements

See the following sections for more information on the operating system requirements for HL7:

- For information on the supported desktop operating systems, see the **OnBase Client** table column in Supported Desktop Operating Systems on page 9.
- For information on the Microsoft .NET Framework requirements, see Microsoft .NET Framework Requirements on page 9.
- For information on the Microsoft Visual C++ requirements, see Microsoft Visual C++ Requirements on page 10.

Hardware Requirements

See OnBase Client Hardware Requirements on page 13.

HL7 Message Transport Protocol

HL7 messages sent to OnBase must be sent using Minimal Lower Layer Protocol (MLLP), a common HL7 transport protocol that uses TCP/IP.

HL7 messages sent by OnBase also use MLLP formatting. Because this behavior is not configurable, ensure your export destinations are able to receive and process messages using MLLP.

The following sections outline requirements information specific to Host Enabler in OnBase Foundation EP3. For general requirements information that applies to both Host Enabler and other modules, see the appropriate sections in General Requirements Considerations on page 1.

Database Requirements

See the following sections for more information on the database requirements for Host Enabler:

- For information on supported databases, see Databases Supported on page 6.
- For information on database and file servers, see Database/File Servers on page 8.
- For information on database client and server version compatibility, see Database Client / Server Version Compatibility on page 8.

Operating System Requirements

See the following sections for more information on the operating system requirements for Host Enabler:

- For information on the supported desktop operating systems, see the appropriate table column for the interface you are using (for example, OnBase Client, Web Client, or Unity Client) in Supported Desktop Operating Systems on page 9.
- For information on the Microsoft .NET Framework requirements, see Microsoft .NET Framework Requirements on page 9.
- For information on the Microsoft Visual C++ requirements, see Microsoft Visual C++ Requirements on page 10.

Hardware Requirements

For more information on the hardware requirements for using Host Enabler with the OnBase Client, see Client Retrieval Workstation Hardware Requirements on page 13.

HYLAND OFFICE PRODUCTS INSTALLERS

Overview

The following sections outline requirements information specific to Hyland Office Products Installers in OnBase Foundation EP3. For general requirements information that applies to both Hyland Office Products Installers and other modules, see the appropriate sections in General Requirements Considerations on page 1.

Operating System Requirements

See the following sections for more information on the operating system requirements for Office Business Application for 2019:.

- For information on the Microsoft .NET Framework requirements, see Microsoft .NET Framework Requirements on page 9.
- For information on the Microsoft Visual C++ requirements for the Application and Web Servers, see Server C++ Requirements on page 10.

User Permissions

You must be logged on to the installation machine with administrator privileges in order to use the Hyland Office Products installer.

Note: The Hyland Office Products installer must be run with elevated administrator privileges, even if the user currently logged in is an administrator.

If you are installing a deployment package to be delivered to a client workstation using ClickOnce, any user on the client workstation can install the deployed package as long as they have sufficient rights to access the package on the deployment server.

Client Machine

Microsoft Visual Studio 2010 Tools for Office Runtime must be installed on client machines prior to deployment. **Microsoft Visual Studio 2010 Tools for Office Runtime** can be obtained from the Microsoft Download Center at http://www.microsoft.com/downloads. The x86 version is required for 32-bit versions of Windows; the x64 version is required for 64-bit versions of Windows.

Note: Microsoft Visual Studio 2010 Tools for Office Runtime can also be installed by the **Hyland Office Integration Dependencies** installer for ClickOnce deployments, or by using setup.exe to run the MSI installer for the Office Business Application module.

The following sections outline requirements information specific to IA Connect in OnBase Foundation EP3. For general requirements information that applies to both IA Connect and other modules, see the appropriate sections in General Requirements Considerations on page 1.

Required Modules

The following OnBase modules are required for IAConnect:

- · Application Server
- Client
- · Report Services
- · Single Sign-On for Microsoft Active Directory Service
- · Unity Client
- · Web Client
- · Web Server
- Workflow
- Workflow Approval Management

Costpoint Versions Supported

- · Costpoint 6
- · Costpoint 7

Tested in the following minor versions:

- 7.0
- 7.0.1
- 7.1
- 7.1.1

Caution: Other minor versions of Costpoint have not been tested with IAConnect. Performing acceptance testing is recommended before deploying in a production environment.

Client Limitations

The following ad hoc tasks are not supported in the OnBase Client. The Unity Client is required to use these ad hoc tasks.

Workflow Queue	Ad Hoc Tasks
AP Initial Review Queue	Assign 1st Level ApproversManually Assign Route/Approvers
Approvals Admin Queue	Manually Assign Route/Approvers
Supervisor Queue	Assign 1st Level ApproversManually Assign Route/Approvers

The following sections outline requirements information specific to the IHE Solutions module in OnBase Foundation EP3. For general requirements information that applies to both IHE and other modules, see the appropriate sections in General Requirements Considerations on page 1.

Database Requirements

See Database Requirements on page 6.

Operating System Requirements

See the following sections for more information on the operating system requirements for IHE:

- For information on the supported desktop operating systems, see the **OnBase Client** table column in Supported Desktop Operating Systems on page 9.
- For information on the Microsoft .NET Framework requirements, see Microsoft .NET Framework Requirements on page 9.
- For information on the Microsoft Visual C++ requirements, see Microsoft Visual C++ Requirements on page 10.

Hardware Requirements

See OnBase Client Hardware Requirements on page 13.

The following sections outline requirements information specific to Image Forms in OnBase Foundation EP3. For general requirements information that applies to both Unity Forms and other modules, see the appropriate sections in General Requirements Considerations on page 1.

Database Requirements

See Databases Supported on page 6.

Operating System Requirements

See the following sections for more information on the operating system requirements for Image Forms:

- For information on the supported desktop operating systems, see the Unity Client table column in Supported Desktop Operating Systems on page 9.
- For information on the Microsoft .NET Framework requirements, see Microsoft .NET Framework Requirements on page 9.
- For information on the Microsoft Visual C++ requirements, see Server C++ Requirements on page 10.

Server and Core Services Hardware Requirements

See Unity Client Platform Hardware Requirements on page 21.

Web Browser Requirements

Fully supported browsers for forms include the following major browsers. For the best experience with these forms, one of the following browsers is recommended:

- · Microsoft Internet Explorer 11
- Microsoft Edge (EdgeHTML 16 and greater)
- · Google Chrome 80 and greater
- · Mozilla Firefox 68 and greater
- Apple Safari 13.0 and greater

While other browsers and older versions of the above browsers can be used for submitting Shared Forms, full testing is recommended as some features may not be available and functionality may be degraded.

Image Forms

The following sections outline requirements information specific to Image Statements in OnBase Foundation EP3. For general requirements information that applies to both Image Statements and other modules, see the appropriate sections in General Requirements Considerations on page 1.

Database Requirements

See Database Requirements on page 6.

Operating System Requirements

See the following sections for more information on the operating system requirements for Image Statements:

- For information on the supported desktop operating systems, see the appropriate table column for the interface you are using (for example, OnBase Client, Web Client, or Unity Client) in Supported Desktop Operating Systems on page 9.
- For information on the Microsoft .NET Framework requirements, see Microsoft .NET Framework Requirements on page 9.
- For information on the Microsoft Visual C++ requirements, see Microsoft Visual C++ Requirements on page 10.

Hardware Requirements

If you are setting up a processing workstation, see Processing Workstation Minimum Hardware Requirements on page 14.

The following sections outline requirements information specific to the Integrated Office Viewer in OnBase Foundation EP3. For general requirements information that applies to both the Integrated Office Viewer and other modules, see the appropriate sections in General Requirements Considerations on page 1.

Operating System Requirements

See the following sections for more information on the operating system requirements for Office Business Application for 2019:

 For information on the Microsoft Visual C++ requirements for the Application and Web Servers, see Server C++ Requirements on page 10.

Integrated Office Viewer Requirements

To use the Module Name, it is required to configure the WOPI endpoint in the Application Server's web.config file. To configure the WOPI endpoint, you must have:

- · A functioning Microsoft Office environment, consisting of one of the following:
 - · Microsoft Office Online Server farm
 - Microsoft Office for the web (Office 365)
- · A functioning OnBase Application Server

Additionally, if you are integrating with Microsoft Office for the web (Office 365), you must register your solution with Hyland Software and receive a tenant ID code, which is needed to enable Hyland Broker for Microsoft Office settings. For more information on registering your solution, contact your first line of support.

To install the OnBase Application Server, see the **Application Server** module reference guide. Information on installation and configuration of the Microsoft Office servers or subscriptions is available from Microsoft.

Supported File Types with the Integrated Office Viewer

To view and edit some of the supported document types in OnBase using the OnBase Integrated Office Viewer, the OnBase WOPI endpoint must be configured to integrate with the Microsoft Office Online Server or Office for the web.

This table shows the file-access level for OpenDocument and Microsoft Office documents that are displayed in the OnBase Integrated Office Viewer in the OnBase clients.

File Type	Microsoft Office Online Server or Office for the web	
Microsoft Excel		
ods	view and edit	
xls	read-only	
xlsb	read-only	
xlsm	read-only	
xlsx	view and edit	
Microsoft PowerPoint		
odp	view and edit	
pot	read-only	
potm	read-only	
potx	read-only	
pps	read-only	
ppsm	read-only	
ppsx	read-only	
ppt	read-only	
pptm	read-only	
pptx	view and edit	
Microsoft Word		
doc	read-only	
docm	read-only	
docx	view and edit	
dot	read-only	
dotm	read-only	
dotx	read-only	

File Type	Microsoft Office Online Server or Office for the web
odt	view and edit

Integration for 3M CAC

Overview

The following requirements information is specific to Integration for 3M CAC in OnBase Foundation EP3.

Integration for 3M CAC also requires the OnBase Application Server and the OnBase HL7 Module. For requirements information that applies to these modules and others, see the appropriate sections in General Requirements Considerations on page 1.

Third-Party Software Requirements

Integration for 3M CAC requires the 3M 360 Encompass System (July 2013 SP2 or higher).

Contact your 3M support team to ensure your 3M 360 Encompass solution meets the requirements for the Integration for 3M CAC.

The following sections outline requirements information specific to Accela in OnBase Foundation EP3. For general requirements information that applies to both Accela and other modules, see the appropriate sections in General Requirements Considerations on page 1.

Database Requirements

See Database Requirements on page 6.

Operating System Requirements

See the following sections for more information on the operating system requirements for Accela:

- For information on the supported desktop operating systems, see the appropriate table column for the interface you are using (for example, OnBase Client, Web Client, or Unity Client) in Supported Desktop Operating Systems on page 9.
- For information on the Microsoft .NET Framework requirements, see Microsoft .NET Framework Requirements on page 9.
- For information on the Microsoft Visual C++ requirements, see Microsoft Visual C++ Requirements on page 10.

Third-Party Software Requirements

Accela Automation is required to use the Integration for Accela Automation.

INTEGRATION FOR ALLSCRIPTS HOMECARE

Overview

The following sections outline requirements information specific to Integration for Allscripts Homecare in OnBase Foundation EP3. For general requirements information that applies to both Integration for Allscripts Homecare and other modules, see the appropriate sections in General Requirements Considerations on page 1.

Database Requirements

See the following sections for more information on the database requirements for Integration for Allscripts Homecare:

- For information on supported databases, see Databases Supported on page 6.
- For information on database and file servers, see Database/File Servers on page 8.

Operating System Requirements

See the following sections for more information on the operating system requirements for Integration for Allscripts Homecare:

- For information on the supported desktop operating systems, see the **Unity Client** table column in Supported Desktop Operating Systems on page 9.
- For information on the Microsoft .NET Framework requirements, see Microsoft .NET Framework Requirements on page 9.

Microsoft Visual C++ Requirements

One or more versions of the Microsoft Visual C++ Redistributable Package are required. If not already present on your system, the required packages are installed when the **setup.exe** installer is used to install this module.

Each workstation where the module will be installed requires the following Microsoft Visual C++ Redistributable Packages:

- Microsoft Visual C++ 2005 Redistributable Package (x86)
- Microsoft Visual C++ 2012 Redistributable Package (x86/x64)
- Microsoft Visual C++ 2019 Redistributable Package (x86/x64)

Hyland Software - Microsoft Windows Updates

The developers of OnBase are dedicated to ensuring the regular cumulative updates released by Microsoft[®] are compatible with OnBase. The R&D Department of Hyland Software regularly evaluates the cumulative fixes released and labeled as Critical or Important by Microsoft. The details of the update provided by Microsoft are reviewed for interaction with OnBase, and the update is installed when appropriate for testing its compatibility with OnBase. If you have questions regarding a specific Microsoft cumulative update and its compatibility with OnBase, please contact your support provider.

Windows 10 Updates

For Windows 10 updates, Microsoft has introduced a new release cadence called the Semi Annual Channel (SAC). The SAC reduces the security patch and support cycle for versions of Windows 10 to 30 months. Hyland Software does not expect to encounter incompatibilities with Windows 10 updates, and it does not plan to change its process for the continued release and support of new versions of OnBase because of the new Microsoft SAC cadence. In the unlikely event that a future Windows 10 update introduces an incompatibility that prevents OnBase from operating as designed, Hyland will make commercially reasonable attempts to address the incompatibility in the latest release and the prior release. If an issue is determined to be related to an incompatible version of Windows 10, you may be required to upgrade to the current OnBase release to resolve the issue and maintain compatibility with Windows 10.

Web Browser Requirements

See Unity Client Browser Requirements on page 13 for information on Unity Client web browser requirements.

Hardware Requirements

See Unity Client Platform Hardware Requirements on page 21 for information on Unity Client hardware requirements.

Digital Input Device Compatibility

Digital input devices, such as scanners and digital cameras, can use the Windows Image Acquisition (WIA) driver model. Depending on the module being used, devices that use TWAIN, Kofax, or ISIS can also be used.

To use Windows Image Acquisition (WIA) digital input devices to acquire images, the WIA Windows service must be configured with an **Automatic** or **Manual** Startup Type. For more information on WIA, including a complete list of devices compatible with WIA, see http://www.microsoft.com.

For more information on the TWAIN standard for image acquisition devices, see http://www.twain.org.

SQL Server Compact 3.5

Each workstation where the module will be installed requires Microsoft SQL Server Compact 3.5 SP1 (or later service pack). Microsoft SQL Server Compact 3.5 SP1 is automatically installed when running the module installer. It is also automatically installed when installing the Unity Client.

The module uses SQL Server Compact for your workstation's database. This database is limited to 4 GB.

Third-Party Software Requirements

Version 6.1 or a later version of the Allscripts Homecare application is the only third-party software required to use the Integration for Allscripts Homecare.

The Allscripts Can Synchronize Allscripts AllDocs and Allscripts AllDocs privileges must be set to Allow.

INTEGRATION FOR AZTECA CITYWORKS SERVER

Overview

The following sections outline requirements information specific to the Integration for Azteca Cityworks Server in OnBase Foundation EP3. For general requirements information that applies to both the Integration for Azteca Cityworks Server and other modules, see the appropriate sections in General Requirements Considerations on page 1.

Database Requirements

See Database Requirements on page 6.

Operating System Requirements

See the following sections for more information on the operating system requirements for the Integration for Azteca Cityworks Server:

- For information on the supported desktop operating systems, see the appropriate table column for the interface you are using (for example, OnBase Client, Web Client, or Unity Client) in Supported Desktop Operating Systems on page 9.
- For information on the Microsoft .NET Framework requirements, see Microsoft .NET Framework Requirements on page 9.
- For information on the Microsoft Visual C++ requirements, see Microsoft Visual C++ Requirements on page 10.

Web Browser Requirements

See Unity Client Browser Requirements on page 13 for more information on the Web browser requirements for the Integration for Azteca Cityworks Server.

Hardware Requirements

See Server and Core Services Hardware Requirements on page 16 for more information on the hardware requirements for the Integration for Azteca Cityworks Server.

Third Party Software Requirements

The Integration for Azteca Cityworks Server requires the following third party software:

- Esri ArcGIS for Desktop Advanced, ArcGIS for Desktop Standard, ArcGIS for Desktop Basic, ArcInfo, ArcView, or ArcEditor version 9.3.1 to 10.0 SP1
- · Azteca Cityworks 14

Note: The Integration for Azteca Cityworks Server is supported for use with the **Office** mode of Azteca Cityworks. It is not supported for use in the **Field** or **Respond** modes.

Integration for Biscom FAXCOM

Overview

Caution: In order for the Integration for Biscom FAXCOM to correctly import faxes, the Fax Connector Service must write a status note to the **Notes** field on the FAXCOM server. This means that all existing data in the **Notes** field will be overwritten when the Fax Connector Service polls for faxes to import. It also means that if the **Notes** field is altered after the Integration for FAXCOM is installed and running, previously archived faxes may be archived again by the service.

The following sections outline requirements information specific to Integration for Biscom FAXCOM in OnBase Foundation EP3. For general requirements information that applies to both Integration for Biscom FAXCOM and other modules, see the appropriate sections in General Requirements Considerations on page 1.

Operating System Requirements

For information on the Microsoft .NET Framework requirements, see Microsoft .NET Framework Requirements on page 9.

Integration for Corelation Inc. KeyStone

Overview

The following sections outline requirements information specific to the Integration for Corelation Inc. KeyStone in OnBase Foundation EP3. For general requirements information that applies to both the Integration for Corelation Inc. KeyStone and other modules, see the appropriate sections in General Requirements Considerations on page 1.

Database Requirements

See Database Requirements on page 6.

Operating System Requirements

See the following sections for more information on the operating system requirements for the Integration for Corelation Inc. KeyStone:

- For information on the supported desktop operating systems, see the appropriate table column for the interface you are using (for example, OnBase Client, Web Client, or Unity Client) in Supported Desktop Operating Systems on page 9.
- For information on the Microsoft .NET Framework requirements, see Microsoft .NET Framework Requirements on page 9.
- For information on the Microsoft Visual C++ requirements, see Microsoft Visual C++ Requirements on page 10.

Web Browser Requirements

See Unity Client Browser Requirements on page 13 for more information on the Web browser requirements for the Integration for Corelation Inc. KeyStone.

Hardware Requirements

See Server and Core Services Hardware Requirements on page 16 for more information on the hardware requirements for the Integration for Corelation Inc. KeyStone.

Authentication Requirements

The Integration for Corelation Inc. KeyStone requires a standard OnBase account to authenticate to OnBase through the connector.

Note: LDAP and AD Authentication is also supported through the integration. In order to use LDAP or AD Authentication, the client-side component of Corelation's software must be exposed to allow this type of authentication.

INTEGRATION FOR D+H PHOENIX

Overview

The following sections outline requirements information specific to Integration for D+H Phoenix in OnBase Foundation EP3. For general requirements information that applies to both Integration for D+H Phoenix and other modules, see the appropriate sections in General Requirements Considerations on page 1.

Database Requirements

See Database Requirements on page 6.

Operating System Requirements

See the following sections for more information on the operating system requirements for Integration for D+H Phoenix:

- For information on the supported desktop operating systems, see the **Web Client** table column in Supported Desktop Operating Systems on page 9.
- For information on the Microsoft .NET Framework requirements, see Microsoft .NET Framework Requirements on page 9.
- For information on the Microsoft Visual C++ requirements, see Server C++ Requirements on page 10.

Hardware Requirements

See the following sections for more information on the hardware requirements for Integration for D+H Phoenix:

- For information on the hardware requirements for retrieving documents in the OnBase Client, see Client Retrieval Workstation Hardware Requirements on page 13.
- For information on the hardware requirements for Integration for D+H Phoenix processing, see Processing Workstation Minimum Hardware Requirements on page 14.

Third-Party Software Requirements

To use the Document Storage component, client workstations must contain Adobe Reader, Adobe Acrobat Standard, or Adobe Acrobat Professional, version 8 or greater.

INTEGRATION FOR DOCUSIGN ESIGNATURE

Overview

The following sections outline requirements information specific to the Integration for DocuSign eSignature in OnBase Foundation EP3. For general requirements information that applies to both the Integration for DocuSign eSignature and other modules, see the appropriate sections in General Requirements Considerations on page 1.

Database Requirements

See Database Requirements on page 6.

Operating System Requirements

See the following sections for more information on the operating system requirements for the Integration for DocuSign eSignature:

- For information on the supported desktop operating systems, see the appropriate table column for the interface you are using (for example, OnBase Client, Web Client, or Unity Client) in Supported Desktop Operating Systems on page 9.
- For information on the Microsoft .NET Framework requirements, see Microsoft .NET Framework Requirements on page 9.
- For information on the Microsoft Visual C++ requirements, see Microsoft Visual C++ Requirements on page 10.

Web Browser Requirements

See Unity Client Browser Requirements on page 13 for more information on the Web browser requirements for the Integration for DocuSign eSignature.

Hardware Requirements

See the following sections for more information on the hardware requirements for the Integration for DocuSign eSignature:

- If you are using the Integration for DocuSign eSignature with the OnBase Client, see OnBase Client Hardware Requirements on page 13.
- If you are using the Integration for DocuSign eSignature with the Unity Client, see Server and Core Services Hardware Requirements on page 16.

Third-Party Software

The Integration for DocuSign eSignature requires a DocuSign eSignature solution.

Integration for Dolbey CAC

Overview

The following requirements information is specific to Integration for Dolbey CAC in OnBase Foundation EP3.

Integration for Dolbey CAC also requires the OnBase Application Server and the OnBase HL7 Module. For requirements information that applies to these modules and others, see the appropriate sections in General Requirements Considerations on page 1.

Third-Party Software Requirements

Integration for Dolbey CAC requires Dolbey® Fusion CAC.

Contact your Dolbey support team to ensure your Fusion CAC solution meets the requirements for Integration for Dolbey CAC.

INTEGRATION FOR ECOPY SHARESCAN

Overview

The following sections outline requirements information specific to the Integration for eCopy ShareScan in OnBase Foundation EP3. For general requirements information that applies to both the Integration for eCopy ShareScan and other modules, see the appropriate sections in General Requirements Considerations on page 1.

Note: Unless otherwise noted, the following requirements apply to both the 32-bit and 64-bit versions of the Application Server, which is required by the Integration for eCopy ShareScan.

Database Requirements

See Database Requirements on page 6.

Operating System Requirements

See the following sections for more information on operating system requirements for the Integration for eCopy ShareScan:

- For information on supported server operating systems, see Supported Desktop Operating Systems on page 9.
- For information on the Microsoft .NET Framework requirements, see Microsoft .NET Framework Requirements on page 9.
- For information on the Microsoft Visual C++ requirements, see Microsoft Visual C++ Requirements on page 10.

Web Browser Requirements

See Server Browser Requirements on page 13.

Hardware Requirements

See the following sections for more information on the hardware requirements for the Application Server, which is required by the Integration for eCopy ShareScan:

- For 32-bit Application Server hardware requirements, see 32-Bit Server Hardware Requirements on page 16.
- For 64-bit Application Server hardware requirements, see 64-Bit Server Hardware Requirements on page 17.

eCopy ShareScan Requirements

The Integration for eCopy ShareScan is for use only with eCopy ShareScan version 5.0, 5.1, 5.2, 5.4 or 6.1.

For information on the hardware and software requirements for the server hosting the eCopy ShareScan Administrative Console, or for information on the hardware and software requirements for your MFP devices, contact your eCopy ShareScan solution provider.

Overview

The following sections outline requirements information specific to Integration for Epic in OnBase Foundation EP3. For general requirements information that applies to both Integration for Epic and other modules, see the appropriate sections in General Requirements Considerations on page 1.

Database Requirements

See the following sections for more information on the database requirements for Integration for Epic:

- For information on supported databases, see Databases Supported on page 6.
- For information on database and file servers, see Database/File Servers on page 8.
- For information on database client and server version compatibility, see Database Client / Server Version Compatibility on page 8.

Note: The OnBase Client and Configuration modules require an ODBC connection to the OnBase database.

Operating System Requirements

See the following sections for more information on the operating system requirements for Integration for Epic:

- For information on the supported desktop operating systems, see the Web/
 Application Server, Unity Client, and OnBase Client table columns in Supported
 Desktop Operating Systems on page 9.
- For information on the Microsoft .NET Framework requirements, see Microsoft .NET Framework Requirements on page 9.

Note: This requirement applies to the following integration components: OnBase Application Server, OnBase Viewer (client workstations), Epic ROI (print server), EpicCare Link (server and clients).

• For information on Microsoft Visual C++ requirements for the Application/Web server, see Server C++ Requirements on page 10.

Web Browser Requirements

See Server Browser Requirements on page 13 for information on the Application Server browser requirements.

Hardware Requirements

See the following sections for more information on the hardware requirements for Integration for Epic:

- For information on OnBase Client scanning workstation hardware requirements, see Client Scanning Workstation Hardware Requirements on page 15.
- For information on 32-Bit server hardware requirements, see 32-Bit Server Hardware Requirements on page 16.

INTEGRATION FOR EPIC MYCHART

Overview

The following sections outline requirements information specific to Integration for Epic MyChart in OnBase Foundation EP3. For general requirements information that applies to both Integration for Epic MyChart and other modules, see the appropriate sections in General Requirements Considerations on page 1.

Database Requirements

See Database Requirements on page 6.

Operating System Requirements

See the following sections for more information on the operating system requirements for Integration for Epic MyChart:

- For information on the supported server operating systems, see the **Web/Application Server** table column in Supported Desktop Operating Systems on page 9.
- For information on the Microsoft .NET Framework requirements, see Microsoft .NET Framework Requirements on page 9.
- For information on the Microsoft Visual C++ requirements, see Server C++ Requirements on page 10.

Application Server Limitation

Integration for Epic MyChart requires a dedicated 64-bit OnBase Application Server. The integration is not supported with the 32-bit OnBase Application Server.

Web Server Requirements

Integration for Epic MyChart requires a dedicated OnBase Web Server. To allow Unity Forms to be viewed, the OnBase Web Server and the Patient Portal Link (PPL) application must be installed on the same domain.

Web Browser Requirements

Integration for Epic MyChart can be accessed using the same browsers as the MyChart web application.

For Internet Explorer 11, compatibility view must be disabled.

Mobile Phone Limitation

Integration for Epic MyChart does not support the signing of third-party forms on mobile phones. Third-party forms can be signed on other mobile devices and desktop computers.

Unity Forms and Image Forms can be signed on any device supported by MyChart.

Third-Party Software Requirements

Integration for Epic MyChart requires Epic 2017 or later. End users can access the integration using the MyChart web or mobile application. Epic and MyChart are registered trademarks or trademarks of Epic Systems Corporation in the United States and/or in other countries.

INTEGRATION FOR ESKER FAX

The following sections outline requirements information specific to Integration for Esker Fax in OnBase Foundation EP3. For general requirements information that applies to both Integration for Esker Fax and other modules, see the appropriate sections in General Requirements Considerations on page 1.

Operating System Requirements

For information on the Microsoft .NET Framework requirements, see Microsoft .NET Framework Requirements on page 9.

Supported Esker Fax Version

Integration for Esker Fax supports Esker Fax version 5.0 and above, including the Esker Fax OnDemand service.

Note: The connection to the fax server must be made using the full URL to the web services endpoint for both hosted and premise-based solutions.

Overview

The following sections outline requirements information specific to the Integration for Esri in OnBase Foundation EP3. For general requirements information that applies to both the Integration for Esri and other modules, see the appropriate sections in General Requirements Considerations on page 1.

Database Requirements

See Database Requirements on page 6.

Operating System Requirements

See the following sections for more information on the operating system requirements for the Integration for Esri:

- For information on the supported desktop operating systems, see the appropriate table column for the interface you are using (for example, OnBase Client, Web Client, or Unity Client) in Supported Desktop Operating Systems on page 9.
- For information on the Microsoft .NET Framework requirements, see Microsoft .NET Framework Requirements on page 9.
- For information on the Microsoft Visual C++ requirements, see Microsoft Visual C++ Requirements on page 10.

Web Browser Requirements

See Unity Client Browser Requirements on page 13 for more information on the Web browser requirements for the Integration for Esri.

Hardware Requirements

See Server and Core Services Hardware Requirements on page 16 for more information on the hardware requirements for the Integration for Esri.

INTEGRATION FOR ESRI ARCGIS DESKTOP

Overview

The following sections outline requirements information specific to the Integration for Esri ArcGIS Desktop in OnBase Foundation EP3. For general requirements information that applies to both the Integration for Esri ArcGIS Desktop and other modules, see the appropriate sections in General Requirements Considerations on page 1.

Database Requirements

See Database Requirements on page 6.

Operating System Requirements

See the following sections for more information on the operating system requirements for the Integration for Esri ArcGIS Desktop:

- For information on the supported desktop operating systems, see the appropriate table column for the interface you are using (for example, OnBase Client, Web Client, or Unity Client) in Supported Desktop Operating Systems on page 9.
- For information on the Microsoft .NET Framework requirements, see Microsoft .NET Framework Requirements on page 9.
- For information on the Microsoft Visual C++ requirements, see Microsoft Visual C++ Requirements on page 10.

Web Browser Requirements

See Unity Client Browser Requirements on page 13 for more information on the Web browser requirements for the Integration for Esri ArcGIS Desktop.

Hardware Requirements

See Server and Core Services Hardware Requirements on page 16 for more information on the hardware requirements for the Integration for Esri ArcGIS Desktop.

ASP.NET MVC Framework Requirements

This module requires the ASP.NET MVC 4 framework. The ASP.NET MVC framework can be obtained from http://www.asp.net/downloads.

Third Party Software Requirements

An Esri ArcGIS desktop product is required. You must have ArcGIS for Desktop Advanced, ArcGIS for Desktop Standard, ArcGIS for Desktop Basic, Esri ArcInfo, ArcView, or ArcEditor version 10.0 SP2 in order to use the Integration for Esri ArcGIS Desktop.

Integration for Guidewire InsuranceSuite

Overview

The following sections outline requirements information specific to Integration for Guidewire InsuranceSuite in OnBase Foundation EP3. For general requirements information that applies to both Integration for Guidewire InsuranceSuite and other modules, see the appropriate sections in General Requirements Considerations on page 1.

Prerequisites

The Integration for Guidewire InsuranceSuite requires the OnBase Web Server. See the Web Server chapter in the **Installation Requirements** manual for information on requirements for the Web Server. See the Web Server module reference guide for details on installing the OnBase Web Server.

Miscellaneous Requirements

Installing ActiveX Controls with UAC Enabled

When ActiveX controls are deployed through the Web browser on a system with UAC enabled, the user is prompted to install each control asking **Do you want to allow the following program to make changes to this computer?**

The prompt is displayed the first time each ActiveX control is needed. Users who are logged on as administrators can click **Yes** to install the specified ActiveX control. Once the control is installed, the user is not prompted again for that control.

If the user is logged on as a standard user rather than an administrator, then an administrator must provide his or her credentials before the control can be installed. To avoid this scenario, deploy the Web ActiveX controls using the Hyland Web ActiveX Controls installer.

Third-Party Software Requirements

The Integration for Guidewire InsuranceSuite is supported for use with the following third party software products:

- · Guidewire BillingCenter versions 8 and 9
- · Guidewire ClaimCenter versions 8 and 9
- Guidewire PolicyCenter versions 8 and 9
- · Guidewire Gateway Portal for Agents versions 4 and 5

Integration for Guidewire InsuranceSuite

INTEGRATION FOR HP CONNECT

Overview

The following sections outline requirements information specific to the Integration for HP Connect in OnBase Foundation EP3. For general requirements information that applies to both the Integration for HP Connect and other modules, see the appropriate sections in General Requirements Considerations on page 1.

Database Requirements

See Database Requirements on page 6.

Operating System Requirements

See the following sections for more information on operating system requirements for the Integration for HP Connect:

- For information on supported server operating systems, see Supported Desktop Operating Systems on page 9.
- For information on the Microsoft .NET Framework requirements, see Microsoft .NET Framework Requirements on page 9.
- For information on the Microsoft Visual C++ requirements, see Microsoft Visual C++ Requirements on page 10.

Web Browser Requirements

See Server Browser Requirements on page 13.

Hardware Requirements

See 64-Bit Server Hardware Requirements on page 17.

HP Device Requirements

To use the Integration for HP Connect, your HP device must be OXPd1.6 API-enabled and it must be equipped with a network interface card or wireless network access.

Note: To ensure that your HP device meets all requirements to run the Integration for HP Connect, contact your hardware provider.

Integration for HP Connect

INTEGRATION FOR JACK HENRY JXCHANGE

Overview

The following sections outline requirements information specific to Integration for Jack Henry jXchange in OnBase Foundation EP3. For general requirements information that applies to both Integration for Jack Henry jXchange and other modules, see the appropriate sections in General Requirements Considerations on page 1.

Database Requirements

See Database Requirements on page 6.

Data Source Connections

When you install the Integration for Jack Henry jXchange, you must configure the ADO.NET connection string to connect the Integration for Jack Henry jXchange to the OnBase database.

Operating System Requirements

See the following sections for more information on the operating system requirements for Integration for Jack Henry jXchange:

- For information on the supported desktop operating systems, see the Web/
 Application Server table column in Supported Desktop Operating Systems on page 9.
- For information on the Microsoft .NET Framework requirements, see Microsoft .NET Framework Requirements on page 9.
- For information on the Microsoft Visual C++ requirements, see Server C++ Requirements on page 10.

Web Browser Requirements

See Server Browser Requirements on page 13.

Hardware Requirements

See 32-Bit Server Hardware Requirements on page 16.

Third-Party Software Requirements

To use the Integration for Jack Henry jXchange, Jack Henry jXchange must be installed on the server, and the Jack Henry products used to interact with OnBase must be installed on client workstations.

INTEGRATION FOR MEDICAL IMAGING VIEWER (AGFA)

Overview

The following sections outline requirements information specific to Integration for Medical Imaging Viewer (Agfa) in OnBase Foundation EP3. For general requirements information that applies to both Integration for Medical Imaging Viewer and other modules, see the appropriate sections in General Requirements Considerations on page 1.

Database Requirements

See Database Requirements on page 6.

Operating System Requirements

See the following sections for more information on the operating system requirements for Integration for Medical Imaging Viewer:

- For information on the supported desktop operating systems, see the appropriate table column for the interface you are using (for example, Web Client or Unity Client) in Supported Desktop Operating Systems on page 9.
- For information on the Microsoft .NET Framework requirements, see Microsoft .NET Framework Requirements on page 9.
- For information on the Microsoft Visual C++ requirements, see Microsoft Visual C++ Requirements on page 10.

Web Browser Requirements

See the following sections for more information on the Web browser requirements for Integration for Medical Imaging Viewer:

- If you are using this integration with OnBase Patient Window, see Patient Window on page 250.
- If you are using this integration with the OnBase Web Client, see Web Client Browser Requirements on page 12.
- If you are using this integration with the Unity Client or Medical Records Unity Client, see Unity Client Browser Requirements on page 13.

Third-Party Software Requirements

The Integration for Medical Imaging Viewer (Agfa) requires $ICIS^{\infty}$ View (version 3 or later) by Agfa HealthCare. For information about ICIS View requirements and installation, refer to the ICIS View documentation.

Integration for Medical Imaging Viewer (Calgary Scientific)

Overview

The following sections outline requirements information specific to Integration for Medical Imaging Viewer (Calgary Scientific) in OnBase Foundation EP3. For general requirements information that applies to both Integration for Medical Imaging Viewer and other modules, see the appropriate sections in General Requirements Considerations on page 1.

Database Requirements

See Database Requirements on page 6.

Operating System Requirements

See the following sections for more information on the operating system requirements for Integration for Medical Imaging Viewer:

- For information on the supported desktop operating systems, see the appropriate table column for the interface you are using (for example, Web Client or Unity Client) in Supported Desktop Operating Systems on page 9.
- For information on the Microsoft .NET Framework requirements, see Microsoft .NET Framework Requirements on page 9.
- For information on the Microsoft Visual C++ requirements, see Microsoft Visual C++ Requirements on page 10.

Web Browser Requirements

See the following sections for more information on the Web browser requirements for Integration for Medical Imaging Viewer:

- If you are using this integration with OnBase Patient Window, see Patient Window on page 250.
- If you are using this integration with the OnBase Web Client, see Web Client Browser Requirements on page 12.
- If you are using this integration with the Unity Client or Medical Records Unity Client, see Unity Client Browser Requirements on page 13.

Third-Party Software Requirements

Integration for Medical Imaging Viewer (Calgary Scientific) requires one of the following versions of the Calgary Scientific ResolutionMD[®] application:

- 6
- 5.1
- 4.3

For information about ResolutionMD requirements, installation, and setup, please refer to the documentation for ResolutionMD administration.

FIPS Limitation

The OnBase Application Server used with the ResolutionMD integration must not be installed on a server with FIPS mode enabled. If the integration uses the federated search feature, then FIPS mode must not be enabled on the servers running either the Application Server or the OnBase Client with the -HL7DICOMPROCESSOR command line switch.

INTEGRATION FOR MEDICAL IMAGING VIEWER (MERGE)

Overview

The following sections outline requirements information specific to Integration for Medical Imaging Viewer (Merge) in OnBase Foundation EP3. For general requirements information that applies to both Integration for Medical Imaging Viewer and other modules, see the appropriate sections in General Requirements Considerations on page 1.

Database Requirements

See Database Requirements on page 6.

Operating System Requirements

See the following sections for more information on the operating system requirements for Integration for Medical Imaging Viewer:

- For information on the supported desktop operating systems, see the appropriate table column for the interface you are using (for example, Web Client or Unity Client) in Supported Desktop Operating Systems on page 9.
- For information on the Microsoft .NET Framework requirements, see Microsoft .NET Framework Requirements on page 9.
- For information on the Microsoft Visual C++ requirements, see Microsoft Visual C++ Requirements on page 10.

Web Browser Requirements

See the following sections for more information on the Web browser requirements for Integration for Medical Imaging Viewer:

- If you are using this integration with OnBase Patient Window, see Patient Window on page 250.
- If you are using this integration with the OnBase Web Client, see Web Client Browser Requirements on page 12.
- If you are using this integration with the Unity Client or Medical Records Unity Client, see Unity Client Browser Requirements on page 13.

Third-Party Software Requirements

Integration for Medical Imaging Viewer (Merge) requires Merge iConnect[®] Access (version 4.1.1 or later). For information about iConnect Access requirements and installation, refer to the iConnect Access documentation.

INTEGRATION FOR MEDICAL IMAGING VIEWER (TERARECON)

Overview

The following sections outline requirements information specific to Integration for Medical Imaging Viewer (TeraRecon) in OnBase Foundation EP3. For general requirements information that applies to both Integration for Medical Imaging Viewer and other modules, see the appropriate sections in General Requirements Considerations on page 1.

Database Requirements

See Database Requirements on page 6.

Operating System Requirements

See the following sections for more information on the operating system requirements for Integration for Medical Imaging Viewer:

- For information on the supported desktop operating systems, see the appropriate table column for the interface you are using (for example, Web Client or Unity Client) in Supported Desktop Operating Systems on page 9.
- For information on the Microsoft .NET Framework requirements, see Microsoft .NET Framework Requirements on page 9.
- For information on the Microsoft Visual C++ requirements, see Microsoft Visual C++ Requirements on page 10.

Web Browser Requirements

See the following sections for more information on the Web browser requirements for Integration for Medical Imaging Viewer:

- If you are using this integration with OnBase Patient Window, see Patient Window on page 250.
- If you are using this integration with the OnBase Web Client, see Web Client Browser Requirements on page 12.
- If you are using this integration with the Unity Client or Medical Records Unity Client, see Unity Client Browser Requirements on page 13.

Third-Party Software Requirements

Integration for Medical Imaging Viewer (TeraRecon) requires iNtuition EMV (iEMV). For iEMV requirements and installation information, refer to the iEMV documentation.

^{1.} TeraRecon, AquariusNet, and iNtuition are either registered trademarks or trademarks of TeraRecon, Inc. in the United States and/or other countries.

INTEGRATION FOR MEDICAL IMAGING VIEWER (VITAL IMAGES)

Overview

The following sections outline requirements information specific to Integration for Medical Imaging Viewer (Vital Images) in OnBase Foundation EP3. For general requirements information that applies to both Integration for Medical Imaging Viewer and other modules, see the appropriate sections in General Requirements Considerations on page 1.

Database Requirements

See Database Requirements on page 6.

Operating System Requirements

See the following sections for more information on the operating system requirements for Integration for Medical Imaging Viewer:

- For information on the supported desktop operating systems, see the appropriate table column for the interface you are using (for example, Web Client or Unity Client) in Supported Desktop Operating Systems on page 9.
- For information on the Microsoft .NET Framework requirements, see Microsoft .NET Framework Requirements on page 9.
- For information on the Microsoft Visual C++ requirements, see Microsoft Visual C++ Requirements on page 10.

Web Browser Requirements

See the following sections for more information on the Web browser requirements for Integration for Medical Imaging Viewer:

- If you are using this integration with OnBase Patient Window, see Patient Window on page 250.
- If you are using this integration with the OnBase Web Client, see Web Client Browser Requirements on page 12.
- If you are using this integration with the Unity Client or Medical Records Unity Client, see Unity Client Browser Requirements on page 13.

Third-Party Software Requirements

Integration for Medical Imaging Viewer (Vital Images) requires VitreaView¹ version 6.5.9 or later and a compatible version of VioStream². For VitreaView requirements and installation information, refer to the documentation for VitreaView.

FIPS Limitation

The OnBase Application Server used with Integration for Medical Imaging Viewer (Vital Images) must not be installed on a server with FIPS mode enabled.

^{1.} VitreaView is a registered trademark of Vital Images, Inc.

^{2.} VioStream is a trademark of Vital Images, Inc.

INTEGRATION FOR MICROSOFT INFOPATH

Overview

The following sections outline requirements information specific to Integration for Microsoft InfoPath in OnBase Foundation EP3. For general requirements information that applies to both Integration for Microsoft InfoPath and other modules, see the appropriate sections in General Requirements Considerations on page 1.

Database Requirements

See the following sections for more information on the database requirements for Integration for Microsoft InfoPath:

- For information on supported databases, see Databases Supported on page 6.
- For information on database and file servers, see Database/File Servers on page 8.

Operating System Requirements

See the following sections for more information on the operating system requirements for Integration for Microsoft InfoPath:

- For information on the supported desktop operating systems, see the **OnBase Client** and **Web Client** table columns in Supported Desktop Operating Systems on page 9.
- For information on the Microsoft .NET Framework requirements, see Microsoft .NET Framework Requirements on page 9.
- For information on Microsoft Visual C++ requirements for the OnBase Client, see General C++ Requirements on page 10.
- For information on Microsoft Visual C++ requirements for the Application/Web server, see Server C++ Requirements on page 10.

Web Browser Requirements

See ActiveX Web Client on page 11 for information on the Web Client browser requirements.

Hardware Requirements

See the following sections for more information on the hardware requirements for Integration for Microsoft InfoPath:

- For information on OnBase Client retrieval workstation hardware requirements, see Client Retrieval Workstation Hardware Requirements on page 13.
- For information on Web Client hardware requirements, see Web Client Hardware Requirements on page 20.

INTEGRATION FOR MICROSOFT OUTLOOK 2016

Overview

The following sections outline requirements information specific to Integration for Microsoft Outlook 2016 in OnBase Foundation EP3. For general requirements information that applies to both Integration for Microsoft Outlook 2016 and other modules, see the appropriate sections in General Requirements Considerations on page 1.

For general requirements information on the Hyland Office Products Installers, see Hyland Office Products Installers on page 161.

Database Requirements

See the following sections for more information on the database requirements for Integration for Microsoft Outlook 2016:

- For information on supported databases, see Databases Supported on page 6.
- For information on database and file servers, see Database/File Servers on page 8.

Operating System Requirements

See the following sections for more information on the operating system requirements for Integration for Microsoft Outlook 2016:

- For information on the supported desktop operating systems, see the **Unity Client** table column in Supported Desktop Operating Systems on page 9.
- For information on the Microsoft .NET Framework requirements, see Microsoft .NET Framework Requirements on page 9.
- For information on the Microsoft Visual C++ requirements for the Application and Web Servers, see Server C++ Requirements on page 10.

Web Browser Requirements

See Unity Client Browser Requirements on page 13 for information on browser requirements for the Unity Client.

Hardware Requirements

See Unity Client Platform Hardware Requirements on page 21 for information on hardware requirements for the Unity Client.

Third-Party Software

You must have Microsoft Outlook 2016 in order to use Archive Services for Microsoft SharePoint. The latest service pack is also required.

Microsoft Office 64-Bit Support Statement

The OnBase suite of products is tested on 64-bit systems and is capable of being deployed on 64-bit systems using the Windows 32-bit on Windows 64-bit Emulator (WOW64) layer. While OnBase modules that integrate with Microsoft Office applications can be used with the 64-bit versions of these applications, the 32-bit versions of these Microsoft Office applications are recommended for the OnBase integrations. Consult the Microsoft Office Support Statement for your version of Microsoft Office in the Hyland Office Products Installers chapter of this module reference guide for complete details on the limitations to using a 64-bit version of these applications.

Supported database versions that are deployed on a 64-bit database server are also supported. For more information, contact your solution provider.

Hyland Software - Microsoft Service Pack Statement

The developers of OnBase are dedicated to ensuring the monthly cumulative updates released by Microsoft[®] are compatible with OnBase. On the second Tuesday of each month, the Quality Assurance Department of Hyland Software evaluates the cumulative fixes released and labeled as Critical or Important by Microsoft. The details of the update provided by Microsoft are reviewed for interaction with OnBase and installed when appropriate for testing its compatibility with OnBase. If you have questions regarding a specific Microsoft cumulative update and its compatibility with OnBase, please contact your support provider.

INTEGRATION FOR MICROSOFT OUTLOOK 2019

Overview

The following sections outline requirements information specific to Integration for Microsoft Outlook 2019 in OnBase Foundation EP3. For general requirements information that applies to both Integration for Microsoft Outlook 2019 and other modules, see the appropriate sections in General Requirements Considerations on page 1.

For general requirements information on the Hyland Office Products Installers, see Hyland Office Products Installers on page 161.

Database Requirements

See the following sections for more information on the database requirements for Integration for Microsoft Outlook 2019:

- For information on supported databases, see Databases Supported on page 6.
- For information on database and file servers, see Database/File Servers on page 8.

Operating System Requirements

See the following sections for more information on the operating system requirements for Integration for Microsoft Outlook 2019:

- For information on the supported desktop operating systems, see the **Unity Client** table column in Supported Desktop Operating Systems on page 9.
- For information on the Microsoft .NET Framework requirements, see Microsoft .NET Framework Requirements on page 9.
- For information on the Microsoft Visual C++ requirements for the Application and Web Servers, see Server C++ Requirements on page 10.

Web Browser Requirements

See Unity Client Browser Requirements on page 13 for information on browser requirements for the Unity Client.

Hardware Requirements

See Unity Client Platform Hardware Requirements on page 21 for information on hardware requirements for the Unity Client.

Third-Party Software

You must have Microsoft Outlook 2019 in order to use Integration for Microsoft Outlook 2019. The latest service pack is also required.

Microsoft Office 64-Bit Support Statement

The OnBase suite of products is tested on 64-bit systems and is capable of being deployed on 64-bit systems using the Windows 32-bit on Windows 64-bit Emulator (WOW64) layer. While OnBase modules that integrate with Microsoft Office applications can be used with the 64-bit versions of these applications, the 32-bit versions of these Microsoft Office applications are recommended for the OnBase integrations. Consult the Microsoft Office Support Statement for your version of Microsoft Office in the Hyland Office Products Installers chapter of this module reference guide for complete details on the limitations to using a 64-bit version of these applications.

Supported database versions that are deployed on a 64-bit database server are also supported. For more information, contact your solution provider.

Hyland Software - Microsoft Service Pack Statement

The developers of OnBase are dedicated to ensuring the monthly cumulative updates released by Microsoft[®] are compatible with OnBase. On the second Tuesday of each month, the Quality Assurance Department of Hyland Software evaluates the cumulative fixes released and labeled as Critical or Important by Microsoft. The details of the update provided by Microsoft are reviewed for interaction with OnBase and installed when appropriate for testing its compatibility with OnBase. If you have questions regarding a specific Microsoft cumulative update and its compatibility with OnBase, please contact your support provider.

INTEGRATION FOR MICROSOFT SEARCH

Overview

The following sections outline requirements information specific to Integration for Microsoft Search in OnBase Foundation EP3. For general requirements information that applies to both Integration for Microsoft Search and other modules, see the appropriate sections in General Requirements Considerations on page 1.

Operating System Requirements

See Microsoft .NET Framework Requirements on page 9 for information on the Microsoft .NET Framework requirements.

Note: The version of the Microsoft .NET Framework must be installed on the SharePoint server.

Third-Party Requirements

To use Integration for Microsoft Search, you must have one of the following Microsoft products installed:

- Microsoft SharePoint Server 2013
- Microsoft SharePoint Server 2016

Load Balancing

This module supports load balancing across multiple Web Servers and Application Servers. Load balancers must support either IP-based or cookie-based load balancing (also referred to as layer-3, layer-4, and layer-7 load balancing). Load balancers also must be configured to use persistent session (or sticky session) load balancing. For information about configuring your load balancer, refer to its documentation. For information about configuring OnBase modules for load balancing, refer to the Web Server module reference guide.

Crawling and Load Balancing

The Integration for Microsoft Search does not support load balancing across multiple Application Servers for the purpose of crawling documents. The server performing the crawl cannot communicate with the Application Server through a load balancer.

Integration for Nuance CAC

Overview

The following requirements information is specific to Integration for Nuance CAC in OnBase Foundation EP3.

Integration for Nuance CAC also requires the OnBase Application Server and the OnBase HL7 Module. For requirements information that applies to these modules and others, see the appropriate sections in General Requirements Considerations on page 1.

Third-Party Software Requirements

Integration for Nuance CAC requires Nuance[®] Clintegrity 360^{m} | Computer-Assisted Coding (version 14.1 or later).

Contact your Nuance support team to ensure your Nuance Clintegrity solution meets the requirements for Integration for Nuance CAC.

INTEGRATION FOR OPEN TEXT FAX SERVER, RIGHTFAX EDITION

The following sections outline requirements information specific to Integration for Open Text Fax Server, RightFax Edition in OnBase Foundation EP3. For general requirements information that applies to both Integration for Open Text Fax Server, RightFax Edition and other modules, see the appropriate sections in General Requirements Considerations on page 1.

Operating System Requirements

For information on the Microsoft .NET Framework requirements, see Microsoft .NET Framework Requirements on page 9.

Third-Party Software Requirements

Versions 10.0, 10.5, 10.6, 16.2, 16.4, and 16.6 of the RightFax Server are supported.

INTEGRATION FOR OPTUM CAC

Overview

The following requirements information is specific to Integration for Optum CAC in OnBase Foundation EP3.

Integration for Optum CAC also requires the OnBase Application Server and the OnBase HL7 Module. For requirements information that applies to these modules and others, see the appropriate sections in General Requirements Considerations on page 1.

Third-Party Software Requirements

Integration for Optum CAC requires the following third-party software:

- Optum[®] CAC Image Service Server
- Optum[®] Enterprise CAC

Contact your Optum support team to ensure your Optum CAC solution meets the requirements for Integration for Optum CAC.

INTEGRATION FOR SYMITAR EPISYS

Overview

The following sections outline requirements information specific to the Integration for Symitar Episys in OnBase Foundation EP3. For general requirements information that applies to both the Integration for Symitar Episys and other modules, see the appropriate sections in General Requirements Considerations on page 1.

Database Requirements

See Database Requirements on page 6.

Operating System Requirements

See the following sections for more information on the operating system requirements for the Integration for Symitar Episys:

- For information on the supported desktop operating systems, see the appropriate table column for the interface you are using (for example, OnBase Client, Web Client, or Unity Client) in Supported Desktop Operating Systems on page 9.
- For information on the Microsoft .NET Framework requirements, see Microsoft .NET Framework Requirements on page 9.
- For information on the Microsoft Visual C++ requirements, see Microsoft Visual C++ Requirements on page 10.

Web Browser Requirements

See Unity Client Browser Requirements on page 13 for more information on the Web browser requirements for the Integration for Symitar Episys.

Hardware Requirements

See Server and Core Services Hardware Requirements on page 16 for more information on the hardware requirements for the Integration for Symitar Episys.

Authentication Requirements

The Integration for Symitar Episys requires a standard OnBase account to authenticate to OnBase through the connector.

Note: LDAP and AD Authentication is also supported through the integration. In order to use LDAP or AD Authentication, the client-side component of Symitar's software must be exposed to allow this type of authentication.

INTEGRATION FOR TEMPEST DEVELOPMENT GROUP

Overview

The following sections outline requirements information specific to the Integration for Tempest Development Group in OnBase Foundation EP3. For general requirements information that applies to both the Integration for Tempest Development Group and other modules, see the appropriate sections in General Requirements Considerations on page 1.

Database Requirements

See Database Requirements on page 6.

Operating System Requirements

See the following sections for more information on the operating system requirements for the Integration for Tempest Development Group:

- For information on the supported desktop operating systems, see the appropriate table column for the interface you are using (for example, OnBase Client, Web Client, or Unity Client) in Supported Desktop Operating Systems on page 9.
- For information on the Microsoft .NET Framework requirements, see Microsoft .NET Framework Requirements on page 9.
- For information on the Microsoft Visual C++ requirements, see Microsoft Visual C++ Requirements on page 10.

Web Browser Requirements

See Unity Client Browser Requirements on page 13 for more information on the Web browser requirements for the Integration for Tempest Development Group.

Hardware Requirements

See Server and Core Services Hardware Requirements on page 16 for more information on the hardware requirements for the Integration for Tempest Development Group.

Authentication Requirements

The Integration for Tempest Development Group requires a standard OnBase account to authenticate to OnBase through the connector.

Note: LDAP and AD Authentication is also supported through the integration. In order to use LDAP or AD Authentication, the client-side component of Tempest's software must be exposed to allow this type of authentication.

The following sections outline requirements information specific to Intelligent Capture for AP in OnBase Foundation EP3. For general requirements information that applies to both Intelligent Capture for AP and other modules, see the appropriate sections in General Requirements Considerations on page 1.

Database Requirements

See Database Requirements on page 6.

General Operating System Requirements

See the following sections for more information on the operating system requirements for Intelligent Capture for AP:

- For information on the supported desktop operating systems, see the appropriate table column for the interface you are using (for example, OnBase Client, Web Client, or Unity Client) in Supported Desktop Operating Systems on page 9.
- For information on the supported desktop operating systems for a workstation running the Data Capture Server Windows Service, see OCR Processing Workstation Supported Operating Systems on page 226.
- For information on the Microsoft .NET Framework requirements, see Microsoft .NET Framework Requirements on page 9.
- For information on the Microsoft Visual C++ requirements, see Microsoft Visual C++ Requirements on page 10.

OCR Processing Workstation Supported Operating Systems

- Windows 8.1
- Windows Server 2012 R2
- Windows 10
- · Windows Server 2016
- · Windows Server 2019
- Windows Server 2019 Server Core (limited support)

Web Browser Requirements

If you are using Intelligent Capture for AP with the Unity Client, Unity Client Browser Requirements on page 13.

Hardware Requirements

See the following sections for more information on the hardware requirements for Intelligent Capture for AP:

- If you are setting up the host for the Data Capture Server Windows Service, see OCR Processing Workstation Hardware Requirements on page 13.
- If you are using Intelligent Capture for AP with the Unity Client, see Unity Client Platform Hardware Requirements on page 21.

The following sections outline requirements information specific to Interaction with ShareBase in OnBase Foundation EP3. For general requirements information that applies to both Interaction with ShareBase and other modules, see the appropriate sections in General Requirements Considerations on page 1.

Database Requirements

See Database Requirements on page 6.

Operating System Requirements

See the following sections for more information on the operating system requirements for the ShareBase Monitor service:

- For information on the supported server operating systems, see the **Web/Application Server** table column in Supported Desktop Operating Systems on page 9.
- For information on the Microsoft .NET Framework requirements, see Microsoft .NET Framework Requirements on page 9.
- For information on the Microsoft Visual C++ requirements, see Microsoft Visual C++ Requirements on page 10.

Server and Core Services Hardware Requirements

See the following sections for more information on the hardware requirements for the ShareBase Monitor service:

- For 32-bit server hardware requirements, see 32-Bit Server Hardware Requirements on page 16.
- For 64-bit server hardware requirements, see 64-Bit Server Hardware Requirements on page 17.

OnBase Studio is required to configure Interaction with ShareBase. For Studio hardware requirements, see 64-Bit Studio Hardware Requirements on page 21.

Load Balancer Limitation

The ShareBase Monitor service cannot communicate with OnBase through a load balancer. The configuration file for the ShareBase Monitor service must point to a single OnBase Application Server.

The following sections outline requirements information specific to Interactive Data Capture in OnBase Foundation EP3. For general requirements information that applies to both Interactive Data Capture and other modules, see the appropriate sections in General Requirements Considerations on page 1.

Database Requirements

See Database Requirements on page 6.

Operating System Requirements

See the following sections for more information on the operating system requirements for Interactive Data Capture:

- For information on the supported desktop operating systems, see the appropriate table column for the interface you are using (for example, OnBase Client, Web Client, or Unity Client) in Supported Desktop Operating Systems on page 9.
- For information on the Microsoft .NET Framework requirements, see Microsoft .NET Framework Requirements on page 9.
- For information on the Microsoft Visual C++ requirements, see Microsoft Visual C++ Requirements on page 10.

Web Browser Requirements

See Unity Client Browser Requirements on page 13.

Hardware Requirements

See the following sections for more information on the hardware requirements for Interactive Data Capture:

- If you are using Interactive Data Capture with the OnBase Client, see Client Retrieval Workstation Hardware Requirements on page 13.
- If you are using Interactive Data Capture with the Unity Client, see Unity Client Platform Hardware Requirements on page 21.

The following sections outline requirements information specific to Keyword Update in OnBase Foundation EP3. For general requirements information that applies to both Keyword Update and other modules, see the appropriate sections in General Requirements Considerations on page 1.

Database Requirements

See Database Requirements on page 6.

Operating System Requirements

See the following sections for more information on the operating system requirements for Keyword Update:

- For information on the supported desktop operating systems, see the appropriate table column for the interface you are using (for example, OnBase Client, Web Client, or Unity Client) in Supported Desktop Operating Systems on page 9.
- For information on the Microsoft .NET Framework requirements, see Microsoft .NET Framework Requirements on page 9.
- For information on the Microsoft Visual C++ requirements, see Microsoft Visual C++ Requirements on page 10.

Hardware Requirements

See Processing Workstation Minimum Hardware Requirements on page 14.

Miscellaneous Requirements

Authenticode Signature Verification

The OnBase Client and Configuration modules each require an additional configuration file to complete a successful installation: **obclnt32.exe.config** and **obcfg32.exe.config**, for use with the OnBase Client and Configuration module, respectively. These files are necessary under the .NET Framework to enable or disable a check of the Authenticode signatures applied to the OnBase executables. Authenticode is a Microsoft technology that uses digital certificates to identify the publisher of an application to ensure the application's integrity and to verify that the software has not been infected by any malware since it was created.

These files are located in the same directory as the OnBase Client and Configuration module executables and are installed automatically by the Client Installer. Signature verification is disabled by default for both executables. For more information on this topic, see: http://support.microsoft.com/kb/936707.

Note: If you are running the OnBase Client or Configuration module via a UNC connection, and trust is set to verify by publisher, then Authenticode signature verification must be enabled. If trust is set to verify by UNC path, signature verification does not have to be enabled.

Enabling Authenticode Signature Verification

Locate the **obclnt32.exe.config** file for the OnBase Client or the **obcfg32.exe.config** file for the Configuration module. To enable signature verification:

- 1. Open the file for editing in a plain-text editor, such as Notepad.
- 2. Locate the **generatePublisherEvidence** element.
- Change the enabled attribute to true:
 <generatePublisherEvidence enabled="true"/>
- 4. Save and close the file.

Note: If the machine running the executables does not have Internet access, or the speed of the network to which it is connected is slow, it could take a noticeably long time to perform this check, causing the application to take longer to launch.

Disabling Authenticode Signature Verification

Locate the **obclnt32.exe.config** file for the OnBase Client or the **obcfg32.exe.config** file for the Configuration module. To disable signature verification:

- 1. Open the file for editing in a plain-text editor, such as Notepad.
- 2. Locate the **generatePublisherEvidence** element.

- 3. Change the **enabled** attribute to **false**: <generatePublisherEvidence enabled="false"/>
- 4. Save and close the file.

The following sections outline requirements information specific to LOB Broker in OnBase Foundation EP3. For general requirements information that applies to both LOB Broker and other modules, see the appropriate sections in General Requirements Considerations on page 1.

Microsoft .NET Framework Requirements

For information on the Microsoft .NET Framework requirements, see Microsoft .NET Framework Requirements on page 9.

Miscellaneous Requirements

See the following sections for general statements on these miscellaneous requirements for LOB Broker:

- Third-Party Software Compatibility on page 23
- About Virtual Environments on page 23
- · 64-Bit Support Statement on page 24

The following sections outline requirements information specific to the Mailbox Importer in OnBase Foundation EP3. For general requirements information that applies to both the Mailbox Importer and other modules, see the appropriate sections in General Requirements Considerations on page 1.

Database Requirements

See Database Requirements on page 6.

Operating System Requirements

See the following sections for more information on operating system requirements for the Mailbox Importer:

- For information on supported server operating systems, see Supported Desktop Operating Systems on page 9.
- For information on the Microsoft .NET Framework requirements, see Microsoft .NET Framework Requirements on page 9.
- For information on the Microsoft Visual C++ requirements, see Microsoft Visual C++ Requirements on page 10.

Hardware Requirements

See Client Retrieval Workstation Hardware Requirements on page 13.

The following sections outline requirements information specific to Media Server in OnBase Foundation EP3. For general requirements information that applies to both Media Server and other modules, see the appropriate sections in General Requirements Considerations on page 1.

Database Requirements

See Database Requirements on page 6.

Operating System Requirements

See the following sections for more information on the operating system requirements for Media Server:

- For information on the supported desktop operating systems, see the appropriate table column for the interface you are using (for example, OnBase Client, Web Client, or Unity Client) in Supported Desktop Operating Systems on page 9.
- For information on the Microsoft .NET Framework requirements, see Microsoft .NET Framework Requirements on page 9.
- For information on the Microsoft Visual C++ requirements, see Microsoft Visual C++ Requirements on page 10.

Web Browser Requirements

See Web Browser Requirements on page 12 for more information.

MEDICAL IMAGING VIEWER - NILREAD

Overview

The following sections outline requirements information specific to Medical Imaging Viewer - NilRead in OnBase Foundation EP3. For general requirements information that applies to both Medical Imaging Viewer and other modules, see the appropriate sections in General Requirements Considerations on page 1.

Database Requirements

See Database Requirements on page 6.

Operating System Requirements

See the following sections for more information on the operating system requirements for Medical Imaging Viewer - NilRead:

- For information on the supported desktop operating systems, see the appropriate table column for the interface you are using (for example, Web Client or Unity Client) in Supported Desktop Operating Systems on page 9.
- For information on the Microsoft .NET Framework requirements, see Microsoft .NET Framework Requirements on page 9.
- For information on the Microsoft Visual C++ requirements, see Microsoft Visual C++ Requirements on page 10.

Web Browser Requirements

See the following sections for more information on the Web browser requirements for Medical Imaging Viewer:

- If you are using Medical Imaging Viewer with OnBase Patient Window, see Patient Window on page 250.
- If you are using Medical Imaging Viewer with the OnBase Web Client, see Web Client Browser Requirements on page 12.
- If you are using Medical Imaging Viewer with the Unity Client or Medical Records Unity Client, see Unity Client Browser Requirements on page 13.

NilRead Software Requirements

Medical Imaging Viewer - NilRead requires NilRead version 4.2.28.92907 or later. For information about NilRead requirements, please see the documentation for NilRead administration.

MEDICAL RECORDS UNITY CLIENT

Overview

The following sections outline requirements information specific to Medical Records Unity Client in OnBase Foundation EP3. For general requirements information that applies to both Medical Records Unity Client and other modules, see the appropriate sections in General Requirements Considerations on page 1.

Database Requirements

See the following sections for more information on the database requirements for Medical Records Unity Client:

- For information on supported databases, see Databases Supported on page 6.
- For information on database and file servers, see Database/File Servers on page 8.
- For information on database client and server version compatibility, see Database Client / Server Version Compatibility on page 8.

Operating System Requirements

See the following sections for more information on the operating system requirements for Medical Records Unity Client:

- For information on the supported desktop operating systems, see the **Unity Client** table column in Supported Desktop Operating Systems on page 9.
- For information on the Microsoft .NET Framework requirements, see Microsoft .NET Framework Requirements on page 9.

Web Browser Requirements

See Unity Client Browser Requirements on page 13 for information on Unity Client web browser requirements.

Hardware Requirements

See Unity Client Platform Hardware Requirements on page 21 for information on Unity Client hardware requirements.

Microsoft Visual C++ Requirements

One or more versions of the Microsoft Visual C++ Redistributable Package are required. If not already present on your system, the required packages are installed when the **setup.exe** installer is used to install this module.

Workstations running the Medical Records Unity Client require the following:

- Microsoft Visual C++ 2010 Redistributable Package (x86)
- Microsoft Visual C++ 2013 Redistributable Package (x86)
- Microsoft Visual C++ 2015 Redistributable Package (x86)

Hyland Software - Microsoft Service Pack Statement

The developers of OnBase are dedicated to ensuring the monthly cumulative updates released by Microsoft[®] are compatible with OnBase. On the second Tuesday of each month, the Quality Assurance Department of Hyland Software evaluates the cumulative fixes released and labeled as Critical or Important by Microsoft. The details of the update provided by Microsoft are reviewed for interaction with OnBase and installed when appropriate for testing its compatibility with OnBase. If you have questions regarding a specific Microsoft cumulative update and its compatibility with OnBase, please contact your support provider.

Digital Input Device Compatibility

Digital input devices, such as scanners and digital cameras, can use the Windows Image Acquisition (WIA) driver model. Depending on the module being used, devices that use TWAIN, Kofax, or ISIS can also be used.

To use Windows Image Acquisition (WIA) digital input devices to acquire images, the WIA Windows service must be configured with an **Automatic** or **Manual** Startup Type. For more information on WIA, including a complete list of devices compatible with WIA, see http://www.microsoft.com.

For more information on the TWAIN standard for image acquisition devices, see http://www.twain.org.

Third-Party Software Requirements

Microsoft Office 2013 or later is required for working with Microsoft Office documents in the Medical Records Unity Client.

The following sections outline requirements information specific to Message Broker in OnBase Foundation EP3. For general requirements information that applies to both Message Broker and other modules, see the appropriate sections in General Requirements Considerations on page 1.

Microsoft .NET Framework Requirements

For information on the Microsoft .NET Framework requirements, see Microsoft .NET Framework Requirements on page 9.

Microsoft Visual C++ Requirements

For information on the Microsoft Visual C++ requirements, see Microsoft Visual C++ Requirements on page 10.

Miscellaneous Requirements

See the following sections for general statements on these miscellaneous requirements for Message Broker:

- Third-Party Software Compatibility on page 23
- About Virtual Environments on page 23
- 64-Bit Support Statement on page 24

The following sections outline requirements information specific to Minutes in OnBase Foundation EP3. For general requirements information that applies to both Minutes and other modules, see the appropriate sections in General Requirements Considerations on page 1.

Database Requirements

See Database Requirements on page 6.

Operating System Requirements

See the following sections for more information on the operating system requirements for Minutes:

- For information on the supported desktop operating systems, see the appropriate table column for the interface you are using (for example, OnBase Client, Web Client, or Unity Client) in Supported Desktop Operating Systems on page 9.
- For information on the Microsoft .NET Framework requirements, see Microsoft .NET Framework Requirements on page 9.
- For information on the Microsoft Visual C++ requirements, see Microsoft Visual C++ Requirements on page 10.

Hardware Requirements

For hardware requirements for Minutes, see OnBase Client Hardware Requirements on page 13.

ONBASE FOR MEDITECH WITH ODA

Overview

The following sections outline requirements information specific to OnBase for Meditech ODA in OnBase Foundation EP3. For general requirements information that applies to both OnBase for Meditech ODA and other modules, see the appropriate sections in General Requirements Considerations on page 1.

Database Requirements

See the following sections for more information on the database requirements for OnBase for Meditech ODA:

• For information on supported databases, see Databases Supported on page 6.

Note: The Hyland Multiserver does not support 64-bit Oracle databases.

- For information on database and file servers, see Database/File Servers on page 8.
- For information on database client and server version compatibility, see Database Client / Server Version Compatibility on page 8.

Operating System Requirements

See the following sections for more information on the operating system requirements for OnBase for Meditech ODA:

- For information on the supported desktop operating systems, see the Web/
 Application Server table column in Supported Desktop Operating Systems on page 9.
- For information on the Microsoft .NET Framework requirements, see Microsoft .NET Framework Requirements on page 9.

Note: The .NET Framework requirement applies to the OnBase Application Server, the Processing Server (the server hosting the Hyland Meditech Release Service and, if needed, the Hyland Multiserver and the Hyland Printserver), the server hosting the Hyland Meditech Listener, and the client-side workstations where the OnBase for Meditech Viewer is installed.

• For information on Microsoft Visual C++ requirements for the Application/Web server, see Server C++ Requirements on page 10.

Web Browser Requirements

See Server Browser Requirements on page 13 for information on the Application Server browser requirements.

Meditech Requirements

Your Meditech solution must be licensed and registered for Optical Disk Archiving (ODA) in order for your OnBase for Meditech ODA solution to function.

Note: If your Meditech solution is not, or cannot be, ODA-enabled, contact your solution provider or see the OnBase for Meditech without ODA documentation for more information on building an OnBase for Meditech solution.

For information on the hardware and software requirements for your Meditech Magic or Client/ Server with ODA solution, contact your Meditech solution provider.

Hyland Multiserver Microsoft Visual C++ Requirements

One or more versions of the Microsoft Visual C++ Redistributable Package are required. If not already present on your system, the required packages are installed when the **setup.exe** installer is used to install this module.

Workstations running the Hyland Multiserver require the following:

- Microsoft Visual C++ 2005 Redistributable Package (x86)
- Microsoft Visual C++ 2019 Redistributable Package (x86)

Installing ActiveX Controls

When ActiveX controls are deployed through the Web browser on a system with UAC enabled, the user is prompted to install each control asking **Do you want to allow the following program to make changes to this computer?**

The prompt is displayed the first time each ActiveX control is needed. Users who are logged on as administrators can click **Yes** to install the specified ActiveX control. Once the control is installed, the user is not prompted again for that control.

If the user is logged on as a standard user rather than an administrator, then an administrator must provide his or her credentials before the control can be installed. To avoid this scenario, deploy the Web ActiveX controls using the Hyland Web ActiveX Controls installer.

The following sections outline requirements information specific to the OnBase VNA module in OnBase Foundation EP3. For general requirements information that applies to both VNA and other modules, see the appropriate sections in General Requirements Considerations on page 1.

Database Requirements

See Database Requirements on page 6.

Operating System Requirements

See the following sections for more information on the operating system requirements for VNA:

- For information on the supported desktop operating systems, see the **OnBase Client** table column in Supported Desktop Operating Systems on page 9.
- For information on the Microsoft .NET Framework requirements, see Microsoft .NET Framework Requirements on page 9.
- For information on the Microsoft Visual C++ requirements, see Microsoft Visual C++ Requirements on page 10.

Hardware Requirements

See OnBase Client Hardware Requirements on page 13.

OFFICE BUSINESS APPLICATION FOR 2016

Overview

The following sections outline requirements information specific to Office Business Application for 2016 in OnBase Foundation EP3. For general requirements information that applies to both Office Business Application for 2016 and other modules, see the appropriate sections in General Requirements Considerations on page 1.

For general requirements information on the Hyland Office Products Installers, see Hyland Office Products Installers on page 161.

Database Requirements

See the following sections for more information on the database requirements for Office Business Application for 2016:

- For information on supported databases, see Databases Supported on page 6.
- For information on database and file servers, see Database/File Servers on page 8.

Operating System Requirements

See the following sections for more information on the operating system requirements for Office Business Application for 2016:

- For information on the supported desktop operating systems, see the **Unity Client** table column in Supported Desktop Operating Systems on page 9.
- For information on the Microsoft .NET Framework requirements, see Microsoft .NET Framework Requirements on page 9.
- For information on the Microsoft Visual C++ requirements for the Application and Web Servers, see Server C++ Requirements on page 10.

Web Browser Requirements

See Unity Client Browser Requirements on page 13 for information on browser requirements for the Unity Client.

Hardware Requirements

See Unity Client Platform Hardware Requirements on page 21 for information on hardware requirements for the Unity Client.

Third-Party Software Requirements

Caution: OnBase does not support mixed 2010, 2013, and 2016 Microsoft Office installations with the Office Business Application modules.

Microsoft Office 2016 is required to use the Office Business Application for 2016. The latest service pack is also required.

Microsoft Outlook 2016 is required to email documents from the Office Business Application for 2016.

Note: When installing the Office Business Application for 2016, the installer does not check for the correct Office version installed. If you do not have the correct Office version installed, the Office Business Application for 2016 installs but is not functional.

Microsoft Office 64-Bit Support Statement

The OnBase suite of products is tested on 64-bit systems and is capable of being deployed on 64-bit systems using the Windows 32-bit on Windows 64-bit Emulator (WOW64) layer. While OnBase modules that integrate with Microsoft Office applications can be used with the 64-bit versions of these applications, the 32-bit versions of these Microsoft Office applications are recommended for the OnBase integrations. Consult the Microsoft Office Support Statement for your version of Microsoft Office in the Hyland Office Products Installers chapter of this module reference guide for complete details on the limitations to using a 64-bit version of these applications.

Supported database versions that are deployed on a 64-bit database server are also supported. For more information, contact your solution provider.

Hyland Software - Microsoft Service Pack Statement

The developers of OnBase are dedicated to ensuring the monthly cumulative updates released by Microsoft[®] are compatible with OnBase. On the second Tuesday of each month, the Quality Assurance Department of Hyland Software evaluates the cumulative fixes released and labeled as Critical or Important by Microsoft. The details of the update provided by Microsoft are reviewed for interaction with OnBase and installed when appropriate for testing its compatibility with OnBase. If you have questions regarding a specific Microsoft cumulative update and its compatibility with OnBase, please contact your support provider.

OFFICE BUSINESS APPLICATION FOR 2019

Overview

The following sections outline requirements information specific to Office Business Application for 2019 in OnBase Foundation EP3. For general requirements information that applies to both Office Business Application for 2019 and other modules, see the appropriate sections in General Requirements Considerations on page 1.

For general requirements information on the Hyland Office Products Installers, see Hyland Office Products Installers on page 161.

Database Requirements

See the following sections for more information on the database requirements for Office Business Application for 2019:

- For information on supported databases, see Databases Supported on page 6.
- For information on database and file servers, see Database/File Servers on page 8.

Operating System Requirements

See the following sections for more information on the operating system requirements for Office Business Application for 2019:

- For information on the supported desktop operating systems, see the **Unity Client** table column in Supported Desktop Operating Systems on page 9.
- For information on the Microsoft .NET Framework requirements, see Microsoft .NET Framework Requirements on page 9.
- For information on the Microsoft Visual C++ requirements for the Application and Web Servers, see Server C++ Requirements on page 10.

Web Browser Requirements

See Unity Client Browser Requirements on page 13 for information on browser requirements for the Unity Client.

Hardware Requirements

See Unity Client Platform Hardware Requirements on page 21 for information on hardware requirements for the Unity Client.

Third-Party Software Requirements

Caution: OnBase does not support mixed 2010, 2013, 2016, and 2019 Microsoft Office installations with the Office Business Application modules.

Microsoft Office 2019 is required to use the Office Business Application for 2019. The latest service pack is also required.

Microsoft Outlook 2019 is required to email documents from the Office Business Application for 2019.

Note: When installing the Office Business Application for 2019, the installer does not check for the correct Office version installed. If you do not have the correct Office version installed, the Office Business Application for 2019 installs but is not functional.

Microsoft Office 64-Bit Support Statement

The OnBase suite of products is tested on 64-bit systems and is capable of being deployed on 64-bit systems using the Windows 32-bit on Windows 64-bit Emulator (WOW64) layer. While OnBase modules that integrate with Microsoft Office applications can be used with the 64-bit versions of these applications, the 32-bit versions of these Microsoft Office applications are recommended for the OnBase integrations. Consult the Microsoft Office Support Statement for your version of Microsoft Office in the Hyland Office Products Installers chapter of this module reference guide for complete details on the limitations to using a 64-bit version of these applications.

Supported database versions that are deployed on a 64-bit database server are also supported. For more information, contact your solution provider.

Hyland Software - Microsoft Service Pack Statement

The developers of OnBase are dedicated to ensuring the monthly cumulative updates released by Microsoft[®] are compatible with OnBase. On the second Tuesday of each month, the Quality Assurance Department of Hyland Software evaluates the cumulative fixes released and labeled as Critical or Important by Microsoft. The details of the update provided by Microsoft are reviewed for interaction with OnBase and installed when appropriate for testing its compatibility with OnBase. If you have questions regarding a specific Microsoft cumulative update and its compatibility with OnBase, please contact your support provider.

The following sections outline requirements information specific to OnBase Patient Window in OnBase Foundation EP3. For general requirements information that applies to both OnBase Patient Window and other modules, see the appropriate sections in General Requirements Considerations on page 1.

Database Requirements

See Database Requirements on page 6.

Operating System Requirements

See the following sections for more information on the operating system requirements for OnBase Patient Window:

- For information on the supported server operating systems, see the **Web/Application Server** table column in Supported Desktop Operating Systems on page 9.
- For information on the supported client operating systems, see the **Web Client** table column in Supported Desktop Operating Systems on page 9.
- For information on the Microsoft .NET Framework requirements, see Microsoft .NET Framework Requirements on page 9.
- For information on the Microsoft Visual C++ requirements, see Microsoft Visual C++ Requirements on page 10.

Web Browser Requirements

See the following sections for more information on the Web browser requirements for OnBase Patient Window.

Server Browser Requirements

See Server Browser Requirements on page 13.

ActiveX Client Type

The ActiveX client type is supported on Microsoft Internet Explorer 11 (IE 11) running in IE 11 document mode.

HTML Client Type

The HTML client type is supported on the following browsers:

- Mozilla Firefox Extended Support Release (ESR) 52 and ESR 60
- Windows only: Microsoft Internet Explorer 11 (IE 11)
- Mac OS only: Safari 10.0.x, 10.1.x, 11.0.x, and 11.1.x with the exceptions of full screen mode and Safari Reader

Pop-Up Blockers

Pop-up blockers are not supported. On client workstations, either pop-up blockers must be disabled, or OnBase Patient Window must be added to the pop-up blocker's list of sites that allow pop-ups.

Internet Explorer Settings

Tabbed Browsing

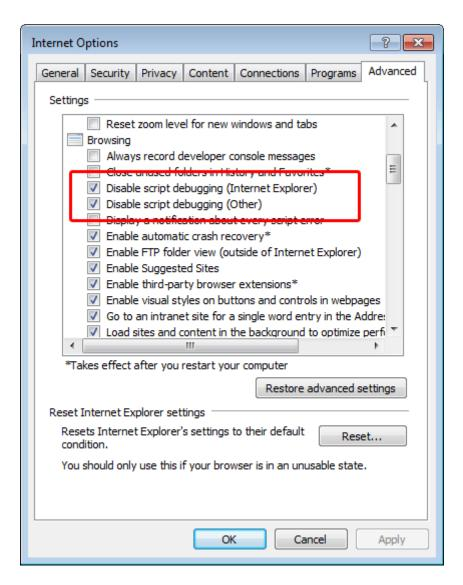
It is considered a best practice to make sure Internet Explorer's Tabbed Browsing Settings are configured to use either of the following pop-up settings:

- · Always open pop-ups in a new window
- · Let Internet Explorer decide how pop-ups should open

Using these settings will ensure OnBase Patient Window functions as intended.

Internet Explorer Disable Script Debugging

Internet Explorer Settings must have **Disable Script Debugging (Internet Explorer)** and **Disable Script Debugging (Other)** checked (from Internet Explorer, select **Tools** | **Internet Options...** | **Advanced**):

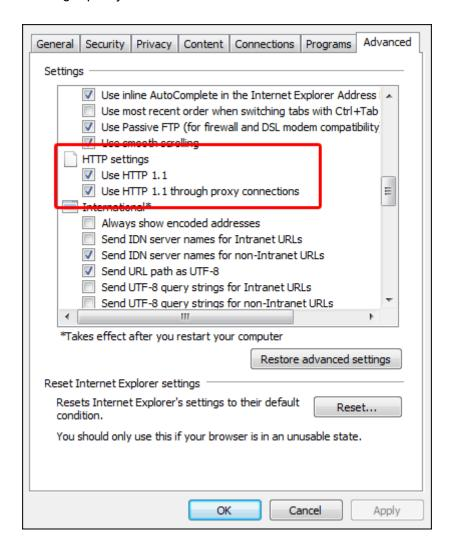


Proxy Server Setup

Ensure the following items are configured when using a Proxy Server:

Server side — If the Web server is using a proxy server, verify that the proxy is setup with HTTP 1.1.

Client side — In Internet Explorer, please ensure that **HTTP 1.1 through proxy connections** is checked when using a proxy.



Server and Core Services Hardware Requirements

See the following sections for more information on the hardware requirements for OnBase Patient Window:

- For 64-bit server-side hardware requirements, see 64-Bit Server Hardware Requirements on page 13.
- For 32-bit server-side hardware requirements, see 32-Bit Server Hardware Requirements on page 12.
- For client-side hardware requirements, see Web Client Hardware Requirements on page 17.

The following sections outline requirements information specific to PCL Input Filter in OnBase Foundation EP3. For general requirements information that applies to both PCL Input Filter and other modules, see the appropriate sections in General Requirements Considerations on page 1.

Database Requirements

See Database Requirements on page 6.

Operating System Requirements

See the following sections for more information on the operating system requirements for PCL Input Filter:

- For information on the supported desktop operating systems, see the appropriate table column for the interface you are using (for example, OnBase Client, Web Client, or Unity Client) in Supported Desktop Operating Systems on page 9.
- For information on the Microsoft .NET Framework requirements, see Microsoft .NET Framework Requirements on page 9.
- For information on the Microsoft Visual C++ requirements, see Microsoft Visual C++ Requirements on page 10.

Hardware Requirements

See the following sections for more information on the hardware requirements for PCL Input Filter:

- If you are setting up a dedicated processing workstation, see Processing Workstation Minimum Hardware Requirements on page 14.
- If you are using AFP Input Filter with the OnBase Client, see Client Retrieval Workstation Hardware Requirements on page 13.

Supported File Formats

PCL Level 1 - 5 are supported.

Note: There are two types of PCL that are not supported: A PCL file that uses bitmapped fonts that are not represented within the file by the ASCII value of the characters, and HP-GL/2 extension to the PCL language.

The following sections outline requirements information specific to PDF Input Filter in OnBase Foundation EP3. For general requirements information that applies to both PDF Input Filter and other modules, see the appropriate sections in General Requirements Considerations on page 1.

Database Requirements

See Database Requirements on page 6.

Operating System Requirements

See the following sections for more information on the operating system requirements for PDF Input Filter:

• For information on the supported desktop operating systems, see the appropriate table column for the interface you are using (for example, OnBase Client, Web Client, or Unity Client) in Supported Desktop Operating Systems on page 9.

Note: Windows Server Core is not a supported Desktop Operating System for PDF Input Filter.

- For information on the Microsoft .NET Framework requirements, see Microsoft .NET Framework Requirements on page 9.
- For information on the Microsoft Visual C++ requirements, see Microsoft Visual C++ Requirements on page 10.

Hardware Requirements

If you are setting up a processing workstation, see Processing Workstation Minimum Hardware Requirements on page 14.

The following sections outline requirements information specific to PDFPop in OnBase Foundation EP3. For general requirements information that applies to both PDFPop and other modules, see the appropriate sections in General Requirements Considerations on page 1.

Prerequisites

PDFPop has the following prerequisites:

- · The Web Server must be licensed and installed.
- The user must exist in the OnBase user configuration.
- PDFPop must be in the <appnet/DocPop> folder of a standard OnBase ASP.NET Web Server installation. This location cannot be modified.
- The Web Server's Web.config file must specify the name of the OnBase data source to use with PDFPop.
- Any device accessing a PDFPop URL must have an application installed that allows the viewing of PDF documents.

See the **Web Server** module reference guide for Web Server requirements.

Operating System Requirements

See the following sections for more information on the operating system requirements for PDFPop:

- For information on the supported operating systems, see the **Web Client** table column in Supported Desktop Operating Systems on page 9.
- For information on the Microsoft .NET Framework requirements, see Microsoft .NET Framework Requirements on page 9.
- For information on the Microsoft Visual C++ requirements, see Server C++ Requirements on page 10.

Web Browser Requirements

The following web browsers are supported for use with FormPop and PDFPop:

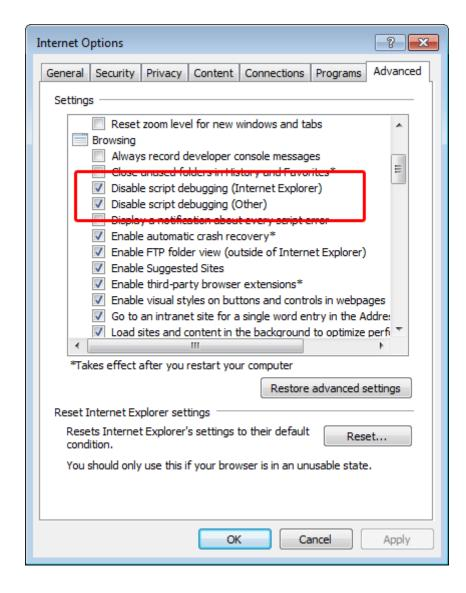
Web Browser	Supported Versions	
Internet Explorer	Internet Explorer 11	
Edge	EdgeHTML 14 and higher	
Firefox	Firefox 28 and higher (including non-ESR versions)	
Safari	Safari 9.1 and higher for OS X and macOS Safari for iOS	
Google Chrome	Chrome 29 and higher	

Web Client Additional Browser Requirements

See the following sections for additional web browser configuration required for PDFPop.

Internet Explorer Disable Script Debugging

Internet Explorer Settings must have **Disable Script Debugging (Internet Explorer)** and **Disable Script Debugging (Other)** checked (from Internet Explorer, select **Tools** | **Internet Options...** | **Advanced**):

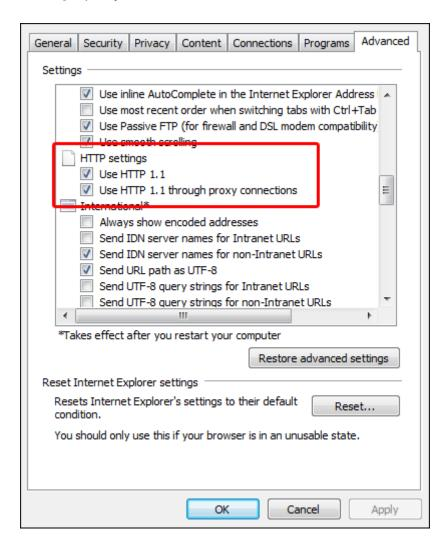


Proxy Server Setup

Ensure the following items are configured when using a Proxy Server:

Server side — If the Web server is using a proxy server, verify that the proxy is setup with HTTP 1.1.

Client side — In Internet Explorer, please ensure that **HTTP 1.1 through proxy connections** is checked when using a proxy.



Hardware Requirements

For hardware requirements for PDFPop, see Web Client Browser Requirements on page 12.

Miscellaneous Requirements

See the following sections for general statements on these miscellaneous requirements for PDFPop:

- Third-Party Software Compatibility on page 23
- About Virtual Environments on page 23
- 64-Bit Support Statement on page 24
- · Windows User Account Control Statement on page 24

PHYSICAL RECORDS MANAGEMENT

Overview

The following sections outline requirements information specific to Physical Records Management in OnBase Foundation EP3. For general requirements information that applies to both Physical Records Management and other modules, see the appropriate sections in General Requirements Considerations on page 1.

Database Requirements

See the following sections for more information on the database requirements for Physical Records Management:

- For information on supported databases, see Databases Supported on page 6.
- For information on database and file servers, see Database/File Servers on page 8.
- For information on database client and server version compatibility, see Database Client / Server Version Compatibility on page 8.

Operating System Requirements

See the following sections for more information on the operating system requirements for Physical Records Management:

- For information on the supported desktop operating systems, see the appropriate table column for the interface you are using (for example, OnBase Client, Web Client, or Unity Client) in Supported Desktop Operating Systems on page 9.
- For information on the Microsoft .NET Framework requirements, see Microsoft .NET Framework Requirements on page 9.
- For information on the Microsoft Visual C++ requirements, see Microsoft Visual C++ Requirements on page 10.

Web Browser Requirements

See the following sections for more information on the Web browser requirements for Physical Records Management:

- If you are using Physical Records Management with the Web Client, see Web Client Browser Requirements on page 12.
- If you are using Physical Records Management with the Unity Client, see Unity Client Browser Requirements on page 13.

Hardware Requirements

See the following sections for more information on the hardware requirements for Physical Records Management:

- If you are using Physical Records Management with the OnBase Client, see Client Retrieval Workstation Hardware Requirements on page 13.
- If you are using Physical Records Management the Web Client, see Web Client Hardware Requirements on page 20.
- If you are using Physical Records Management with the Unity Client, see Unity Client Platform Hardware Requirements on page 21.

Installing ActiveX Controls

When ActiveX controls are deployed through the Web browser on a system with UAC enabled, the user is prompted to install each control asking **Do you want to allow the following program to make changes to this computer?**

The prompt is displayed the first time each ActiveX control is needed. Users who are logged on as administrators can click **Yes** to install the specified ActiveX control. Once the control is installed, the user is not prompted again for that control.

If the user is logged on as a standard user rather than an administrator, then an administrator must provide his or her credentials before the control can be installed. To avoid this scenario, deploy the Web ActiveX controls using the Hyland Web ActiveX Controls installer.

The following sections outline requirements information specific to Print Distribution in OnBase Foundation EP3. For general requirements information that applies to both Print Distribution and other modules, see the appropriate sections in General Requirements Considerations on page 1.

Database Requirements

See Database Requirements on page 6.

Operating System Requirements

See the following sections for more information on the operating system requirements for Print Distribution:

- For information on the supported desktop operating systems, see the appropriate table column for the interface you are using (for example, OnBase Client, Web Client, or Unity Client) in Supported Desktop Operating Systems on page 9.
- For information on the Microsoft .NET Framework requirements, see Microsoft .NET Framework Requirements on page 9.
- For information on the Microsoft Visual C++ requirements, see Microsoft Visual C++ Requirements on page 10.

Hardware Requirements

See Client Retrieval Workstation Hardware Requirements on page 13.

PUBLIC SECTOR CONSTITUENCY WEB ACCESS

Overview

The following sections outline requirements information specific to Public Sector Constituency Web Access in OnBase Foundation EP3. For general requirements information that applies to both Public Sector Constituency Web Access and other modules, see the appropriate sections in General Requirements Considerations on page 1.

The following sections outline requirements information specific to the Quick Access Viewer in OnBase Foundation EP3. For general requirements information that applies to both the Quick Access Viewer and other modules, see the appropriate sections in General Requirements Considerations on page 1.

Prerequisites

Prior to installing the Quick Access Viewer, the following must be installed and configured:

- The Document Management REST API (version 0.8.0 or later)
- The Hyland IdP (version 1.0.0 or later)

See the **Identity and Access Management Services** documentation for information about configuring the Hyland IdP for the Quick Access Viewer.

Web Browser Requirements

The Quick Access Viewer is supported in the following web browsers.

Macintosh OS

On Mac OS, the Quick Access Viewer is supported in Safari version 13.0.2.

Windows OS

The Quick Access Viewer is supported in the following Windows browsers:

- Google Chrome 78
- Microsoft EdgeHTML 17
- Microsoft Internet Explorer 11 (IE 11)
- Mozilla Firefox 70

Application Version Requirements

Version 1.3.1 of the Quick Access Viewer is supported with OnBase Foundation EP3.

Additional Requirements

The following software must be installed or enabled on the server hosting the Quick Access Viewer:

- Internet Information Services (IIS)
- Microsoft .NET Core 2.1 Runtime & Hosting Bundle
- Microsoft .NET 4.7.2

The following sections outline requirements information specific to RCM Payment Processing in OnBase Foundation EP3. For general requirements information that applies to both RCM Payment Processing and other modules, see the appropriate sections in General Requirements Considerations on page 1.

Database Requirements

See Database Requirements on page 6.

Operating System Requirements

See the following sections for more information on the operating system requirements for RCM Payment Processing:

- For information on the supported desktop operating systems, see the appropriate table column for the interface you are using (for example, OnBase Client or Unity Client) in Supported Desktop Operating Systems on page 9.
- For information on the Microsoft .NET Framework requirements, see Microsoft .NET Framework Requirements on page 9.
- For information on the Microsoft Visual C++ requirements, see Microsoft Visual C++ Requirements on page 10.

Web Browser Requirements

See Unity Client Browser Requirements on page 13 for more information on the Web browser requirements for RCM Payment Processing.

Hardware Requirements

See the following sections for more information on the hardware requirements for RCM:

- For OnBase Client processing workstations, see OnBase Client Hardware Requirements on page 13.
- For RCM Unity Client end user workstations, see RCM Client Hardware Requirements on page 269.

RCM Client Hardware Requirements

Component	Minimum	Recommended	
СРИ	2.8 GHz	3.2 GHz	
Memory (RAM)	8 GB	12 GB	
Free Hard Disk Space (for installing and running the Unity Client)	500 MB		
Screen Resolution	1024 x 768 (1280 x 800)	1280 x 1024 (1440 x 900 widescreen)	
	Note: Using a lower resolution may result in a loss of functionality.		
Graphics Card	128 MB	256 MB with hardware acceleration support	

RCM PAYMENT PROCESSING (LEGACY)

Overview

The following sections outline requirements information specific to RCM Payment Processing (Legacy) in OnBase Foundation EP3. For general requirements information that applies to both RCM Payment Processing (Legacy) and other modules, see the appropriate sections in General Requirements Considerations on page 1.

Database Requirements

In OnBase Foundation EP3, only the following database is supported for use with the legacy RCM client:

Microsoft SQL Server 2016

Note: You must ensure that your SQL Server database client software version matches or exceeds the database server version. For example, if your database server is SQL Server 2012, verify that the database client is SQL Server 2012 (or later). Running a previous client version, such as SQL Server 2008, will result in system instability and memory issues. For instructions on determining your server and client versions, see the section on Database Client / Server version compatibility in the **Installation Requirements** manual.

Operating System Requirements

See the following sections for more information on the operating system requirements for RCM Payment Processing (Legacy):

- For information on the supported desktop operating systems, see the OnBase Client column in Supported Desktop Operating Systems on page 9.
- For information on the Microsoft .NET Framework requirements, see Microsoft .NET Framework Requirements on page 9.
- For information on the Microsoft Visual C++ requirements, see Microsoft Visual C++ Requirements on page 10.

The following sections outline requirements information specific to Records Management in OnBase Foundation EP3. For general requirements information that applies to both Records Management and other modules, see the appropriate sections in General Requirements Considerations on page 1.

Database Requirements

See the following sections for more information on the database requirements for Records Management:

- For information on supported databases, see Databases Supported on page 6.
- For information on database and file servers, see Database/File Servers on page 8.
- For information on database client and server version compatibility, see Database Client / Server Version Compatibility on page 8.

Operating System Requirements

See the following sections for more information on the operating system requirements for Records Management:

- For information on the supported desktop operating systems, see the appropriate table column for the interface you are using (for example, OnBase Client, Web Client, or Unity Client) in Supported Desktop Operating Systems on page 9.
- For information on the Microsoft .NET Framework requirements, see Microsoft .NET Framework Requirements on page 9.
- For information on the Microsoft Visual C++ requirements, see Microsoft Visual C++ Requirements on page 10.

Web Browser Requirements

See the following sections for more information on the Web browser requirements for Records Management:

- If you are using Records Management with the Web Client, see Web Client Browser Requirements on page 12.
- If you are using Records Management with the Unity Client, see Unity Client Browser Requirements on page 13.

Hardware Requirements

See the following sections for more information on the hardware requirements for Records Management:

- If you are using Records Management with the OnBase Client, see Client Retrieval Workstation Hardware Requirements on page 13.
- If you are using Records Management the Web Client, see Web Client Hardware Requirements on page 20.
- If you are using Records Management with the Unity Client, see Unity Client Platform Hardware Requirements on page 21.

RELEASE OF INFORMATION (UNITY)

Overview

The following sections outline requirements information specific to Release of Information (Unity) in OnBase Foundation EP3. For general requirements information that applies to both Release of Information (Unity) and other modules, see the appropriate sections in General Requirements Considerations on page 1.

Database Requirements

See the following sections for more information on the database requirements for Release of Information (Unity):

- For information on supported databases, see Databases Supported on page 6.
- For information on database and file servers, see Database/File Servers on page 8.

Operating System Requirements

See the following sections for more information on the operating system requirements for Release of Information (Unity):

- For information on the supported desktop operating systems, see the **Unity Client** table column in Supported Desktop Operating Systems on page 9.
- For information on the Microsoft .NET Framework requirements, see Microsoft .NET Framework Requirements on page 9.

Web Browser Requirements

See Unity Client Browser Requirements on page 13 for information on the Unity Client browser requirements.

Hardware Requirements

See Unity Client Platform Hardware Requirements on page 21 for information on hardware requirements for the Unity Client.

ROI Packet Generation Server Requirements

The ROI Packet Generation Server is responsible for creating release of information packets. It hosts the ROI Packet Generation service.

The server can be a physical or virtual server, and it must meet the following requirements:

Component	Requirement	
Processor	4 Core 3.2 GHz or greater	
RAM	8 GB	
Operating System	Same as OnBase Application Server	
Adobe and Microsoft Office Software	 Microsoft[®] Word 2010, Microsoft Word 2013, or Microsoft Word 2016 Adobe[®] Acrobat Reader[®] 	
Server .NET / XML / Runtime Libraries	Same as OnBase Application Server	

The following storage configuration is recommended. Actual requirements may vary per solution.

Drive	Туре	Configuration	Usage	Size
C:\	DAS	RAID 1	Operating System	72 GB
D:\	DAS	RAID 1	Data Files	50 GB

The following sections outline requirements information specific to Remittance Processor in OnBase Foundation EP3. For general requirements information that applies to both Remittance Processor and other modules, see the appropriate sections in General Requirements Considerations on page 1.

Database Requirements

See Database Requirements on page 6.

Operating System Requirements

See the following sections for more information on the operating system requirements for Remittance Processor:

- For information on the supported desktop operating systems, see the **OnBase Client** table column in Supported Desktop Operating Systems on page 9.
- For information on the Microsoft .NET Framework requirements, see Microsoft .NET Framework Requirements on page 9.
- For information on the Microsoft Visual C++ requirements, see Microsoft Visual C++ Requirements on page 10.

Hardware Requirements

See Client Retrieval Workstation Hardware Requirements on page 13.

Additional Requirements Considerations

See Data Execution Prevention (DEP) on page 25.

The following sections outline requirements information specific to Replicated Disk Groups in OnBase Foundation EP3. For general requirements information that applies to both Replicated Disk Groups and other modules, see the appropriate sections in General Requirements Considerations on page 1.

Database Requirements

See Database Requirements on page 6.

C++ Requirements

The following Microsoft Visual C++ Redistributable Packages are required:

- Microsoft Visual C++ 2012 Redistributable Package (x64)
- Microsoft Visual C++ 2019 Redistributable Package (x64)

If not already present on your system, these packages are installed when the **setup.exe** installer is used to install the OnBase Client or Configuration modules.

Operating System Requirements

See the following sections for more information on the operating system requirements for Replicated Disk Groups:

- For information on the supported desktop operating systems, see the **OnBase Client** table column in Supported Desktop Operating Systems on page 9.
- For information on the Microsoft Visual C++ requirements, see Microsoft Visual C++ Requirements on page 10.

Hardware Requirements

See OnBase Client Hardware Requirements on page 13.

The following sections outline requirements information specific to Report Capture with Meditech Magic and Meditech 6.0 in OnBase Foundation EP3. For general requirements information that applies to both Report Capture and other modules, see the appropriate sections in General Requirements Considerations on page 1.

Database Requirements

See the following sections for more information on the database requirements for Report Capture:

For information on supported databases, see Databases Supported on page 6.

Note: Oracle databases are not supported for Report Capture.

- For information on database and file servers, see Database/File Servers on page 8.
- For information on database client and server version compatibility, see Database Client / Server Version Compatibility on page 8.

Note: Database client and server version compatibility is only pertinent to installing Report Capture with Meditech 6.0.

Operating System Requirements

See the following sections for more information on the operating system requirements for Report Capture:

- For information on the supported desktop operating systems, see the OnBase Client and Web/Application Server table columns in Supported Desktop Operating Systems on page 9.
- For information on the Microsoft .NET Framework requirements, see Microsoft .NET Framework Requirements on page 9.
- For information on Microsoft Visual C++ requirements for the Web/Application server, see Server C++ Requirements on page 10.

Hardware Requirements

See Client Retrieval Workstation Hardware Requirements on page 13 for information on hardware requirements for client retrieval workstations.

Microsoft Visual C++ Requirements

One or more versions of the Microsoft Visual C++ Redistributable Package are required. If not already present on your system, the required packages are installed when the setup.exe installer is used to install this module.

Workstations running Report Capture require the following:

- Microsoft Visual C++ 2012 Redistributable Package (x86)
- Microsoft Visual C++ 2013 Redistributable Package (x86)
- Microsoft Visual C++ 2019 Redistributable Package (x86)

The following sections outline requirements information specific to Report Mining in OnBase Foundation EP3. For general requirements information that applies to both Report Mining and other modules, see the appropriate sections in General Requirements Considerations on page 1.

Database Requirements

See Database Requirements on page 6.

Operating System Requirements

See the following sections for more information on the operating system requirements for Report Mining:

- For information on the supported desktop operating systems, see the appropriate table column for the interface you are using (for example, OnBase Client, Web Client, or Unity Client) in Supported Desktop Operating Systems on page 9.
- For information on the Microsoft .NET Framework requirements, see Microsoft .NET Framework Requirements on page 9.
- For information on the Microsoft Visual C++ requirements, see Microsoft Visual C++ Requirements on page 10.

Hardware Requirements

See Client Retrieval Workstation Hardware Requirements on page 13.

Third-Party Software Requirements

Report Mining workstations require a supported version of Microsoft Office Excel.

REPORT MINING INTEGRATION FOR DATAWATCH MONARCH

Overview

The following sections outline requirements information specific to Report Mining Integration for Datawatch Monarch in OnBase Foundation EP3. For general requirements information that applies to both Report Mining Integration for Datawatch Monarch and other modules, see the appropriate sections in General Requirements Considerations on page 1.

Database Requirements

See Database Requirements on page 6.

Operating System Requirements

See the following sections for more information on the operating system requirements for Report Mining Integration for Datawatch Monarch:

- For information on the supported desktop operating systems, see the appropriate table column for the interface you are using (for example, OnBase Client, Web Client, or Unity Client) in Supported Desktop Operating Systems on page 9.
- For information on the Microsoft .NET Framework requirements, see Microsoft .NET Framework Requirements on page 9.
- For information on the Microsoft Visual C++ requirements, see Microsoft Visual C++ Requirements on page 10.

Hardware Requirements

See Client Retrieval Workstation Hardware Requirements on page 13.

Third-Party Software Requirements

Report Mining Integration for Datawatch Monarch requires Datawatch Modeler version 12, or Datawatch Monarch versions 12.4, 13, 13.4, 14.0, 15.0, and 15.3. This integration cannot be used with earlier versions of the Datawatch Monarch product line.

The Datawatch Monarch application must be installed on each workstation that will configure or use the Report Mining Integration for Datawatch Monarch module.

REPORT MINING INTEGRATION FOR DATAWATCH REPORT MINING SERVER

Overview

The following sections outline requirements information specific to the Report Mining Integration for Datawatch Report Mining Server in OnBase Foundation EP3. For general requirements information that applies to both the Report Mining Integration for Datawatch Report Mining Server and other modules, see the appropriate sections in General Requirements Considerations on page 1.

Database Requirements

See Database Requirements on page 6.

Operating System Requirements

See the following sections for more information on operating system requirements for the Report Mining Integration for Datawatch Report Mining Server:


- For information on supported server operating systems, see Supported Desktop Operating Systems on page 9.
- For information on the Microsoft .NET Framework requirements, see Microsoft .NET Framework Requirements on page 9.
- For information on the Microsoft Visual C++ requirements, see Microsoft Visual C++ Requirements on page 10.

Web Browser Requirements

See Web Client Browser Requirements on page 12.

Internet Explorer Disable Script Debugging

Internet Explorer Settings must have **Disable Script Debugging (Internet Explorer)** and **Disable Script Debugging (Other)** checked (from Internet Explorer, select **Tools** | **Internet Options...** | **Advanced**):

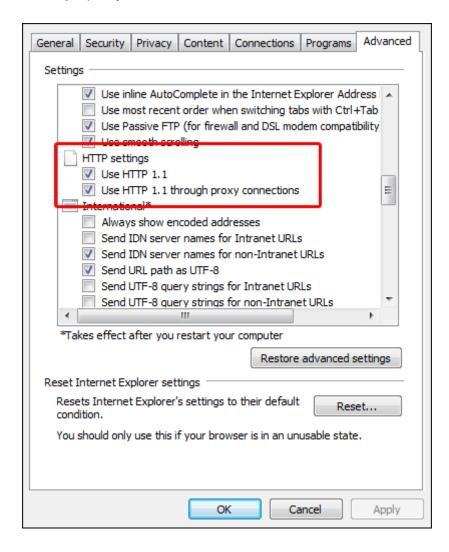


Proxy Server Setup

Ensure the following items are configured when using a Proxy Server:

Server side — If the Web server is using a proxy server, verify that the proxy is setup with HTTP 1.1.

Client side — In Internet Explorer, please ensure that **HTTP 1.1 through proxy connections** is checked when using a proxy.



Hardware Requirements

See Web Client Hardware Requirements on page 20.

Datawatch RMS Software Support

Report Mining Integration for Datawatch Report Mining Server supports Datawatch Report Mining Server (Datawatch RMS) versions 4.5, 5.0, 11.5, 12.3, 14.0, 15.0, and 15.3.

Report Mining Integration for Datawatch Report Mining Server

Data mining is supported for model files with *.XMOD or *.DMOD file formats.

Note: Files with the legacy *.MOD format may need to be converted in order to be used with more recent versions of Datawatch RMS. More information on the conversion and on supported file formats is available from Datawatch.

The following sections outline requirements information specific to Report Services in OnBase Foundation EP3. For general requirements information that applies to both Report Services and other modules, see the appropriate sections in General Requirements Considerations on page 1.

General Requirements

Report Services requires an OnBase Application server with the Report Services server components installed. For more information on installing the OnBase Application server and Report Services server components, see the Application Server module reference guide.

Microsoft Data Access Components is required for data scenarios.

IIS

Microsoft Internet Information Services (IIS) is required on the Report Services server.

.NET Framework

The version of the .NET Framework required by the module being installed must be installed on both the deployment and client machines before installation.

For Oracle 11g databases, the **Oracle Data Provider for .NET** and **Oracle Providers for ASP.NET** components must be installed with the Oracle client on the OnBase Application Server. Consult the documentation provided by Oracle for details on installing these components using the installers provided by Oracle.

For more information on .NET Framework requirements, see Microsoft .NET Framework Requirements on page 9

REPORTING DASHBOARDS

Overview

The following sections outline requirements information specific to Reporting Dashboards in OnBase Foundation EP3. For general requirements information that applies to both Reporting Dashboards and other modules, see the appropriate sections in General Requirements Considerations on page 1.

The following sections outline requirements information specific to REQ Connect in OnBase Foundation EP3. For general requirements information that applies to both REQ Connect and other modules, see the appropriate sections in General Requirements Considerations on page 1.

Required Modules

The following OnBase modules are required for IAConnect:

- Application Server
- Client
- · Report Services
- Single Sign-On for Microsoft Active Directory Service
- · Unity Client
- · Web Client
- · Web Server
- Workflow
- Workflow Approval Management

Costpoint Versions Supported

- · Costpoint 6
- · Costpoint 7

Tested in the following minor versions:

- 7.0
- 7.0.1
- 7.1
- 7.1.1

Caution: Other minor versions of Costpoint have not been tested with IAConnect. Performing acceptance testing is recommended before deploying in a production environment.

SIGNATURE DEFICIENCIES FOR EPIC

Overview

The following sections outline requirements information specific to Signature Deficiencies for Epic in OnBase Foundation EP3. For general requirements information that applies to both Signature Deficiencies for Epic and other modules, see the appropriate sections in General Requirements Considerations on page 1.

Database Requirements

See the following sections for more information on the database requirements for Signature Deficiencies for Epic:

- For information on supported databases, see Databases Supported on page 6.
- For information on database and file servers, see Database/File Servers on page 8.
- For information on database client and server version compatibility, see Database Client / Server Version Compatibility on page 8.

Note: The OnBase Client and Configuration modules require an ODBC connection to the OnBase database.

Operating System Requirements

See the following sections for more information on the operating system requirements for Signature Deficiencies for Epic:

- For information on the supported desktop operating systems, see the Web/
 Application Server table column in Supported Desktop Operating Systems on page 9.
- For information on the Microsoft .NET Framework requirements, see Microsoft .NET Framework Requirements on page 9.

Note: The .NET Framework requirement applies to the OnBase Application Server, client workstations running Signature Deficiencies for Epic, and the Hyland Integration for Epic installer.

• For information on Microsoft Visual C++ Requirements for the Application Server, see Server C++ Requirements on page 10.

Web Browser Requirements

See Server Browser Requirements on page 13 for information on the Application Server browser requirements.

Hardware Requirements

See 32-Bit Server Hardware Requirements on page 16 for information on hardware requirements for a 32-bit Application Server.

Microsoft Visual C++ Requirements

One or more versions of the Microsoft Visual C++ Redistributable Package are required. If not already present on your system, the required packages are installed when the **setup.exe** installer is used to install this module.

Client Workstation Visual C++ Runtime Requirements

Signature Deficiencies for Epic requires the Microsoft Visual C++ 2015 Redistributable Package (x86) to be installed on client workstations.

Compatible Epic Versions

Signature Deficiencies for Epic requires the Epic HIM application with the Chart Deficiency module. You can use Signature Deficiencies for Epic with the following Epic versions:

- · Epic August 2018 and later
- Epic February 2018
- Epic 2017
- Epic 2015

The following sections outline requirements information specific to Signature Pad Interface in OnBase Foundation EP3. For general requirements information that applies to both Signature Pad Interface and other modules, see the appropriate sections in General Requirements Considerations on page 1.

Database Requirements

See Database Requirements on page 6.

Operating System Requirements

See the following sections for more information on the operating system requirements for Signature Pad Interface:

- For information on the supported desktop operating systems, see the appropriate table column for the interface you are using (for example, OnBase Client, Web Client, or Unity Client) in Supported Desktop Operating Systems on page 9.
- For information on the Microsoft .NET Framework requirements, see Microsoft .NET Framework Requirements on page 9.
- For information on the Microsoft Visual C++ requirements, see Microsoft Visual C++ Requirements on page 10.

Web Browser Requirements

See the following sections for more information on the Web browser requirements for Signature Pad Interface:

- If you are using Signature Pad Interface with the Web Client, see Web Client Browser Requirements on page 12.
- If you are using Signature Pad Interface with the Unity Client, see Unity Client Browser Requirements on page 13.

Hardware Requirements

See the following sections for more information on the hardware requirements for Signature Pad Interface:

- If you are using Signature Pad Interface with the OnBase Client, see Client Retrieval Workstation Hardware Requirements on page 13.
- If you are using Signature Pad Interface with the Web Client, see Web Client Hardware Requirements on page 20.
- If you are using Signature Pad Interface with the Unity Client, see Unity Client Platform Hardware Requirements on page 21.

Third-Party Software Requirements

Signature Pad Interface requires appropriate drivers compatible with Topaz or Wacom models. Refer to the respective product page for complete download instructions for the appropriate drivers.

The following sections outline requirements information specific to Statement Composition in OnBase Foundation EP3. For general requirements information that applies to both Statement Composition and other modules, see the appropriate sections in General Requirements Considerations on page 1.

Database Requirements

See Database Requirements on page 6.

Operating System Requirements

See the following sections for more information on the operating system requirements for Statement Composition:

- For information on the supported desktop operating systems, see the appropriate table column for the interface you are using (for example, OnBase Client, Web Client, or Unity Client) in Supported Desktop Operating Systems on page 9.
- For information on the Microsoft .NET Framework requirements, see Microsoft .NET Framework Requirements on page 9.
- For information on the Microsoft Visual C++ requirements, see Microsoft Visual C++ Requirements on page 10.

Hardware Requirements

See the following sections for more information on the hardware requirements for Statement Composition:

- If you are setting up a dedicated processing workstation, see Processing Workstation Minimum Hardware Requirements on page 14.
- If you are using Statement Composition with the OnBase Client, see Client Retrieval Workstation Hardware Requirements on page 13.

The following sections outline requirements information specific to StatusView in OnBase Foundation EP3. For general requirements information that applies to both StatusView and other modules, see the appropriate sections in General Requirements Considerations on page 1.

Miscellaneous Requirements

See the following sections for general statements on these miscellaneous requirements for StatusView:

- Third-Party Software Compatibility on page 23
- About Virtual Environments on page 23
- 64-Bit Support Statement on page 24
- Windows User Account Control Statement on page 24

Web Server Requirements

StatusView is part of the Web Client; therefore, it requires Core Services and a functioning Web Server.

The Web Server must be able to request and access StatusView web pages. Ensure that you can retrieve StatusView web pages from the Web Server that is hosting OnBase.

See the **Web Server** module reference guide for Web Server reguirements.

STORAGE INTEGRATION FOR EMC CENTERA

Overview

The following sections outline requirements information specific to Storage Integration for EMC Centera[®] in OnBase Foundation EP3. For general requirements information that applies to both Storage Integration for EMC Centera[®] and other modules, see the appropriate sections in General Requirements Considerations on page 1.

Storage Integration for EMC Centera[®] requires EMC Centera 32-bit SDK version 3.2P3 or 3.2P5. OnBase requires the 32-bit version of the SDK under both 32-bit and 64-bit operating systems.

If you are running the integration using 2-Tier Mode, the Centera SDK must be installed on the OnBase Client workstation in the system path.

If you are running the integration using 3-Tier Mode, the Centera SDK must be installed in the system path of the DCS server.

Note: The OnBase application server can only operate with Centera in 2-Tier mode.

Caution: Ensure that you use the same Centera SDK version throughout your system to avoid any potential data problems caused by mismatched versions. Files archived to Centera using one EMC Centera SDK version are not retrievable using another version. In mixed environments it is recommended to upgrade all appropriate workstations to the same version.

Operating System Requirements

See the following sections for more information on the operating system requirements for Storage Integration for EMC Centera[®]:

- For information on the supported desktop operating systems, see the appropriate table column for the interface you are using (for example, OnBase Client, Web Client, or Unity Client) in Supported Desktop Operating Systems on page 9.
- For information on the Microsoft .NET Framework requirements, see Microsoft .NET Framework Requirements on page 9.
- For information on the Microsoft Visual C++ requirements, see Microsoft Visual C++ Requirements on page 10.

Upgrading

Caution: OnBase systems that include a Centera unit as part of its document storage solution should not allow access to the production Centera unit for non-production installations (e.g., test or development systems). This is because the Centera unit does not contain a unique OnBase installation ID, meaning that if a document is purged from a non-production system that has access to the production Centera unit, that document is also purged from the production Centera unit.

When upgrading Storage Integration for EMC Centera® to OnBase 10.0 or higher, all OnBase Clients and OnBase servers must also be upgraded to 10.0 or higher, and any Distributed Centera Services servers must be upgraded to DCS version 1.1.5-b7 or higher.

When upgrading from a version prior to 2.0.1-b1, to version 2.0.1-b1 or higher, you must create an encryption key for to use after the upgrade has been performed. You must also create a key for new installations.

To create an encryption key, follow the **Validating**, **Updating**, **or Rotating the Encryption Key** instructions in the Configuration chapter of this manual.

STORAGE INTEGRATION FOR IBM TIVOLI

Overview

The following sections outline requirements information specific to Storage Integration for IBM Tivoli in OnBase Foundation EP3. For general requirements information that applies to both Storage Integration for IBM Tivoli and other modules, see the appropriate sections in General Requirements Considerations on page 1.

All clients accessing the Tivoli server must have access to the port on the server that is functioning as the connection to the disk groups.

Note: The OnBase web server can only operate with Tivoli in 2-Tier mode.

Operating System Requirements

See the following sections for more information on the operating system requirements for Storage Integration for IBM Tivoli:

- For information on the supported desktop operating systems, see the appropriate table column for the interface you are using (for example, OnBase Client, Web Client, or Unity Client) in Supported Desktop Operating Systems on page 9.
- For information on the Microsoft .NET Framework requirements, see Microsoft .NET Framework Requirements on page 9.
- For information on the Microsoft Visual C++ requirements, see Microsoft Visual C++ Requirements on page 10.

Upgrading

When upgrading from a version prior to 2.0.1-b1, to version 2.0.1-b1 or higher, you must create an encryption key for to use after the upgrade has been performed. You must also create a key for new installations.

To create an encryption key, follow the **Validating**, **Updating**, **or Rotating the Encryption Key** instructions in the Configuration chapter of this manual.

Tivoli Version

Storage Integration for IBM Tivoli is supported for Tivoli Storage Manager (TSM) Client versions 5.5.x and 6.2.x.

Consult the documentation for Tivoli provided by IBM for complete details on Tivoli Client/ Server version compatibility.

Caution: IBM has reported a known issue with mixed environments that are using both TSM Client 5.5.x and 6.2.x. Files archived to Tivoli using TSM Client 6.2.x are not retrievable using TSM Client 5.5.x. In mixed environments it is recommended to upgrade all workstations running TSM Client 5.5.x to TSM Client 6.2.x. Files archived using TSM Client 5.5.x are still retrievable using TSM Client 6.2.x.\

The following sections outline requirements information specific to Workflow Approval Management in OnBase Foundation EP3. For general requirements information that applies to both Workflow Approval Management and other modules, see the appropriate sections in General Requirements Considerations on page 1.

Database Requirements

See the following sections for more information on the database requirements for Workflow Approval Management:

- For information on the supported databases, see Databases Supported on page 6.
- For information about connection strings, see ADO.NET Connection Strings on page
 6.
- For information about file server and database servers, see Database/File Servers on page 8.

Operating System Requirements

See the following sections for more information on the operating system requirements for Workflow Approval Management:

- For information on general operating system requirements, see General Requirements on page 9.
- For information on Microsoft .NET Framework requirements, see Microsoft .NET Framework Requirements on page 9.
- For information on Microsoft Visual C++ requirements, see Microsoft Visual C++ Requirements on page 10.

Hardware Requirements

See the following sections for more information on the hardware requirements for Workflow Approval Management:

- For information on client hardware requirements, see OnBase Client Hardware Requirements on page 13.
- For information on server hardware requirements, see Server and Core Services Hardware Requirements on page 16.

The following sections outline requirements information specific to System Administration in OnBase Foundation EP3. For general requirements information that applies to both System Administration and other modules, see the appropriate sections in General Requirements Considerations on page 1.

Database Requirements

See the following sections for more information on the database requirements for System Administration:

- For information on supported databases, see Databases Supported on page 6.
- For information on database and file servers, see Database/File Servers on page 8.
- For information on database client and server version compatibility, see Database Client / Server Version Compatibility on page 8.

Operating System Requirements

See the following sections for more information on the operating system requirements for System Administration:

- For information on the supported desktop operating systems, see the **OnBase Client** table column in Supported Desktop Operating Systems on page 9.
- For information on the Microsoft .NET Framework requirements, see Microsoft .NET Framework Requirements on page 9.
- For information on the Microsoft Visual C++ requirements, see Microsoft Visual C++ Requirements on page 10.

Hyland Software - Microsoft Windows Updates

The developers of OnBase are dedicated to ensuring the regular cumulative updates released by Microsoft[®] are compatible with OnBase. The R&D Department of Hyland Software regularly evaluates the cumulative fixes released and labeled as Critical or Important by Microsoft. The details of the update provided by Microsoft are reviewed for interaction with OnBase, and the update is installed when appropriate for testing its compatibility with OnBase. If you have questions regarding a specific Microsoft cumulative update and its compatibility with OnBase, please contact your support provider.

Windows 10 Updates

For Windows 10 updates, Microsoft has introduced a new release cadence called the Semi Annual Channel (SAC). The SAC reduces the security patch and support cycle for versions of Windows 10 to 30 months. Hyland Software does not expect to encounter incompatibilities with Windows 10 updates, and it does not plan to change its process for the continued release and support of new versions of OnBase because of the new Microsoft SAC cadence. In the unlikely event that a future Windows 10 update introduces an incompatibility that prevents OnBase from operating as designed, Hyland will make commercially reasonable attempts to address the incompatibility in the latest release and the prior release. If an issue is determined to be related to an incompatible version of Windows 10, you may be required to upgrade to the current OnBase release to resolve the issue and maintain compatibility with Windows 10.

Miscellaneous Requirements

Data Execution Prevention (DEP)

Data Execution Prevention, or DEP, is a Windows feature that prevents execution of code from places where it should not be executed. Two kinds of DEP may be present on any system running any modern Windows client or server operating system: DEP software and hardware-based DEP. Each type of DEP prevents a different type of undesired code execution. By default, DEP software is contained in all modern Windows client and server operating systems. Hardware-based DEP, or computer-hardware enforced protection, requires a processor that will support hardware-based DEP. Processors that support hardware-based DEP do so through a set of instructions on the processor that implement the hardware protection. Hardware-based DEP is only used in Windows when such a processor is present.

If there is an issue with OnBase as a result of DEP, make sure an exception for OnBase has been created in your DEP settings.

Determining DEP Settings

The following instructions will help you determine whether DEP settings need to be adjusted on your system:

- 1. Log on to your operating system with administrator rights.
- 2. Open the Control Panel and select **System**. The **System** window is displayed.
- 3. Click **Advanced system settings** in the sidebar. The **System Properties** dialog box is displayed.
- 4. Select the Advanced tab.
- 5. Select the **Settings** button in the **Performance** section. The **Performance Options** dialog box is displayed.

6. Select the Data Execution Prevention tab.

When configuring DEP, two options are present to choose from: Turn on DEP for essential Windows programs and services only and Turn on DEP for all programs and services except those I select. The first option is selected by default for Windows client operating systems. The second option is selected by default for Windows server operating systems. When DEP is only turned on for essential Windows programs and services, OnBase will perform normally. However, when Turn on DEP for all programs and services except those I select has been chosen, and hardware-based DEP is enabled, exceptions need to be configured to exempt OnBase from DEP.

Note: Text at the bottom of the **Data Execution Prevention** tab will indicate whether hardware-based DEP is supported on your system.

Configuring Exceptions to DEP Settings

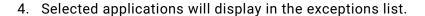
To configure exceptions to DEP settings:

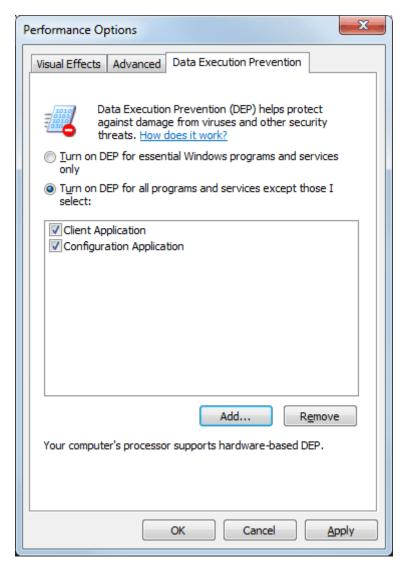
1. In the Data Execution Prevention tab, the Turn on DEP for all programs and services except those I select option should be already selected.

Caution: Do NOT select this option if it is not already selected. Selecting this option enables a higher DEP security level, which could potentially cause issues with other applications on your system.

- 2. Click Add...
- 3. Browse out to the location of your OnBase Configuration and/or Client executable files. Click **Open**.

Note: The location of the executables must be full paths.





If you continue to experience problems, consult your service provider.

Authenticode Signature Verification

The OnBase Client and Configuration modules each require an additional configuration file to complete a successful installation: **obclnt32.exe.config** and **obcfg32.exe.config**, for use with the OnBase Client and Configuration module, respectively. These files are necessary under the .NET Framework to enable or disable a check of the Authenticode signatures applied to the OnBase executables. Authenticode is a Microsoft technology that uses digital certificates to identify the publisher of an application to ensure the application's integrity and to verify that the software has not been infected by any malware since it was created.

These files are located in the same directory as the OnBase Client and Configuration module executables and are installed automatically by the Client Installer. Signature verification is disabled by default for both executables. For more information on this topic, see: http://support.microsoft.com/kb/936707.

Note: If you are running the OnBase Client or Configuration module via a UNC connection, and trust is set to verify by publisher, then Authenticode signature verification must be enabled. If trust is set to verify by UNC path, signature verification does not have to be enabled.

Enabling Authenticode Signature Verification

Locate the **obclnt32.exe.config** file for the OnBase Client or the **obcfg32.exe.config** file for the Configuration module. To enable signature verification:

- 1. Open the file for editing in a plain-text editor, such as Notepad.
- 2. Locate the generatePublisherEvidence element.
- Change the enabled attribute to true:
 <generatePublisherEvidence enabled="true"/>
- 4. Save and close the file.

Note: If the machine running the executables does not have Internet access, or the speed of the network to which it is connected is slow, it could take a noticeably long time to perform this check, causing the application to take longer to launch.

Disabling Authenticode Signature Verification

Locate the **obclnt32.exe.config** file for the OnBase Client or the **obcfg32.exe.config** file for the Configuration module. To disable signature verification:

- 1. Open the file for editing in a plain-text editor, such as Notepad.
- 2. Locate the generatePublisherEvidence element.
- 3. Change the enabled attribute to false: <generatePublisherEvidence enabled="false"/>
- 4. Save and close the file.

The following sections outline requirements information specific to Unity Briefcase in OnBase Foundation EP3. For general requirements information that applies to both Unity Briefcase and other modules, see the appropriate sections in General Requirements Considerations on page 1.

Database Requirements

See the following sections for more information on the database requirements for Unity Briefcase:

- For information on supported databases, see Databases Supported on page 6.
- For information on database and file servers, see Database/File Servers on page 8.

Operating System Requirements

See the following sections for more information on the operating system requirements for Unity Briefcase:

- For information on the supported desktop operating systems, see the **Unity Client** table column in Supported Desktop Operating Systems on page 9.
- For information on the Microsoft .NET Framework requirements, see Microsoft .NET Framework Requirements on page 9.

Microsoft Visual C++ Requirements

One or more versions of the Microsoft Visual C++ Redistributable Package are required. If not already present on your system, the required packages are installed when the **setup.exe** installer is used to install this module.

Each workstation where the module will be installed requires the following Microsoft Visual C++ Redistributable Packages:

- Microsoft Visual C++ 2005 Redistributable Package (x86)
- Microsoft Visual C++ 2012 Redistributable Package (x86/x64)
- Microsoft Visual C++ 2019 Redistributable Package (x86/x64)

Hyland Software - Microsoft Windows Updates

The developers of OnBase are dedicated to ensuring the regular cumulative updates released by Microsoft[®] are compatible with OnBase. The R&D Department of Hyland Software regularly evaluates the cumulative fixes released and labeled as Critical or Important by Microsoft. The details of the update provided by Microsoft are reviewed for interaction with OnBase, and the update is installed when appropriate for testing its compatibility with OnBase. If you have questions regarding a specific Microsoft cumulative update and its compatibility with OnBase, please contact your support provider.

Windows 10 Updates

For Windows 10 updates, Microsoft has introduced a new release cadence called the Semi Annual Channel (SAC). The SAC reduces the security patch and support cycle for versions of Windows 10 to 30 months. Hyland Software does not expect to encounter incompatibilities with Windows 10 updates, and it does not plan to change its process for the continued release and support of new versions of OnBase because of the new Microsoft SAC cadence. In the unlikely event that a future Windows 10 update introduces an incompatibility that prevents OnBase from operating as designed, Hyland will make commercially reasonable attempts to address the incompatibility in the latest release and the prior release. If an issue is determined to be related to an incompatible version of Windows 10, you may be required to upgrade to the current OnBase release to resolve the issue and maintain compatibility with Windows 10.

Web Browser Requirements

See Unity Client Browser Requirements on page 13 for information on Unity Client web browser requirements.

Hardware Requirements

See Unity Client Platform Hardware Requirements on page 21 for information on Unity Client hardware requirements.

Digital Input Device Compatibility

Digital input devices, such as scanners and digital cameras, can use the Windows Image Acquisition (WIA) driver model. Depending on the module being used, devices that use TWAIN, Kofax, or ISIS can also be used.

To use Windows Image Acquisition (WIA) digital input devices to acquire images, the WIA Windows service must be configured with an **Automatic** or **Manual** Startup Type. For more information on WIA, including a complete list of devices compatible with WIA, see http://www.microsoft.com.

For more information on the TWAIN standard for image acquisition devices, see http://www.twain.org.

SQL Server Compact 3.5

Each workstation where the module will be installed requires Microsoft SQL Server Compact 3.5 SP1 (or later service pack). Microsoft SQL Server Compact 3.5 SP1 is automatically installed when running the module installer. It is also automatically installed when installing the Unity Client.

The module uses SQL Server Compact for your workstation's database. This database is limited to 4 GB.

The following sections outline requirements information specific to the Unity Client in OnBase Foundation EP3. For general requirements information that applies to both the Unity Client and other modules, see the appropriate sections in General Requirements Considerations on page 1.

Database Requirements

See Database Requirements on page 6.

Operating System Requirements

See the following sections for more information on the operating system requirements for the Unity Client:

- For information on the supported desktop operating systems, see the Unity Client table column in Supported Desktop Operating Systems on page 9.
- For information on the Microsoft .NET Framework requirements, see Microsoft .NET Framework Requirements on page 9.
- For information on the Microsoft Visual C++ requirements, see Server C++ Requirements on page 10.

Hyland Software - Microsoft Windows Updates

The developers of OnBase are dedicated to ensuring the regular cumulative updates released by Microsoft[®] are compatible with OnBase. The R&D Department of Hyland Software regularly evaluates the cumulative fixes released and labeled as Critical or Important by Microsoft. The details of the update provided by Microsoft are reviewed for interaction with OnBase, and the update is installed when appropriate for testing its compatibility with OnBase. If you have questions regarding a specific Microsoft cumulative update and its compatibility with OnBase, please contact your support provider.

Windows 10 Updates

For Windows 10 updates, Microsoft has introduced a new release cadence called the Semi Annual Channel (SAC). The SAC reduces the security patch and support cycle for versions of Windows 10 to 30 months. Hyland Software does not expect to encounter incompatibilities with Windows 10 updates, and it does not plan to change its process for the continued release and support of new versions of OnBase because of the new Microsoft SAC cadence. In the unlikely event that a future Windows 10 update introduces an incompatibility that prevents OnBase from operating as designed, Hyland will make commercially reasonable attempts to address the incompatibility in the latest release and the prior release. If an issue is determined to be related to an incompatible version of Windows 10, you may be required to upgrade to the current OnBase release to resolve the issue and maintain compatibility with Windows 10.

Web Browser Requirements

See Unity Client Browser Requirements on page 13.

Server and Core Services Hardware Requirements

See Unity Client Platform Hardware Requirements on page 21.

HTTPS Automation Requirements

If you are installing Application Enabler and you want to expose an HTTPS endpoint to allow third-party applications to perform Application Enabler context events, additional requirements must be met.

The following requirements must be configured prior to enabling HTTPS Automation:

- A domain that will resolve to localhost.
- An HTTPS binding public/private key pair for the domain, in .PFX format, that must be trusted by all client workstations.
- The password for the private key must be OnBase.
- The key pair must be stored somewhere accessible to all clients using HTTPS
 Automation (for example, distributed to every workstation or stored in a network
 share accessible via UNC).

If you need a URL and certificate to use with an HTTPS binding, contact your first line of support.

Third-Party Software Requirements

Microsoft Office 2013 or greater is required to work with Microsoft Office documents in the Unity Client. Ensure that the latest Office service pack is installed.

Microsoft Outlook 2013 or greater, Lotus Notes 8.5.x, IBM Notes 9.0.x, or Novell GroupWise 2012 or 2014 is required to email documents in the Unity Client.

Digital Input Device Compatibility

Digital input devices, such as scanners and digital cameras, can use the Windows Image Acquisition (WIA) driver model. Depending on the module being used, devices that use TWAIN, Kofax, or ISIS can also be used.

To use Windows Image Acquisition (WIA) digital input devices to acquire images, the WIA Windows service must be configured with an **Automatic** or **Manual** Startup Type. For more information on WIA, including a complete list of devices compatible with WIA, see http://www.microsoft.com.

For more information on the TWAIN standard for image acquisition devices, see http://www.twain.org.

The following sections outline requirements information specific to Unity Forms in OnBase Foundation EP3. For general requirements information that applies to both Unity Forms and other modules, see the appropriate sections in General Requirements Considerations on page 1.

Database Requirements

See Databases Supported on page 6.

Operating System Requirements

See the following sections for more information on the operating system requirements for Unity Forms:

- For information on the supported desktop operating systems, see the Unity Client table column in Supported Desktop Operating Systems on page 9.
- For information on the Microsoft .NET Framework requirements, see Microsoft .NET Framework Requirements on page 9.
- For information on the Microsoft Visual C++ requirements, see Server C++ Requirements on page 10.

Server and Core Services Hardware Requirements

See Unity Client Platform Hardware Requirements on page 21.

Web Browser Requirements

Fully supported browsers for forms include the following major browsers. For the best experience with these forms, one of the following browsers is recommended:

- · Microsoft Internet Explorer 11
- Microsoft Edge (EdgeHTML 16 and greater)
- · Google Chrome 80 and greater
- · Mozilla Firefox 68 and greater
- Apple Safari 13.0 and greater

While other browsers and older versions of the above browsers can be used for submitting Shared Forms, full testing is recommended as some features may not be available and functionality may be degraded.

Unity Forms

The following sections outline requirements information specific to Unity Scheduler in OnBase Foundation EP3. For general requirements information that applies to both Unity Scheduler and other modules, see the appropriate sections in General Requirements Considerations on page 1.

Database Requirements

See the following sections for more information on the database requirements for Unity Scheduler:

- For information on supported databases, see Databases Supported on page 6.
- For information on database and file servers, see Database/File Servers on page 8.

Operating System Requirements

See the following sections for more information on the operating system requirements for Unity Scheduler:

- For information on the supported desktop operating systems, see the **Unity Client** table column in Supported Desktop Operating Systems on page 9.
- For information on the Microsoft .NET Framework requirements, see Microsoft .NET Framework Requirements on page 9.
- For information on the Microsoft Visual C++ requirements, see Microsoft Visual C++ Requirements on page 10.

Hardware Requirements

See Unity Client Platform Hardware Requirements on page 21.

The following sections outline requirements information specific to the Virtual Print Driver in OnBase Foundation EP3. For general requirements information that applies to both the Virtual Print Driver and other modules, see the appropriate sections in General Requirements Considerations on page 1.

Database Requirements

See Database Requirements on page 6.

Operating System Requirements

See the following sections for more information on the operating system requirements for Virtual Print Driver:

- For information on the supported desktop operating systems, see the **OnBase Client** table column in Supported Desktop Operating Systems on page 9.
- For information on the Microsoft .NET Framework requirements, see Microsoft .NET Framework Requirements on page 9.
- For information on the Microsoft Visual C++ requirements, see General C++ Requirements on page 10.

64-Bit Support Statement

The Virtual Print Driver can only be installed on 64-bit environments using the 64-bit version of the Virtual Print Driver.

For more information, contact your solution provider.

Hardware Requirements

See Client Retrieval Workstation Hardware Requirements on page 13.

Additional Requirements Considerations

Version Independence

The OnBase Virtual Print Driver is version-independent. This means that the Virtual Print Driver can be upgraded independently from your OnBase solution, and vice-versa. For example, an organization uses OnBase version 17 but wants to make use of features available in the 18 Virtual Print Driver. This organization can upgrade the Virtual Print Driver to version 18 while still using OnBase 17. Similarly, an organization can choose to upgrade OnBase without upgrading the Virtual Print Driver.

Limitations

Before installing and using the Virtual Print Driver, consider the following limitations.

Network Printing

The Virtual Print Driver should not be installed as a network printer. Each user should install Virtual Print Driver directly on a local machine.

If it is necessary to use the Virtual Print Driver as a network printer, contact your first line of support.

Large File Sizes

TIFF images produced can be large, depending on the settings used. Generally, lower DPI settings and use of Black and White mode significantly reduces file sizes. You can also reduce file sizes by using JPEG compression instead of LZW compression.

Speed

Printing large documents can take considerable time, particularly if the print driver is in Color mode or printing at a high resolution. However, the Virtual Print Driver is still considerably faster than printing to paper.

The following sections outline requirements information specific to VP Connect in OnBase Foundation EP3. For general requirements information that applies to both VP Connect and other modules, see the appropriate sections in General Requirements Considerations on page 1.

Required Modules

The following OnBase modules are required for IAConnect:

- · Application Server
- Client
- · Report Services
- Single Sign-On for Microsoft Active Directory Service
- · Unity Client
- · Web Client
- · Web Server
- Workflow
- Workflow Approval Management

Costpoint Versions Supported

- · Costpoint 6
- · Costpoint 7

Tested in the following minor versions:

- 7.0
- 7.0.1
- 7.1
- 7.1.1

Caution: Other minor versions of Costpoint have not been tested with IAConnect. Performing acceptance testing is recommended before deploying in a production environment.

WEB APPLICATION MANAGEMENT CONSOLE

Overview

Web Application Management Console can run in Windows environments that support the OnBase Web Server and Application Server. Refer to the Web Server requirements for information about supported operating systems and software requirements.

The following sections outline requirements information specific to Web Application Management Console in OnBase Foundation EP3. For general requirements information that applies to both Web Application Management Console and other modules, see the appropriate sections in General Requirements Considerations on page 1.

Database Requirements

See Database Requirements on page 6.

Microsoft .NET Framework Requirements

See Microsoft .NET Framework Requirements on page 9.

Miscellaneous Requirements

See the following sections for general statements on these miscellaneous requirements for Web Application Management Console:

- Third-Party Software Compatibility on page 23
- About Virtual Environments on page 23
- 64-Bit Support Statement on page 24

WEB PARTS FOR MICROSOFT SHAREPOINT

Overview

The following sections outline requirements information specific to Web Parts for Microsoft SharePoint in OnBase Foundation EP3. For general requirements information that applies to both Web Parts for Microsoft SharePoint and other modules, see the appropriate sections in General Requirements Considerations on page 1.

Database Requirements

See the following sections for more information on the database requirements for Web Parts for Microsoft SharePoint:

- For information on supported databases, see Databases Supported on page 6.
- For information on database and file servers, see Database/File Servers on page 8.

Operating System Requirements

See the following sections for more information on the operating system requirements for Web Parts for Microsoft SharePoint:

- For information on the supported desktop operating systems, see the Web/
 Application Server table column and the Web Client table column in Supported Desktop Operating Systems on page 9.
- For information on the Microsoft .NET Framework requirements, see Microsoft .NET Framework Requirements on page 9.

Note: The required version of .NET must be installed on the SharePoint server.

 For information on the Microsoft Visual C++ requirements for the Web Server, see Server C++ Requirements on page 10.

Web Browser Requirements

See the following sections for more information on the web browser requirements for Web Parts for Microsoft SharePoint:

- For information on Web Client browser requirements, see Web Client Browser Requirements on page 12.
- For information on Web Server browser requirements, see Server Browser Requirements on page 13.

Hardware Requirements

See the following sections for more information on the hardware requirements for Web Parts for Microsoft SharePoint:

- For information on 64-bit server hardware requirements, see 64-Bit Server Hardware Requirements on page 17.
- For information on Web Client hardware requirements, see Web Client Hardware Requirements on page 20.

Third-Party Requirements

Web Parts for Microsoft SharePoint is supported with the following SharePoint products:

- · Microsoft SharePoint Foundation 2013
- · Microsoft SharePoint Server 2013
- · Microsoft SharePoint Online 2013
- · Microsoft SharePoint Server 2016

The following sections outline requirements information specific to the Web Server in OnBase Foundation EP3. For general requirements information that applies to both the Web Server and other modules, see the appropriate sections in General Requirements Considerations on page 1.

Database Requirements

See Database Requirements on page 6.

Operating System Requirements

See the following sections for more information on the operating system requirements for the Web Server and Web Client:

For information on the supported Web Server operating systems, see the Web/
 Application Server table column in Supported Desktop Operating Systems on page 9.

Note: If the OnBase Web Server is installed on a Windows Server 2012/IIS 8 server and system message functionality is needed, it is recommended that the WebSocket Protocol Windows Server feature is enabled for IIS for optimal performance. See Microsoft documentation for more information on Windows Server features and roles.

- For information on the supported Web Client operating systems, see the **Web Client** table column in Supported Desktop Operating Systems on page 9.
- For information on the Microsoft .NET Framework requirements, see Microsoft .NET Framework Requirements on page 9.
- For information on the Microsoft Visual C++ requirements, see Server C++ Requirements on page 10.

Web Browser Requirements

See the following sections for more information on the web browser requirements for the Web Server and Web Client:

- For web browser requirements for the Web Server, see Server Browser Requirements on page 13.
- For web browser requirements for the Web Client, see Web Client Browser Requirements on page 12.

Cookies and DOM Storage

Cookies and DOM storage are required when using the Web Client. Each supported browser provides the ability to enable these items.

Internet Explorer

To enable DOM Storage in Internet Explorer:

- 1. From the Internet Options dialog box, select the **Advanced** tab.
- 2. Scroll down to the **Security** section.
- 3. Select the **Enable DOM Storage** check box to enable DOM storage.
- 4. Click Apply.

To enable cookies in Internet Explorer:

- 1. From the Internet Options dialog box, select the Privacy tab.
- 2. Click Advanced.
- 3. Ensure that Accept is selected in the First-part Cookies and Third-party Cookies sections.
- 4. Click OK.

Google Chrome

To enable cookies and DOM Storage in Google Chrome:

- 1. From the Customize and Control options, select Settings.
- 2. Scroll to the bottom of the screen, and then select Show Advanced Settings.
- 3. From the Privacy section, select **Content Settings**.
- 4. In the Content Settings dialog box, select the **Allow local data to be set (recommended)** option.
- 5. Click Done.

Firefox

To enable DOM Storage in Firefox:

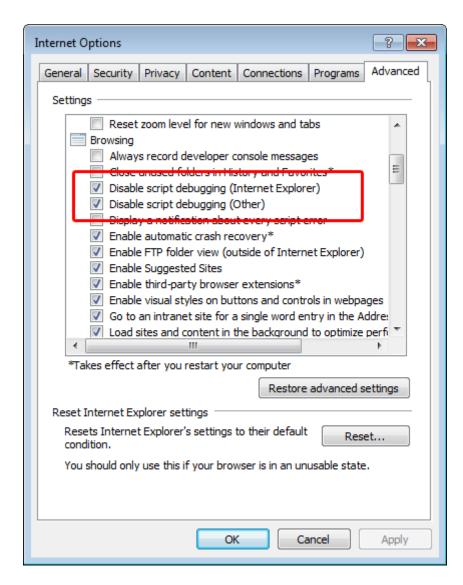
- 1. Type the following in the subject line: about : config.
- 2. Locate the dom.storage.enabled option. The value should be set to True. If it is set to False, right-click the dom.storage.enabled option and select **Toggle**.

To enable cookies in Firefox:

- 1. From the Firefox options menu, select the Options icon.
- 2. Select the privacy option on the left side of the screen.
- 3. From the drop-down list in the History section, select the Use custom settings for history option.
- 4. Ensure that the Accept cookies from sites option is selected.

Internet Explorer Disable Script Debugging

Internet Explorer Settings must have **Disable Script Debugging (Internet Explorer)** and **Disable Script Debugging (Other)** checked (from Internet Explorer, select **Tools** | **Internet Options...** | **Advanced**):

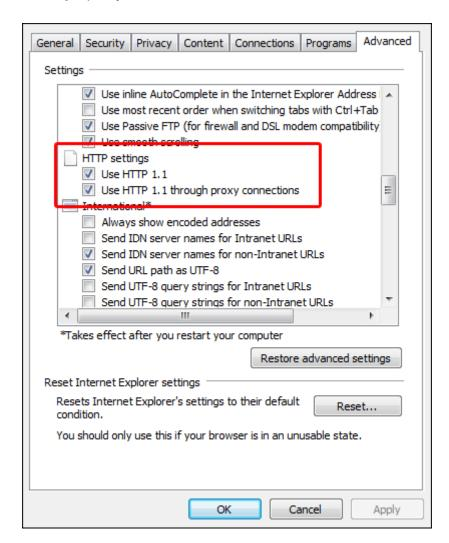


Proxy Server Setup

Ensure the following items are configured when using a Proxy Server:

Server side — If the Web server is using a proxy server, verify that the proxy is setup with HTTP 1.1.

Client side — In Internet Explorer, please ensure that **HTTP 1.1 through proxy connections** is checked when using a proxy.



FormPop and PDFPop Web Browser Requirements

The following web browsers are supported for use with FormPop and PDFPop:

Web Browser	Supported Versions	
Internet Explorer	Internet Explorer 11	
Edge	EdgeHTML 14 and higher	
Firefox	Firefox 28 and higher (including non-ESR versions)	

Web Browser	Supported Versions	
Safari	Safari 9.1 and higher for OS X and macOS Safari for iOS	
Google Chrome	Chrome 29 and higher	

Hardware Requirements

See the following sections for more information on the web browser requirements for the Web Server and Web Client:

- For hardware requirements for the Web Server, see 64-Bit Server Hardware Requirements on page 17.
- For hardware requirements for the Web Client, see Web Client Browser Requirements on page 12.

Miscellaneous Requirements

See the following sections for general statements on these miscellaneous requirements for the Web Server:

- Third-Party Software Compatibility on page 23
- About Virtual Environments on page 23
- 64-Bit Support Statement on page 24
- Windows User Account Control Statement on page 24

Hyland Software - Microsoft Windows Updates

The developers of OnBase are dedicated to ensuring the regular cumulative updates released by Microsoft[®] are compatible with OnBase. The R&D Department of Hyland Software regularly evaluates the cumulative fixes released and labeled as Critical or Important by Microsoft. The details of the update provided by Microsoft are reviewed for interaction with OnBase, and the update is installed when appropriate for testing its compatibility with OnBase. If you have questions regarding a specific Microsoft cumulative update and its compatibility with OnBase, please contact your support provider.

Windows 10 Updates

For Windows 10 updates, Microsoft has introduced a new release cadence called the Semi Annual Channel (SAC). The SAC reduces the security patch and support cycle for versions of Windows 10 to 30 months. Hyland Software does not expect to encounter incompatibilities with Windows 10 updates, and it does not plan to change its process for the continued release and support of new versions of OnBase because of the new Microsoft SAC cadence. In the unlikely event that a future Windows 10 update introduces an incompatibility that prevents OnBase from operating as designed, Hyland will make commercially reasonable attempts to address the incompatibility in the latest release and the prior release. If an issue is determined to be related to an incompatible version of Windows 10, you may be required to upgrade to the current OnBase release to resolve the issue and maintain compatibility with Windows 10.

Notes on Dedicated Server Hardware

Hyland Software specifies that OnBase Web and Applications Servers be installed on server machines that are dedicated to that sole purpose. We do not support Application Server installations that place other applications, servers, or services on the same physical device.

Web and Application Servers must be dedicated purpose servers; they must not be used as a domain controller, DNS server, non-OnBase Web server, email server, print/database/file server, index server, proxy server, network backup server, jukebox manager, network performance monitor, OnBase Client processing workstation, or Workflow/API OnBase Client broker. Network and disk I/O hardware should be optimized for performance and redundancy. Two network ports can reduce server bottlenecks by using a segmented network for external and internal requests, where external requests are sent to the Web clients and internal requests are sent to the file and database servers. A Gigabit Ethernet connection to the file server and minimal latency connection to the database server are recommended.

The OnBase Application Server, combined with the OnBase Web Server, delivers both static and dynamic content utilizing Microsoft Internet Information Services and Microsoft ASP.NET technology. When both the OnBase Web Server and the OnBase Application Server reside on the same Microsoft Windows Server, high utilization may be seen during peak times. Retrieving search results lists in XML, rendering document images, executing text searches, and various retrieval-related queries place great demand on the Windows Server's hardware, especially the CPU(s) and I/O systems. The server is further loaded down when Microsoft IIS itself is required to perform HTTPS connection services on all content being served to attached browsers through HTTPS connections.

Workflow timers and OnBase processing, both manual and scheduled, should be run on separate servers or workstations. Due to the nature of IIS and how the Web Server utilizes memory, running these processes on the same machine can consume memory, bandwidth, and CPU resources at critical times when users or customers may be accessing the server. The risk of restarting IIS or rebooting the machine must also be kept to a minimum because either of these actions will cause connected users to lose their sessions and possibly lead to data loss.

Web Server

With all these processing-intensive demands, it is imperative that dedicated server hardware be deployed for each OnBase installation. This will maximize performance, reliability, and maintainability.

Overview

The following sections outline requirements information specific to Web Services Publishing in OnBase Foundation EP3. For general requirements information that applies to both Web Services Publishing and other modules, see the appropriate sections in General Requirements Considerations on page 1.

Microsoft .NET Framework Requirements

For information on the Microsoft .NET Framework requirements, see Microsoft .NET Framework Requirements on page 9.

Microsoft Visual C++ Requirements

For information on the Microsoft Visual C++ requirements, see Microsoft Visual C++ Requirements on page 10.

Miscellaneous Requirements

See the following sections for general statements on these miscellaneous requirements for Web Services Publishing:

- Third-Party Software Compatibility on page 23
- · About Virtual Environments on page 23
- 64-Bit Support Statement on page 24

Overview

The following sections outline requirements information specific to Workflow in OnBase Foundation EP3. For general requirements information that applies to both Workflow and other modules, see the appropriate sections in General Requirements Considerations on page 1.

Database Requirements

See the following sections for more information on the database requirements for Workflow:

- For information on the supported databases, see Databases Supported on page 6.
- For information about connection strings, see ADO.NET Connection Strings on page
 6.
- For information about file server and database servers, see Database/File Servers on page 8.

Operating System Requirements

See the following sections for more information on the operating system requirements for Workflow:

- For information on general operating system requirements, see General Requirements on page 9.
- For information on Microsoft .NET Framework requirements, see Microsoft .NET Framework Requirements on page 9.
- For information on Microsoft Visual C++ requirements, see Microsoft Visual C++ Requirements on page 10.

Web Browser Requirements

See the following sections for more information on the web browser requirements for Workflow:

- For information on Web Client browser requirements, see Web Client Browser Requirements on page 12.
- For information on server browser requirements, see Server Browser Requirements on page 13.

Hardware Requirements

See the following sections for more information on the hardware requirements for Workflow:

- For information on client hardware requirements, see OnBase Client Hardware Requirements on page 13.
- For information on server hardware requirements, see Server and Core Services Hardware Requirements on page 16.
- For information on 32-bit systems, see 32-Bit Server Hardware Requirements on page 16.
- For information on 64-bit systems, see 64-Bit Server Hardware Requirements on page 17.

Module-Specific Requirements

If you will be using Workflow with the Web Client, refer to the Web Server section of **the Installation Requirements** manual.

If you will be using Workflow with the Unity Client, refer to the Unity Client section of **the Installation Requirements** manual.

Refer to the respective sections in the **Installation Requirements** manual if you will be using Workflow with any of the following modules:

- · Integration for Microsoft Outlook 2016
- · Integration for Microsoft Outlook 2019
- · Office Business Application for 2016
- Office Business Application for 2019

WORKFLOW APPROVAL MANAGEMENT

Overview

The following sections outline requirements information specific to Workflow Approval Management in OnBase Foundation EP3. For general requirements information that applies to both Workflow Approval Management and other modules, see the appropriate sections in General Requirements Considerations on page 1.

Database Requirements

See the following sections for more information on the database requirements for Workflow Approval Management:

- For information on the supported databases, see Databases Supported on page 6.
- For information about connection strings, see ADO.NET Connection Strings on page
 6.
- For information about file server and database servers, see Database/File Servers on page 8.

Operating System Requirements

See the following sections for more information on the operating system requirements for Workflow Approval Management:

- For information on general operating system requirements, see General Requirements on page 9.
- For information on Microsoft .NET Framework requirements, see Microsoft .NET Framework Requirements on page 9.
- For information on Microsoft Visual C++ requirements, see Microsoft Visual C++ Requirements on page 10.

Web Browser Requirements

See the following sections for more information on the web browser requirements for Workflow Approval Management:

- For information on Web Client browser requirements, see Web Client Browser Requirements on page 12.
- For information on server browser requirements, see Server Browser Requirements on page 13.

Hardware Requirements

See the following sections for more information on the hardware requirements for Workflow Approval Management:

- For information on client hardware requirements, see OnBase Client Hardware Requirements on page 13.
- For information on server hardware requirements, see Server and Core Services Hardware Requirements on page 16.

Prerequisites

This module requires the Workflow module. Refer to the **Installation Requirements** manual for the Workflow installation requirements.

WORKVIEW | CASE MANAGER

Overview

The following sections outline requirements information specific to WorkView | Case Manager in OnBase Foundation EP3. For general requirements information that applies to both WorkView | Case Manager and other modules, see the appropriate sections in General Requirements Considerations on page 1.

Database Requirements

Databases Supported

The following sections list the databases supported by this module in OnBase Foundation EP3.

Microsoft SQL Server

The following versions of Microsoft SQL Server™ are supported:

- Microsoft SQL Server 2012 (all service packs)
- Microsoft SQL Server 2014 (all service packs)
- Microsoft SQL Server 2016 (all service packs)
- Microsoft SQL Server 2017
- · Microsoft SQL Server 2019

When using Microsoft SQL Server databases, also note the following:

- Azure SQL Database is also supported.
- Beginning in OnBase Foundation EP1, Microsoft SQL Server 2008 and Microsoft SQL Server 2008 R2 are no longer supported.
- If you are using an ODBC data source to connect to the database, you must ensure
 that your SQL Server database client software version matches or exceeds the
 database server version. For example, if your database server is SQL Server 2016,
 verify that the database client is SQL Server 2016 (or later). Running a previous client
 version, such as SQL Server 2014, will result in system instability and memory issues.
 For instructions on determining your server and client versions, see Database Client /
 Server Version Compatibility.

Oracle

The following versions of Oracle® are supported:

- Oracle 11g (all releases)
- Oracle 12c (all releases)
- Oracle 18c

When using Oracle databases, also note the following:

- It is strongly recommended that you have a certified Oracle Database Administrator on staff.
- If you are using ODBC drivers with your Oracle database, it is recommended that you select **Bind Timestamp to Date**.

Database/File Servers

Server requirements are site-specific. Database/file servers should be dedicated purpose servers; that is, these servers should not be used as a domain controller, email server, print server, or proxy server. Network and disk I/O hardware should be optimized for performance and redundancy. Multiple network interface cards on servers are often required to minimize network bottlenecks.

jQuery

You should not override the version of jQuery that is packaged with OnBase. Overriding this can cause issues in the system. The following is a list of recent OnBase versions and the jQuery version packaged with OnBase.

OnBase Version	jQuery Version	jQuery UI
15	2.0.3	1.10.3
16	2.2.0	1.11.4
17	3.1.0	1.12.1

Load Balancing

This module supports load balancing across multiple Web Servers and Application Servers. Load balancers must support either IP-based or cookie-based load balancing (also referred to as layer-3, layer-4, and layer-7 load balancing). Load balancers also must be configured to use persistent session (or sticky session) load balancing. For information about configuring your load balancer, refer to its documentation. For information about configuring OnBase modules for load balancing, refer to the Web Server module reference guide.

Exceptions

In the Unity Client, when the viewer is set to "web", does not support load balancing across multiple Web Servers or multiple Application Servers.

Operating System Requirements

See the following sections for more information on the operating system requirements for the WorkView | Case Manager:

- For information on the supported desktop operating systems, see the appropriate table column for the interface you are using (for example, Web Client or Unity Client) in Supported Desktop Operating Systems on page 9.
- For information on the Microsoft .NET Framework requirements, see Microsoft .NET Framework Requirements on page 9.
- For information on the Microsoft Visual C++ requirements, see Server C++ Requirements on page 10.

Additional Hyland Timer Service Requirements

The Timer Service workstation requires the Microsoft® .NET Framework 4.5.1 to be installed.

In addition to the Microsoft Visual Studio C++ Redistributable versions required in the general requirements, the Hyland Timer Service has these additional requirements:

- Microsoft Visual C++ 2012 Redistributable (x64)
- Microsoft Visual C++ 2013 Redistributable (x86)
- Microsoft Visual C++ 2019 Redistributable (x64)

Web Browser Requirements

See the following sections for more information on the Web browser requirements for WorkView | Case Manager:

- If you are using WorkView | Case Manager with the Web Client, see Web Client Browser Requirements on page 12.
- If you are using WorkView | Case Manager with the Unity Client, see Unity Client Browser Requirements on page 13.

Additional Requirements and Limitations

When using WorkView | Case Manager in a Web browser, also consider the following:

- The WorkView Designer requires Internet Explorer 11.
- In all supported browsers, formatted text labels may become truncated when the length of label exceeds the length of the control.
- The following feature is not supported in Firefox: Cut, copy, and paste functions when used in long text fields.

Server and Core Services Hardware Requirements

See the following sections for more information on the hardware requirements for WorkView | Case Manager:

- If you are using WorkView | Case Manager with the Web Client, see Web Client Hardware Requirements on page 20.
- If you are using WorkView | Case Manager with the Unity Client, see Unity Client Platform Hardware Requirements on page 21.
- OnBase Studio is required to configure WorkView | Case Manager. See 64-Bit Studio Hardware Requirements on page 21.
- WorkView | Case Manager requires access to a licensed OnBase Web Server. See 64-Bit Server Hardware Requirements on page 17. For additional Web Server requirements, see the Web Server Technical and Administrative documentation.

WORKVIEW INTEGRATION FOR MICROSOFT OUTLOOK

Overview

The following sections outline requirements information specific to WorkView Integration for Microsoft Outlook Foundation EP3. For general requirements information that applies to both WorkView | Case Manager and other modules, see the appropriate sections in General Requirements Considerations on page 1.

The WorkView Integration for Microsoft Outlook module requires a properly configured OnBase Application Server. In addition, properly configured WorkView applications must be configured. The OnBase Outlook Integration must also be properly installed and configured.

Load Balancing

Exceptions

In the Unity Client, when the viewer is set to "web", does not support load balancing across multiple Web Servers or multiple Application Servers.

XML INDEX DOCUMENT IMPORT PROCESSOR

Overview

The following sections outline requirements information specific to XML Index Document Import Processor in OnBase Foundation EP3. For general requirements information that applies to both XML Index Document Import Processor and other modules, see the appropriate sections in General Requirements Considerations on page 1.

Database Requirements

See Database Requirements on page 6.

Operating System Requirements

See the following sections for more information on the operating system requirements for XML Index Document Import Processor:

- For information on the supported desktop operating systems, see the appropriate table column for the interface you are using (for example, OnBase Client, Web Client, or Unity Client) in Supported Desktop Operating Systems on page 9.
- For information on the Microsoft .NET Framework requirements, see Microsoft .NET Framework Requirements on page 9.
- For information on the Microsoft Visual C++ requirements, see Microsoft Visual C++ Requirements on page 10.

Hardware Requirements

If you are setting up a processing workstation, see Processing Workstation Minimum Hardware Requirements on page 14.

XML TAG IMPORT PROCESSOR

Overview

The following sections outline requirements information specific to XML Tag Import Processor in OnBase Foundation EP3. For general requirements information that applies to both XML Tag Import Processor and other modules, see the appropriate sections in General Requirements Considerations on page 1.

Database Requirements

See Database Requirements on page 6.

Operating System Requirements

See the following sections for more information on the operating system requirements for XML Tag Import Processor:

- For information on the supported desktop operating systems, see the appropriate table column for the interface you are using (for example, OnBase Client, Web Client, or Unity Client) in Supported Desktop Operating Systems on page 9.
- For information on the Microsoft .NET Framework requirements, see Microsoft .NET Framework Requirements on page 9.
- For information on the Microsoft Visual C++ requirements, see Microsoft Visual C++ Requirements on page 10.

Hardware Requirements

If you are setting up a dedicated processing workstation, see Processing Workstation Minimum Hardware Requirements on page 14.